

# Full wwPDB X-ray Structure Validation Report (i)

#### Nov 21, 2023 – 04:25 PM JST

PDB ID : 7VVC

Title: Crystal structure of inactive mutant of leaf-branch compost cutinase variant

Authors: Niu, D.; Zeng, W.; Huang, J.W.; Chen, C.C.; Liu, W.D.; Guo, R.T.

Deposited on : 2021-11-05

Resolution : 1.82 Å(reported)

This is a Full wwPDB X-ray Structure Validation Report for a publicly released PDB entry.

We welcome your comments at validation@mail.wwpdb.org
A user guide is available at
https://www.wwpdb.org/validation/2017/XrayValidationReportHelp
with specific help available everywhere you see the (i) symbol.

The types of validation reports are described at http://www.wwpdb.org/validation/2017/FAQs#types.

The following versions of software and data (see references (1)) were used in the production of this report:

MolProbity : 4.02b-467

Mogul: 1.8.5 (274361), CSD as541be (2020)

Xtriage (Phenix) : 1.13 EDS : 2.36

Percentile statistics : 20191225.v01 (using entries in the PDB archive December 25th 2019)

Refmac : 5.8.0158

CCP4 : 7.0.044 (Gargrove)

Ideal geometry (proteins) : Engh & Huber (2001) Ideal geometry (DNA, RNA) : Parkinson et al. (1996)

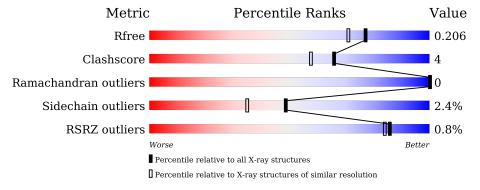
Validation Pipeline (wwPDB-VP) : 2.36

## 1 Overall quality at a glance (i)

The following experimental techniques were used to determine the structure: X-RAY DIFFRACTION

The reported resolution of this entry is 1.82 Å.

Percentile scores (ranging between 0-100) for global validation metrics of the entry are shown in the following graphic. The table shows the number of entries on which the scores are based.



Metric	Whole archive $(\# \mathrm{Entries})$	$\begin{array}{c} {\rm Similar\ resolution} \\ (\#{\rm Entries},{\rm resolution\ range}(\mathring{\rm A})) \end{array}$
$R_{free}$	130704	7484 (1.84-1.80)
Clashscore	141614	8401 (1.84-1.80)
Ramachandran outliers	138981	8290 (1.84-1.80)
Sidechain outliers	138945	8290 (1.84-1.80)
RSRZ outliers	127900	7371 (1.84-1.80)

The table below summarises the geometric issues observed across the polymeric chains and their fit to the electron density. The red, orange, yellow and green segments of the lower bar indicate the fraction of residues that contain outliers for >=3, 2, 1 and 0 types of geometric quality criteria respectively. A grey segment represents the fraction of residues that are not modelled. The numeric value for each fraction is indicated below the corresponding segment, with a dot representing fractions <=5% The upper red bar (where present) indicates the fraction of residues that have poor fit to the electron density. The numeric value is given above the bar.

Mol	Chain	Length	Quality of chain				
1	A	270	88%	7%	<del>.</del>		
1	В	270	86%	10%	• • •		



# 2 Entry composition (i)

There are 6 unique types of molecules in this entry. The entry contains 4730 atoms, of which 0 are hydrogens and 0 are deuteriums.

In the tables below, the ZeroOcc column contains the number of atoms modelled with zero occupancy, the AltConf column contains the number of residues with at least one atom in alternate conformation and the Trace column contains the number of residues modelled with at most 2 atoms.

• Molecule 1 is a protein called Leaf-branch compost cutinase.

$\mathbf{Mol}$	Chain	Residues		Atoms			ZeroOcc	AltConf	Trace	
1	A	258	Total	С	N	О	S	0	6	0
			1991	1245	360	379	7	Ů	Ü	
1	B	263	Total	С	N	O	S	0	2	0
1	Ъ	200	1996	1247	361	380	8	0	3	U

There are 34 discrepancies between the modelled and reference sequences:

A         24         GLY         -         expression tag         UNP G9BY57           A         25         ALA         -         expression tag         UNP G9BY57           A         26         GLY         -         expression tag         UNP G9BY57           A         27         ALA         -         expression tag         UNP G9BY57           A         28         GLY         -         expression tag         UNP G9BY57           A         29         ALA         -         expression tag         UNP G9BY57           A         30         GLY         -         expression tag         UNP G9BY57           A         31         ALA         -         expression tag         UNP G9BY57           A         32         GLY         -         expression tag         UNP G9BY57           A         33         ALA         -         expression tag         UNP G9BY57           A         34         GLY         -         expression tag         UNP G9BY57           A         35         MET         -         expression tag         UNP G9BY57           A         165         ALA         SER         conflict         UNP G9BY57	Chain	Residue	Modelled	Actual	Comment	Reference
A         26         GLY         -         expression tag         UNP G9BY57           A         27         ALA         -         expression tag         UNP G9BY57           A         28         GLY         -         expression tag         UNP G9BY57           A         29         ALA         -         expression tag         UNP G9BY57           A         30         GLY         -         expression tag         UNP G9BY57           A         31         ALA         -         expression tag         UNP G9BY57           A         32         GLY         -         expression tag         UNP G9BY57           A         33         ALA         -         expression tag         UNP G9BY57           A         34         GLY         -         expression tag         UNP G9BY57           A         35         MET         -         expression tag         UNP G9BY57           A         127         GLY         TYR         conflict         UNP G9BY57           A         165         ALA         SER         conflict         UNP G9BY57           A         243         ILE         PHE         conflict         UNP G9BY57	A	24	GLY	-	expression tag	UNP G9BY57
A         27         ALA         -         expression tag         UNP G9BY57           A         28         GLY         -         expression tag         UNP G9BY57           A         29         ALA         -         expression tag         UNP G9BY57           A         30         GLY         -         expression tag         UNP G9BY57           A         31         ALA         -         expression tag         UNP G9BY57           A         32         GLY         -         expression tag         UNP G9BY57           A         33         ALA         -         expression tag         UNP G9BY57           A         34         GLY         -         expression tag         UNP G9BY57           A         35         MET         -         expression tag         UNP G9BY57           A         127         GLY         TYR         conflict         UNP G9BY57           A         165         ALA         SER         conflict         UNP G9BY57           A         238         CYS         ASP         conflict         UNP G9BY57           A         243         ILE         PHE         conflict         UNP G9BY57	A	25	ALA	-	expression tag	UNP G9BY57
A         28         GLY         -         expression tag         UNP G9BY57           A         29         ALA         -         expression tag         UNP G9BY57           A         30         GLY         -         expression tag         UNP G9BY57           A         31         ALA         -         expression tag         UNP G9BY57           A         32         GLY         -         expression tag         UNP G9BY57           A         33         ALA         -         expression tag         UNP G9BY57           A         34         GLY         -         expression tag         UNP G9BY57           A         35         MET         -         expression tag         UNP G9BY57           A         165         ALA         SER         conflict         UNP G9BY57           A         238         CYS         ASP         conflict         UNP G9BY57           A         243         ILE         PHE         conflict         UNP G9BY57           A         283         CYS         SER         conflict         UNP G9BY57           B         24         GLY         -         expression tag         UNP G9BY57	A	26	GLY	-	expression tag	UNP G9BY57
A         29         ALA         -         expression tag         UNP G9BY57           A         30         GLY         -         expression tag         UNP G9BY57           A         31         ALA         -         expression tag         UNP G9BY57           A         32         GLY         -         expression tag         UNP G9BY57           A         33         ALA         -         expression tag         UNP G9BY57           A         34         GLY         -         expression tag         UNP G9BY57           A         35         MET         -         expression tag         UNP G9BY57           A         127         GLY         TYR         conflict         UNP G9BY57           A         165         ALA         SER         conflict         UNP G9BY57           A         238         CYS         ASP         conflict         UNP G9BY57           A         243         ILE         PHE         conflict         UNP G9BY57           B         24         GLY         -         expression tag         UNP G9BY57           B         25         ALA         -         expression tag         UNP G9BY57	A	27	ALA	-	expression tag	UNP G9BY57
A         30         GLY         -         expression tag         UNP G9BY57           A         31         ALA         -         expression tag         UNP G9BY57           A         32         GLY         -         expression tag         UNP G9BY57           A         33         ALA         -         expression tag         UNP G9BY57           A         34         GLY         -         expression tag         UNP G9BY57           A         35         MET         -         expression tag         UNP G9BY57           A         127         GLY         TYR         conflict         UNP G9BY57           A         165         ALA         SER         conflict         UNP G9BY57           A         238         CYS         ASP         conflict         UNP G9BY57           A         243         ILE         PHE         conflict         UNP G9BY57           B         24         GLY         -         expression tag         UNP G9BY57           B         25         ALA         -         expression tag         UNP G9BY57           B         26         GLY         -         expression tag         UNP G9BY57	A	28	GLY	-	expression tag	UNP G9BY57
A         31         ALA         -         expression tag         UNP G9BY57           A         32         GLY         -         expression tag         UNP G9BY57           A         33         ALA         -         expression tag         UNP G9BY57           A         34         GLY         -         expression tag         UNP G9BY57           A         35         MET         -         expression tag         UNP G9BY57           A         127         GLY         TYR         conflict         UNP G9BY57           A         165         ALA         SER         conflict         UNP G9BY57           A         238         CYS         ASP         conflict         UNP G9BY57           A         243         ILE         PHE         conflict         UNP G9BY57           B         24         GLY         -         expression tag         UNP G9BY57           B         25         ALA         -         expression tag         UNP G9BY57           B         26         GLY         -         expression tag         UNP G9BY57           B         26         GLY         -         expression tag         UNP G9BY57	A	29	ALA	-	expression tag	UNP G9BY57
A         32         GLY         -         expression tag         UNP G9BY57           A         33         ALA         -         expression tag         UNP G9BY57           A         34         GLY         -         expression tag         UNP G9BY57           A         35         MET         -         expression tag         UNP G9BY57           A         127         GLY         TYR         conflict         UNP G9BY57           A         165         ALA         SER         conflict         UNP G9BY57           A         238         CYS         ASP         conflict         UNP G9BY57           A         243         ILE         PHE         conflict         UNP G9BY57           B         24         GLY         -         expression tag         UNP G9BY57           B         24         GLY         -         expression tag         UNP G9BY57           B         25         ALA         -         expression tag         UNP G9BY57           B         26         GLY         -         expression tag         UNP G9BY57           B         28         GLY         -         expression tag         UNP G9BY57	A	30	GLY	-	expression tag	UNP G9BY57
A         33         ALA         -         expression tag         UNP G9BY57           A         34         GLY         -         expression tag         UNP G9BY57           A         35         MET         -         expression tag         UNP G9BY57           A         127         GLY         TYR         conflict         UNP G9BY57           A         165         ALA         SER         conflict         UNP G9BY57           A         238         CYS         ASP         conflict         UNP G9BY57           A         243         ILE         PHE         conflict         UNP G9BY57           B         24         GLY         -         expression tag         UNP G9BY57           B         24         GLY         -         expression tag         UNP G9BY57           B         25         ALA         -         expression tag         UNP G9BY57           B         26         GLY         -         expression tag         UNP G9BY57           B         28         GLY         -         expression tag         UNP G9BY57           B         29         ALA         -         expression tag         UNP G9BY57	A	31	ALA	-	expression tag	UNP G9BY57
A         34         GLY         -         expression tag         UNP G9BY57           A         35         MET         -         expression tag         UNP G9BY57           A         127         GLY         TYR         conflict         UNP G9BY57           A         165         ALA         SER         conflict         UNP G9BY57           A         238         CYS         ASP         conflict         UNP G9BY57           A         243         ILE         PHE         conflict         UNP G9BY57           B         24         GLY         -         expression tag         UNP G9BY57           B         25         ALA         -         expression tag         UNP G9BY57           B         26         GLY         -         expression tag         UNP G9BY57           B         27         ALA         -         expression tag         UNP G9BY57           B         28         GLY         -         expression tag         UNP G9BY57           B         29         ALA         -         expression tag         UNP G9BY57           B         30         GLY         -         expression tag         UNP G9BY57 </td <td>A</td> <td>32</td> <td>GLY</td> <td>-</td> <td>expression tag</td> <td>UNP G9BY57</td>	A	32	GLY	-	expression tag	UNP G9BY57
A         35         MET         -         expression tag         UNP G9BY57           A         127         GLY         TYR         conflict         UNP G9BY57           A         165         ALA         SER         conflict         UNP G9BY57           A         238         CYS         ASP         conflict         UNP G9BY57           A         243         ILE         PHE         conflict         UNP G9BY57           A         283         CYS         SER         conflict         UNP G9BY57           B         24         GLY         -         expression tag         UNP G9BY57           B         25         ALA         -         expression tag         UNP G9BY57           B         26         GLY         -         expression tag         UNP G9BY57           B         27         ALA         -         expression tag         UNP G9BY57           B         28         GLY         -         expression tag         UNP G9BY57           B         29         ALA         -         expression tag         UNP G9BY57           B         30         GLY         -         expression tag         UNP G9BY57 <td>A</td> <td>33</td> <td>ALA</td> <td>-</td> <td>expression tag</td> <td>UNP G9BY57</td>	A	33	ALA	-	expression tag	UNP G9BY57
A         127         GLY         TYR         conflict         UNP G9BY57           A         165         ALA         SER         conflict         UNP G9BY57           A         238         CYS         ASP         conflict         UNP G9BY57           A         243         ILE         PHE         conflict         UNP G9BY57           A         283         CYS         SER         conflict         UNP G9BY57           B         24         GLY         -         expression tag         UNP G9BY57           B         25         ALA         -         expression tag         UNP G9BY57           B         26         GLY         -         expression tag         UNP G9BY57           B         27         ALA         -         expression tag         UNP G9BY57           B         28         GLY         -         expression tag         UNP G9BY57           B         29         ALA         -         expression tag         UNP G9BY57           B         30         GLY         -         expression tag         UNP G9BY57	A	34	GLY	-	expression tag	UNP G9BY57
A         165         ALA         SER         conflict         UNP G9BY57           A         238         CYS         ASP         conflict         UNP G9BY57           A         243         ILE         PHE         conflict         UNP G9BY57           A         283         CYS         SER         conflict         UNP G9BY57           B         24         GLY         -         expression tag         UNP G9BY57           B         25         ALA         -         expression tag         UNP G9BY57           B         26         GLY         -         expression tag         UNP G9BY57           B         27         ALA         -         expression tag         UNP G9BY57           B         28         GLY         -         expression tag         UNP G9BY57           B         29         ALA         -         expression tag         UNP G9BY57           B         30         GLY         -         expression tag         UNP G9BY57	A	35	MET	_	expression tag	UNP G9BY57
A         238         CYS         ASP         conflict         UNP G9BY57           A         243         ILE         PHE         conflict         UNP G9BY57           A         283         CYS         SER         conflict         UNP G9BY57           B         24         GLY         -         expression tag         UNP G9BY57           B         25         ALA         -         expression tag         UNP G9BY57           B         26         GLY         -         expression tag         UNP G9BY57           B         27         ALA         -         expression tag         UNP G9BY57           B         28         GLY         -         expression tag         UNP G9BY57           B         29         ALA         -         expression tag         UNP G9BY57           B         30         GLY         -         expression tag         UNP G9BY57	A	127	GLY	TYR	conflict	UNP G9BY57
A         243         ILE         PHE         conflict         UNP G9BY57           A         283         CYS         SER         conflict         UNP G9BY57           B         24         GLY         -         expression tag         UNP G9BY57           B         25         ALA         -         expression tag         UNP G9BY57           B         26         GLY         -         expression tag         UNP G9BY57           B         27         ALA         -         expression tag         UNP G9BY57           B         28         GLY         -         expression tag         UNP G9BY57           B         29         ALA         -         expression tag         UNP G9BY57           B         30         GLY         -         expression tag         UNP G9BY57	A	165	ALA	SER	conflict	UNP G9BY57
A         283         CYS         SER         conflict         UNP G9BY57           B         24         GLY         -         expression tag         UNP G9BY57           B         25         ALA         -         expression tag         UNP G9BY57           B         26         GLY         -         expression tag         UNP G9BY57           B         27         ALA         -         expression tag         UNP G9BY57           B         28         GLY         -         expression tag         UNP G9BY57           B         29         ALA         -         expression tag         UNP G9BY57           B         30         GLY         -         expression tag         UNP G9BY57	A	238	CYS	ASP	conflict	UNP G9BY57
B         24         GLY         -         expression tag         UNP G9BY57           B         25         ALA         -         expression tag         UNP G9BY57           B         26         GLY         -         expression tag         UNP G9BY57           B         27         ALA         -         expression tag         UNP G9BY57           B         28         GLY         -         expression tag         UNP G9BY57           B         29         ALA         -         expression tag         UNP G9BY57           B         30         GLY         -         expression tag         UNP G9BY57	A	243	ILE	PHE	conflict	UNP G9BY57
B         25         ALA         -         expression tag         UNP G9BY57           B         26         GLY         -         expression tag         UNP G9BY57           B         27         ALA         -         expression tag         UNP G9BY57           B         28         GLY         -         expression tag         UNP G9BY57           B         29         ALA         -         expression tag         UNP G9BY57           B         30         GLY         -         expression tag         UNP G9BY57	A	283	CYS	SER	conflict	UNP G9BY57
B         26         GLY         -         expression tag         UNP G9BY57           B         27         ALA         -         expression tag         UNP G9BY57           B         28         GLY         -         expression tag         UNP G9BY57           B         29         ALA         -         expression tag         UNP G9BY57           B         30         GLY         -         expression tag         UNP G9BY57	В	24	GLY	-	expression tag	UNP G9BY57
B         27         ALA         -         expression tag         UNP G9BY57           B         28         GLY         -         expression tag         UNP G9BY57           B         29         ALA         -         expression tag         UNP G9BY57           B         30         GLY         -         expression tag         UNP G9BY57	В	25	ALA	-	expression tag	UNP G9BY57
B         28         GLY         -         expression tag         UNP G9BY57           B         29         ALA         -         expression tag         UNP G9BY57           B         30         GLY         -         expression tag         UNP G9BY57	В	26	GLY	-	expression tag	UNP G9BY57
B 29 ALA - expression tag UNP G9BY57 B 30 GLY - expression tag UNP G9BY57	В	27	ALA	-	expression tag	UNP G9BY57
B 30 GLY - expression tag UNP G9BY57	В	28	GLY	-	expression tag	UNP G9BY57
1 0	В	29	ALA	-	expression tag	UNP G9BY57
B 31 ALA - expression tag UNP G9BY57	В	30	GLY	-	expression tag	UNP G9BY57
	В	31	ALA	-	expression tag	UNP G9BY57

Continued on next page...



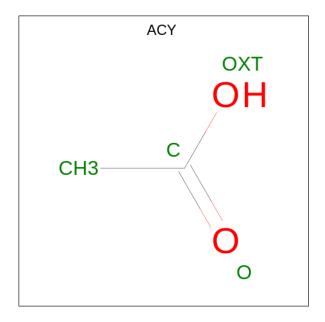
 $Continued\ from\ previous\ page...$ 

Chain	Residue	Modelled	Actual	Comment	Reference
В	32	GLY	-	expression tag	UNP G9BY57
В	33	ALA	-	expression tag	UNP G9BY57
В	34	GLY	-	expression tag	UNP G9BY57
В	35	MET	-	expression tag	UNP G9BY57
В	127	GLY	TYR	conflict	UNP G9BY57
В	165	ALA	SER	conflict	UNP G9BY57
В	238	CYS	ASP	conflict	UNP G9BY57
В	243	ILE	PHE	conflict	UNP G9BY57
В	283	CYS	SER	conflict	UNP G9BY57

• Molecule 2 is CALCIUM ION (three-letter code: CA) (formula: Ca).

Mol	Chain	Residues	Atoms	ZeroOcc	AltConf
2	A	1	Total Ca 1 1	0	0
2	В	1	Total Ca 1 1	0	0

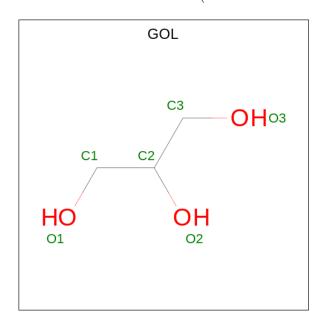
 $\bullet$  Molecule 3 is ACETIC ACID (three-letter code: ACY) (formula:  $\mathrm{C_2H_4O_2}).$ 



Mol	Chain	Residues	Atoms	ZeroOcc	AltConf
3	A	1	Total C O 4 2 2	0	0
3	В	1	Total C O 4 2 2	0	0

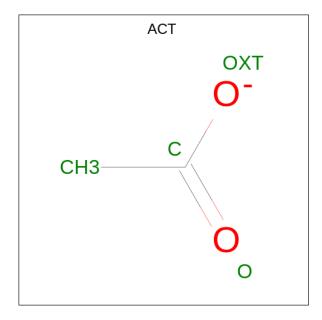


 $\bullet$  Molecule 4 is GLYCEROL (three-letter code: GOL) (formula:  $\mathrm{C_3H_8O_3}).$ 



N	/Iol	Chain	Residues	Atoms	ZeroOcc	AltConf
	4	A	1	Total C O 6 3 3	0	0
	4	В	1	Total C O 6 3 3	0	0

 $\bullet$  Molecule 5 is ACETATE ION (three-letter code: ACT) (formula:  $\mathrm{C_2H_3O_2}).$ 



Mol	Chain	Residues	Atom	S	ZeroOcc	AltConf
5	В	1	Total C 4 2	O 2	0	0



#### • Molecule 6 is water.

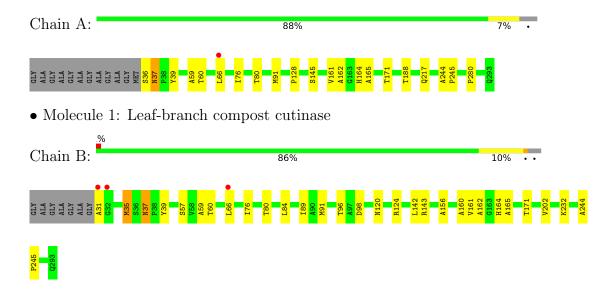
Mol	Chain	Residues	Atoms	ZeroOcc	AltConf
6	A	374	Total O 374 374	0	0
6	В	343	Total O 343 343	0	0



# 3 Residue-property plots (i)

These plots are drawn for all protein, RNA, DNA and oligosaccharide chains in the entry. The first graphic for a chain summarises the proportions of the various outlier classes displayed in the second graphic. The second graphic shows the sequence view annotated by issues in geometry and electron density. Residues are color-coded according to the number of geometric quality criteria for which they contain at least one outlier: green = 0, yellow = 1, orange = 2 and red = 3 or more. A red dot above a residue indicates a poor fit to the electron density (RSRZ > 2). Stretches of 2 or more consecutive residues without any outlier are shown as a green connector. Residues present in the sample, but not in the model, are shown in grey.

• Molecule 1: Leaf-branch compost cutinase





# 4 Data and refinement statistics (i)

Property	Value	Source
Space group	P 21 21 21	Depositor
Cell constants	41.43Å 84.70Å 147.39Å	Donogitor
a, b, c, $\alpha$ , $\beta$ , $\gamma$	90.00° 90.00° 90.00°	Depositor
Resolution (Å)	25.00 - 1.82	Depositor
rtesolution (A)	24.56 - 1.82	EDS
% Data completeness	99.2 (25.00-1.82)	Depositor
(in resolution range)	99.2 (24.56-1.82)	EDS
$R_{merge}$	0.08	Depositor
$R_{sym}$	(Not available)	Depositor
$< I/\sigma(I) > 1$	2.69 (at 1.81Å)	Xtriage
Refinement program	REFMAC 5.8.0258	Depositor
P. P.	0.151 , 0.198	Depositor
$R, R_{free}$	0.164 , 0.206	DCC
$R_{free}$ test set	2390 reflections (5.07%)	wwPDB-VP
Wilson B-factor (Å <sup>2</sup> )	13.9	Xtriage
Anisotropy	0.055	Xtriage
Bulk solvent $k_{sol}(e/Å^3)$ , $B_{sol}(Å^2)$	0.35, 46.6	EDS
L-test for twinning <sup>2</sup>	$ < L >=0.51, < L^2>=0.35$	Xtriage
Estimated twinning fraction	No twinning to report.	Xtriage
$F_o, F_c$ correlation	0.96	EDS
Total number of atoms	4730	wwPDB-VP
Average B, all atoms (Å <sup>2</sup> )	16.0	wwPDB-VP

Xtriage's analysis on translational NCS is as follows: The largest off-origin peak in the Patterson function is 5.18% of the height of the origin peak. No significant pseudotranslation is detected.

<sup>&</sup>lt;sup>2</sup>Theoretical values of <|L|>,  $<L^2>$  for acentric reflections are 0.5, 0.333 respectively for untwinned datasets, and 0.375, 0.2 for perfectly twinned datasets.



<sup>&</sup>lt;sup>1</sup>Intensities estimated from amplitudes.

## 5 Model quality (i)

## 5.1 Standard geometry (i)

Bond lengths and bond angles in the following residue types are not validated in this section: ACT, CA, GOL, ACY

The Z score for a bond length (or angle) is the number of standard deviations the observed value is removed from the expected value. A bond length (or angle) with |Z| > 5 is considered an outlier worth inspection. RMSZ is the root-mean-square of all Z scores of the bond lengths (or angles).

Mol	Chain	Bond	lengths	Bond angles	
MIOI	Chain	RMSZ	# Z  > 5	RMSZ	# Z  > 5
1	A	0.74	0/2041	0.86	0/2791
1	В	0.75	0/2046	0.88	0/2798
All	All	0.75	0/4087	0.87	0/5589

There are no bond length outliers.

There are no bond angle outliers.

There are no chirality outliers.

There are no planarity outliers.

## 5.2 Too-close contacts (i)

In the following table, the Non-H and H(model) columns list the number of non-hydrogen atoms and hydrogen atoms in the chain respectively. The H(added) column lists the number of hydrogen atoms added and optimized by MolProbity. The Clashes column lists the number of clashes within the asymmetric unit, whereas Symm-Clashes lists symmetry-related clashes.

Mol	Chain	Non-H	H(model)	H(added)	Clashes	Symm-Clashes
1	A	1991	0	1933	11	0
1	В	1996	0	1934	21	0
2	A	1	0	0	0	0
2	В	1	0	0	0	0
3	A	4	0	3	0	0
3	В	4	0	3	1	0
4	A	6	0	8	1	0
4	В	6	0	8	0	0
5	В	4	0	3	0	0
6	A	374	0	0	3	0
6	В	343	0	0	3	0
All	All	4730	0	3892	32	0



The all-atom clash score is defined as the number of clashes found per 1000 atoms (including hydrogen atoms). The all-atom clash score for this structure is 4.

All (32) close contacts within the same asymmetric unit are listed below, sorted by their clash magnitude.

Atom-1	Atom-2	Interatomic	Clash
1:B:31:ALA:HB3	1:B:35:MET:HE1	<u>distance (Å)</u> 1.73	overlap (Å) 0.68
1:B:143:ARG:NH1	6:B:501:HOH:O	2.30	
4:A:403:GOL:H11	1:B:57:SER:OG	1.97	0.64 0.63
	1:B:37:SER:OG 1:B:35:MET:CE	2.30	
1:B:31:ALA:HB3			0.61
1:A:36:SER:N	6:A:502:HOH:O	2.36	0.59
1:A:59:ALA:HB2	1:A:80:THR:HG21	1.86	0.58
1:B:124:ARG:HD2	6:B:633:HOH:O	2.08	0.53
1:B:98:ASP:HB2	1:B:120:ASN:OD1	2.08	0.53
1:B:37:ASN:ND2	1:B:39:TYR:H	2.06	0.52
1:A:37:ASN:ND2	1:A:39:TYR:H	2.06	0.52
1:A:37:ASN:HD22	1:A:37:ASN:C	2.12	0.52
1:B:96:THR:HA	1:B:124:ARG:HB3	1.92	0.51
1:B:60:THR:HA	1:B:76:ILE:O	2.12	0.50
1:A:91:MET:HA	1:A:162:ALA:O	2.11	0.49
6:A:609:HOH:O	1:B:84:LEU:HD12	2.13	0.49
1:A:164:HIS:HD2	6:A:649:HOH:O	1.96	0.49
1:A:165:ALA:HA	1:A:188:THR:O	2.15	0.47
1:A:244:ALA:N	1:A:245:PRO:CD	2.78	0.47
1:B:165:ALA:HB1	3:B:402:ACY:C	2.46	0.46
1:B:59:ALA:HB2	1:B:80:THR:CG2	2.46	0.46
1:A:60:THR:HA	1:A:76:ILE:O	2.16	0.46
1:A:37:ASN:ND2	1:A:37:ASN:C	2.70	0.45
1:A:161:VAL:HG23	1:A:171:THR:HG23	1.98	0.45
1:B:164:HIS:HD2	6:B:640:HOH:O	2.00	0.44
1:B:161:VAL:HG23	1:B:171:THR:HG23	2.00	0.44
1:B:91:MET:HB3	1:B:91:MET:HE2	1.73	0.43
1:B:37:ASN:HD22	1:B:37:ASN:C	2.22	0.43
1:B:202:VAL:O	1:B:232:LYS:HA	2.18	0.43
1:B:91:MET:HA	1:B:162:ALA:O	2.19	0.43
1:B:143:ARG:HD2	1:B:156:ALA:HB1	2.00	0.43
1:B:89:ILE:HA	1:B:160:ALA:O	2.21	0.41
1:B:244:ALA:N	1:B:245:PRO:CD	2.84	0.41

There are no symmetry-related clashes.



## 5.3 Torsion angles (i)

#### 5.3.1 Protein backbone (i)

In the following table, the Percentiles column shows the percent Ramachandran outliers of the chain as a percentile score with respect to all X-ray entries followed by that with respect to entries of similar resolution.

The Analysed column shows the number of residues for which the backbone conformation was analysed, and the total number of residues.

Mol	Chain	Analysed	Favoured	Allowed	Outliers	Perce	ntiles
1	A	262/270~(97%)	258 (98%)	4 (2%)	0	100	100
1	В	264/270~(98%)	258 (98%)	6 (2%)	0	100	100
All	All	$526/540 \; (97\%)$	516 (98%)	10 (2%)	0	100	100

There are no Ramachandran outliers to report.

#### 5.3.2 Protein sidechains (i)

In the following table, the Percentiles column shows the percent sidechain outliers of the chain as a percentile score with respect to all X-ray entries followed by that with respect to entries of similar resolution.

The Analysed column shows the number of residues for which the sidechain conformation was analysed, and the total number of residues.

Mol	Chain	Analysed	Rotameric	Outliers	Percer	ntiles
1	A	216/211 (102%)	210 (97%)	6 (3%)	43	29
1	В	214/211 (101%)	210 (98%)	4 (2%)	57	45
All	All	430/422 (102%)	420 (98%)	10 (2%)	49	37

All (10) residues with a non-rotameric sidechain are listed below:

Mol	Chain	Res	Type
1	A	37	ASN
1	A	66	LEU
1	A	128	PRO
1	A	145	SER
1	A	217	GLN
1	A	280	PRO
1	В	35	MET
1	В	37	ASN

Continued on next page...



Continued from previous page...

Mol	Chain	Res	Type
1	В	66	LEU
1	В	142	LEU

Sometimes sidechains can be flipped to improve hydrogen bonding and reduce clashes. All (10) such sidechains are listed below:

Mol	Chain	Res	Type
1	A	37	ASN
1	A	164	HIS
1	A	217	GLN
1	A	248	ASN
1	A	266	ASN
1	В	37	ASN
1	В	164	HIS
1	В	246	ASN
1	В	248	ASN
1	В	266	ASN

#### 5.3.3 RNA (i)

There are no RNA molecules in this entry.

## 5.4 Non-standard residues in protein, DNA, RNA chains i

There are no non-standard protein/DNA/RNA residues in this entry.

## 5.5 Carbohydrates (i)

There are no monosaccharides in this entry.

## 5.6 Ligand geometry (i)

Of 7 ligands modelled in this entry, 2 are monoatomic - leaving 5 for Mogul analysis.

In the following table, the Counts columns list the number of bonds (or angles) for which Mogul statistics could be retrieved, the number of bonds (or angles) that are observed in the model and the number of bonds (or angles) that are defined in the Chemical Component Dictionary. The Link column lists molecule types, if any, to which the group is linked. The Z score for a bond length (or angle) is the number of standard deviations the observed value is removed from the expected value. A bond length (or angle) with |Z| > 2 is considered an outlier worth inspection. RMSZ is the root-mean-square of all Z scores of the bond lengths (or angles).



Mol	Tuno	Chain	Res	s Link	В	Bond lengths			Bond angles		
MIOI	Type	Chain	nes	Lilik	Counts	RMSZ	# Z >2	Counts	RMSZ	# Z  > 2	
3	ACY	A	402	-	3,3,3	1.67	1 (33%)	3,3,3	0.56	0	
5	ACT	В	403	-	3,3,3	1.16	0	3,3,3	0.73	0	
3	ACY	В	402	-	3,3,3	0.79	0	3,3,3	1.01	0	
4	GOL	A	403	-	5,5,5	0.10	0	5,5,5	0.18	0	
4	GOL	В	404	-	5,5,5	0.09	0	5,5,5	0.33	0	

In the following table, the Chirals column lists the number of chiral outliers, the number of chiral centers analysed, the number of these observed in the model and the number defined in the Chemical Component Dictionary. Similar counts are reported in the Torsion and Rings columns. '-' means no outliers of that kind were identified.

Mol	Type	Chain	Res	Link	Chirals	Torsions	Rings
4	GOL	A	403	-	-	2/4/4/4	-
4	GOL	В	404	-	-	0/4/4/4	-

#### All (1) bond length outliers are listed below:

$\mathbf{Mol}$	Chain	$\operatorname{Res}$	Type	Atoms	$\mathbf{Z}$	$\operatorname{Observed}(\text{\AA})$	$\operatorname{Ideal}( ext{\AA})$
3	A	402	ACY	СН3-С	2.00	1.57	1.49

There are no bond angle outliers.

There are no chirality outliers.

All (2) torsion outliers are listed below:

Mol	Chain	Res	Type	Atoms
4	A	403	GOL	C1-C2-C3-O3
4	A	403	GOL	O2-C2-C3-O3

There are no ring outliers.

2 monomers are involved in 2 short contacts:

Mol	Chain	Res	Type	Clashes	Symm-Clashes
3	В	402	ACY	1	0
4	A	403	GOL	1	0

## 5.7 Other polymers (i)

There are no such residues in this entry.



# 5.8 Polymer linkage issues (i)

There are no chain breaks in this entry.



## 6 Fit of model and data (i)

#### 6.1 Protein, DNA and RNA chains (i)

In the following table, the column labelled '#RSRZ>2' contains the number (and percentage) of RSRZ outliers, followed by percent RSRZ outliers for the chain as percentile scores relative to all X-ray entries and entries of similar resolution. The OWAB column contains the minimum, median,  $95^{th}$  percentile and maximum values of the occupancy-weighted average B-factor per residue. The column labelled 'Q< 0.9' lists the number of (and percentage) of residues with an average occupancy less than 0.9.

Mol	Chain	Analysed	$\langle { m RSRZ} \rangle$	# RSRZ > 2		$OWAB(Å^2)$	Q < 0.9	
1	A	258/270~(95%)	-0.51	1 (0%)	92	91	8, 12, 20, 34	0
1	В	263/270~(97%)	-0.40	3 (1%)	80	78	8, 14, 24, 50	0
All	All	521/540 (96%)	-0.46	4 (0%)	86	84	8, 13, 22, 50	0

All (4) RSRZ outliers are listed below:

Mol	Chain	$\operatorname{Res}$	Type	RSRZ
1	В	66	LEU	3.3
1	В	31	ALA	2.8
1	A	66	LEU	2.1
1	В	32	GLY	2.1

#### 6.2 Non-standard residues in protein, DNA, RNA chains (i)

There are no non-standard protein/DNA/RNA residues in this entry.

## 6.3 Carbohydrates (i)

There are no monosaccharides in this entry.

#### 6.4 Ligands (i)

In the following table, the Atoms column lists the number of modelled atoms in the group and the number defined in the chemical component dictionary. The B-factors column lists the minimum, median,  $95^{th}$  percentile and maximum values of B factors of atoms in the group. The column labelled 'Q< 0.9' lists the number of atoms with occupancy less than 0.9.

Mol	Type	Chain	Res	Atoms	RSCC	RSR	$\mathbf{B} ext{-}\mathbf{factors}(\mathbf{\mathring{A}}^2)$	Q<0.9
4	GOL	A	403	6/6	0.85	0.20	43,49,53,64	0

Continued on next page...



 $Continued\ from\ previous\ page...$ 

Mol	Type	Chain	Res	Atoms	RSCC	RSR	$\mathbf{B} ext{-}\mathbf{factors}(\mathring{\mathbf{A}}^2)$	Q < 0.9
5	ACT	В	403	4/4	0.90	0.15	30,31,31,32	0
3	ACY	A	402	4/4	0.94	0.10	12,16,17,19	0
3	ACY	В	402	4/4	0.94	0.10	13,16,16,17	0
4	GOL	В	404	6/6	0.95	0.08	17,23,25,27	0
2	CA	A	401	1/1	0.97	0.05	16,16,16,16	0
2	CA	В	401	1/1	0.98	0.06	20,20,20,20	0

# 6.5 Other polymers (i)

There are no such residues in this entry.

