

Full wwPDB X-ray Structure Validation Report (i)

May 18, 2020 – 01:21 am BST

PDB ID : 6RSQ

Title : Helical folded domain of mouse CAP1 Authors Kotila, T.; Kogan, K.; Lappalainen, P.

2019-05-22 Deposited on

2.37 Å(reported) Resolution

This is a Full wwPDB X-ray Structure Validation Report for a publicly released PDB entry.

We welcome your comments at validation@mail.wwpdb.org A user guide is available at https://www.wwpdb.org/validation/2017/XrayValidationReportHelp with specific help available everywhere you see the (i) symbol.

The following versions of software and data (see references (1)) were used in the production of this report:

MolProbity 4.02b-467

> 1.8.5 (274361), CSD as541be (2020) Mogul

Xtriage (Phenix) 1.13 EDS 2.11

Percentile statistics 20191225.v01 (using entries in the PDB archive December 25th 2019)

> Refmac 5.8.0158

CCP4 7.0.044 (Gargrove) Engh & Huber (2001)

Ideal geometry (proteins) Ideal geometry (DNA, RNA) Parkinson et al. (1996)

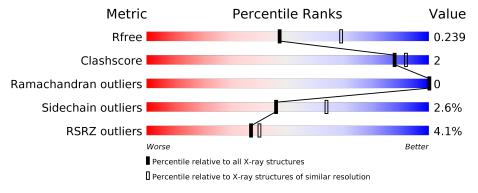
Validation Pipeline (wwPDB-VP) 2.11

1 Overall quality at a glance (i)

The following experimental techniques were used to determine the structure: X-RAY DIFFRACTION

The reported resolution of this entry is 2.37 Å.

Percentile scores (ranging between 0-100) for global validation metrics of the entry are shown in the following graphic. The table shows the number of entries on which the scores are based.



Metric	$\begin{array}{c} \text{Whole archive} \\ (\#\text{Entries}) \end{array}$	$\begin{array}{c} {\rm Similar \; resolution} \\ (\#{\rm Entries, \; resolution \; range(\AA)}) \end{array}$
R_{free}	130704	5509 (2.40-2.36)
Clashscore	141614	6082 (2.40-2.36)
Ramachandran outliers	138981	5973 (2.40-2.36)
Sidechain outliers	138945	5975 (2.40-2.36)
RSRZ outliers	127900	5397 (2.40-2.36)

The table below summarises the geometric issues observed across the polymeric chains and their fit to the electron density. The red, orange, yellow and green segments on the lower bar indicate the fraction of residues that contain outliers for >=3, 2, 1 and 0 types of geometric quality criteria respectively. A grey segment represents the fraction of residues that are not modelled. The numeric value for each fraction is indicated below the corresponding segment, with a dot representing fractions <=5% The upper red bar (where present) indicates the fraction of residues that have poor fit to the electron density. The numeric value is given above the bar.

Mol	Chain	Length	Quality of chain			
1	A	198	83%	5%		13%
1	В	198	7% 81%	8%		11%
1	С	198	80%	7%	•	12%
1	D	198	83%	7%	<u>.</u>	10%



2 Entry composition (i)

There are 3 unique types of molecules in this entry. The entry contains 5698 atoms, of which 0 are hydrogens and 0 are deuteriums.

In the tables below, the ZeroOcc column contains the number of atoms modelled with zero occupancy, the AltConf column contains the number of residues with at least one atom in alternate conformation and the Trace column contains the number of residues modelled with at most 2 atoms.

• Molecule 1 is a protein called Adenylyl cyclase-associated protein 1.

Mol	Chain	Residues		At	oms			ZeroOcc	AltConf	Trace
1	Λ	173	Total	С	N	О	S	0	0	0
1	A	175	1368	876	235	252	5	0	0	U
1	В	176	Total	С	N	О	S	0	0	0
1	Ъ	170	1394	896	237	256	5	0	0	U
1	С	175	Total	С	N	О	S	0	0	0
1		170	1383	887	236	255	5	0	0	U
1	D	179	Total	С	N	О	S	0	0	0
1	ש	119	1420	911	244	260	5			U

There are 88 discrepancies between the modelled and reference sequences:

Chain	Residue	Modelled	Actual	Comment	Reference
A	19	MET	-	initiating methionine	UNP P40124
A	20	LYS	-	expression tag	UNP P40124
A	21	HIS	-	expression tag	UNP P40124
A	22	HIS	-	expression tag	UNP P40124
A	23	HIS	-	expression tag	UNP P40124
A	24	HIS	-	expression tag	UNP P40124
A	25	HIS	_	expression tag	UNP P40124
A	26	HIS	-	expression tag	UNP P40124
A	27	HIS	_	expression tag	UNP P40124
A	28	HIS	-	expression tag	UNP P40124
A	29	HIS	_	expression tag	UNP P40124
A	30	HIS	-	expression tag	UNP P40124
A	31	SER	-	expression tag	UNP P40124
A	32	ALA	_	expression tag	UNP P40124
A	33	GLY	-	expression tag	UNP P40124
A	34	LEU	-	expression tag	UNP P40124
A	35	GLU	=	expression tag	UNP P40124
A	36	VAL	-	expression tag	UNP P40124
A	37	LEU		expression tag	UNP P40124
A	38	PHE	-	expression tag	UNP P40124
A	39	GLN	-	expression tag	UNP P40124



Continued from previous page...

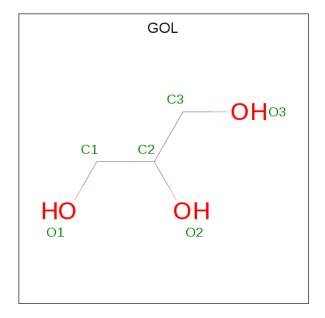
B	Chain	Residue	Modelled	Actual	Comment	Reference
B 20	A	40	GLY	-	expression tag	UNP P40124
B	В	19	MET	_	initiating methionine	UNP P40124
B 22	В	20	LYS	_	expression tag	UNP P40124
B 23	В	21	HIS	-	expression tag	UNP P40124
B	В	22	HIS	-	expression tag	UNP P40124
B 25	В	23	HIS	-	expression tag	UNP P40124
B 26	В	24	HIS	-	expression tag	UNP P40124
B	В	25	HIS	-	expression tag	UNP P40124
B 28	В	26	HIS	-	expression tag	UNP P40124
B 29	В	27	HIS	-	expression tag	UNP P40124
B 30 HIS - expression tag UNP P40124 B 31 SER - expression tag UNP P40124 B 32 ALA - expression tag UNP P40124 B 33 GLY - expression tag UNP P40124 B 34 LEU - expression tag UNP P40124 B 35 GLU - expression tag UNP P40124 B 36 VAL - expression tag UNP P40124 B 36 VAL - expression tag UNP P40124 B 37 LEU - expression tag UNP P40124 B 39 GLN - expression tag UNP P40124 C 19 MET - initiating methionine UNP P40124 C 20 LYS - expression tag UNP P40124 C 21 HIS - expression tag UNP P4012	В	28	HIS	-	expression tag	UNP P40124
B 31 SER - expression tag UNP P40124 B 32 ALA - expression tag UNP P40124 B 33 GLY - expression tag UNP P40124 B 34 LEU - expression tag UNP P40124 B 35 GLU - expression tag UNP P40124 B 36 VAL - expression tag UNP P40124 B 37 LEU - expression tag UNP P40124 B 38 PHE - expression tag UNP P40124 B 39 GLN - expression tag UNP P40124 C 19 MET - initiating methionine UNP P40124 C 20 LYS - expression tag UNP P40124 C 21 HIS - expression tag UNP P40124 C 22 HIS - expression tag UNP P4012	В	29	HIS	-	expression tag	UNP P40124
B 32	В	30	HIS	-	expression tag	UNP P40124
B 33 GLY - expression tag UNP P40124 B 34 LEU - expression tag UNP P40124 B 35 GLU - expression tag UNP P40124 B 36 VAL - expression tag UNP P40124 B 37 LEU - expression tag UNP P40124 B 38 PHE - expression tag UNP P40124 B 39 GLN - expression tag UNP P40124 C 19 MET - initiating methionine UNP P40124 C 20 LYS - expression tag UNP P40124 C 21 HIS - expression tag UNP P40124 C 22 HIS - expression tag UNP P40124 C 23 HIS - expression tag UNP P40124 C 24 HIS - expression tag UNP P4012	В	31	SER	-	expression tag	UNP P40124
B 34 LEU - expression tag UNP P40124 B 35 GLU - expression tag UNP P40124 B 36 VAL - expression tag UNP P40124 B 37 LEU - expression tag UNP P40124 B 38 PHE - expression tag UNP P40124 B 39 GLN - expression tag UNP P40124 C 19 MET - expression tag UNP P40124 C 20 LYS - expression tag UNP P40124 C 21 HIS - expression tag UNP P40124 C 21 HIS - expression tag UNP P40124 C 23 HIS - expression tag UNP P40124 C 24 HIS - expression tag UNP P40124 C 25 HIS - expression tag UNP P40124	В	32	ALA	-	expression tag	UNP P40124
B 35 GLU - expression tag UNP P40124 B 36 VAL - expression tag UNP P40124 B 37 LEU - expression tag UNP P40124 B 38 PHE - expression tag UNP P40124 B 39 GLN - expression tag UNP P40124 B 40 GLY - expression tag UNP P40124 C 19 MET - initiating methionine UNP P40124 C 20 LYS - expression tag UNP P40124 C 21 HIS - expression tag UNP P40124 C 22 HIS - expression tag UNP P40124 C 23 HIS - expression tag UNP P40124 C 24 HIS - expression tag UNP P40124 C 25 HIS - expression tag UNP P4012	В	33	GLY	-	expression tag	UNP P40124
B 36	В	34	LEU	-	expression tag	UNP P40124
B 37 LEU - expression tag UNP P40124 B 38 PHE - expression tag UNP P40124 B 39 GLN - expression tag UNP P40124 B 40 GLY - expression tag UNP P40124 C 19 MET - initiating methionine UNP P40124 C 20 LYS - expression tag UNP P40124 C 21 HIS - expression tag UNP P40124 C 22 HIS - expression tag UNP P40124 C 23 HIS - expression tag UNP P40124 C 24 HIS - expression tag UNP P40124 C 25 HIS - expression tag UNP P40124 C 26 HIS - expression tag UNP P40124 C 27 HIS - expression tag UNP P4012	В	35	GLU	-	expression tag	UNP P40124
B 38 PHE - expression tag UNP P40124 B 39 GLN - expression tag UNP P40124 B 40 GLY - expression tag UNP P40124 C 19 MET - initiating methionine UNP P40124 C 20 LYS - expression tag UNP P40124 C 21 HIS - expression tag UNP P40124 C 22 HIS - expression tag UNP P40124 C 23 HIS - expression tag UNP P40124 C 24 HIS - expression tag UNP P40124 C 25 HIS - expression tag UNP P40124 C 26 HIS - expression tag UNP P40124 C 27 HIS - expression tag UNP P40124 C 28 HIS - expression tag UNP P4012	В	36	VAL	-	expression tag	UNP P40124
B 39 GLN - expression tag UNP P40124 B 40 GLY - expression tag UNP P40124 C 19 MET - initiating methionine UNP P40124 C 20 LYS - expression tag UNP P40124 C 21 HIS - expression tag UNP P40124 C 22 HIS - expression tag UNP P40124 C 23 HIS - expression tag UNP P40124 C 24 HIS - expression tag UNP P40124 C 25 HIS - expression tag UNP P40124 C 26 HIS - expression tag UNP P40124 C 27 HIS - expression tag UNP P40124 C 28 HIS - expression tag UNP P40124 C 30 HIS - expression tag UNP P4012	В	37	LEU	-	expression tag	UNP P40124
B 40 GLY - expression tag UNP P40124 C 19 MET - initiating methionine UNP P40124 C 20 LYS - expression tag UNP P40124 C 21 HIS - expression tag UNP P40124 C 22 HIS - expression tag UNP P40124 C 23 HIS - expression tag UNP P40124 C 24 HIS - expression tag UNP P40124 C 25 HIS - expression tag UNP P40124 C 26 HIS - expression tag UNP P40124 C 27 HIS - expression tag UNP P40124 C 28 HIS - expression tag UNP P40124 C 30 HIS - expression tag UNP P40124 C 31 SER - expression tag UNP P4012	В	38	PHE	-	expression tag	UNP P40124
C 19 MET - initiating methionine UNP P40124 C 20 LYS - expression tag UNP P40124 C 21 HIS - expression tag UNP P40124 C 22 HIS - expression tag UNP P40124 C 23 HIS - expression tag UNP P40124 C 24 HIS - expression tag UNP P40124 C 25 HIS - expression tag UNP P40124 C 26 HIS - expression tag UNP P40124 C 27 HIS - expression tag UNP P40124 C 28 HIS - expression tag UNP P40124 C 30 HIS - expression tag UNP P40124 C 31 SER - expression tag UNP P40124 C 32 ALA - expression tag UNP P4012	В	39	GLN	-	expression tag	UNP P40124
C 20 LYS - expression tag UNP P40124 C 21 HIS - expression tag UNP P40124 C 22 HIS - expression tag UNP P40124 C 23 HIS - expression tag UNP P40124 C 24 HIS - expression tag UNP P40124 C 25 HIS - expression tag UNP P40124 C 26 HIS - expression tag UNP P40124 C 27 HIS - expression tag UNP P40124 C 28 HIS - expression tag UNP P40124 C 30 HIS - expression tag UNP P40124 C 31 SER - expression tag UNP P40124 C 32 ALA - expression tag UNP P40124 C 33 GLY - expression tag UNP P40124	В	40	GLY	-	expression tag	UNP P40124
C 21 HIS - expression tag UNP P40124 C 22 HIS - expression tag UNP P40124 C 23 HIS - expression tag UNP P40124 C 24 HIS - expression tag UNP P40124 C 25 HIS - expression tag UNP P40124 C 26 HIS - expression tag UNP P40124 C 27 HIS - expression tag UNP P40124 C 28 HIS - expression tag UNP P40124 C 29 HIS - expression tag UNP P40124 C 30 HIS - expression tag UNP P40124 C 31 SER - expression tag UNP P40124 C 32 ALA - expression tag UNP P40124 C 33 GLY - expression tag UNP P40124	С	19	MET	-	initiating methionine	UNP P40124
C 22 HIS - expression tag UNP P40124 C 23 HIS - expression tag UNP P40124 C 24 HIS - expression tag UNP P40124 C 25 HIS - expression tag UNP P40124 C 26 HIS - expression tag UNP P40124 C 27 HIS - expression tag UNP P40124 C 28 HIS - expression tag UNP P40124 C 29 HIS - expression tag UNP P40124 C 30 HIS - expression tag UNP P40124 C 31 SER - expression tag UNP P40124 C 32 ALA - expression tag UNP P40124 C 33 GLY - expression tag UNP P40124 C 34 LEU - expression tag UNP P40124	С	20	LYS	_	expression tag	UNP P40124
C 23 HIS - expression tag UNP P40124 C 24 HIS - expression tag UNP P40124 C 25 HIS - expression tag UNP P40124 C 26 HIS - expression tag UNP P40124 C 27 HIS - expression tag UNP P40124 C 28 HIS - expression tag UNP P40124 C 29 HIS - expression tag UNP P40124 C 30 HIS - expression tag UNP P40124 C 31 SER - expression tag UNP P40124 C 32 ALA - expression tag UNP P40124 C 33 GLY - expression tag UNP P40124 C 34 LEU - expression tag UNP P40124		21	HIS	_	expression tag	UNP P40124
C 24 HIS - expression tag UNP P40124 C 25 HIS - expression tag UNP P40124 C 26 HIS - expression tag UNP P40124 C 27 HIS - expression tag UNP P40124 C 28 HIS - expression tag UNP P40124 C 29 HIS - expression tag UNP P40124 C 30 HIS - expression tag UNP P40124 C 31 SER - expression tag UNP P40124 C 32 ALA - expression tag UNP P40124 C 33 GLY - expression tag UNP P40124 C 34 LEU - expression tag UNP P40124	С	22	HIS	-	expression tag	UNP P40124
C 25 HIS - expression tag UNP P40124 C 26 HIS - expression tag UNP P40124 C 27 HIS - expression tag UNP P40124 C 28 HIS - expression tag UNP P40124 C 29 HIS - expression tag UNP P40124 C 30 HIS - expression tag UNP P40124 C 31 SER - expression tag UNP P40124 C 32 ALA - expression tag UNP P40124 C 33 GLY - expression tag UNP P40124 C 34 LEU - expression tag UNP P40124		23	HIS	_	expression tag	UNP P40124
C 26 HIS - expression tag UNP P40124 C 27 HIS - expression tag UNP P40124 C 28 HIS - expression tag UNP P40124 C 29 HIS - expression tag UNP P40124 C 30 HIS - expression tag UNP P40124 C 31 SER - expression tag UNP P40124 C 32 ALA - expression tag UNP P40124 C 33 GLY - expression tag UNP P40124 C 34 LEU - expression tag UNP P40124	С	24	HIS	_	expression tag	UNP P40124
C 27 HIS - expression tag UNP P40124 C 28 HIS - expression tag UNP P40124 C 29 HIS - expression tag UNP P40124 C 30 HIS - expression tag UNP P40124 C 31 SER - expression tag UNP P40124 C 32 ALA - expression tag UNP P40124 C 33 GLY - expression tag UNP P40124 C 34 LEU - expression tag UNP P40124	С	25	HIS	_	expression tag	UNP P40124
C 28 HIS - expression tag UNP P40124 C 29 HIS - expression tag UNP P40124 C 30 HIS - expression tag UNP P40124 C 31 SER - expression tag UNP P40124 C 32 ALA - expression tag UNP P40124 C 33 GLY - expression tag UNP P40124 C 34 LEU - expression tag UNP P40124	С	26	HIS	_	expression tag	UNP P40124
C 29 HIS - expression tag UNP P40124 C 30 HIS - expression tag UNP P40124 C 31 SER - expression tag UNP P40124 C 32 ALA - expression tag UNP P40124 C 33 GLY - expression tag UNP P40124 C 34 LEU - expression tag UNP P40124		27	HIS	_	expression tag	UNP P40124
C 30 HIS - expression tag UNP P40124 C 31 SER - expression tag UNP P40124 C 32 ALA - expression tag UNP P40124 C 33 GLY - expression tag UNP P40124 C 34 LEU - expression tag UNP P40124	С	28	HIS	_	expression tag	UNP P40124
C 31 SER - expression tag UNP P40124 C 32 ALA - expression tag UNP P40124 C 33 GLY - expression tag UNP P40124 C 34 LEU - expression tag UNP P40124	С	29	HIS		expression tag	UNP P40124
C 32 ALA - expression tag UNP P40124 C 33 GLY - expression tag UNP P40124 C 34 LEU - expression tag UNP P40124	С	30	HIS		expression tag	UNP P40124
C 33 GLY - expression tag UNP P40124 C 34 LEU - expression tag UNP P40124		31	SER	-	expression tag	UNP P40124
C 34 LEU - expression tag UNP P40124	С	32	ALA	-	expression tag	UNP P40124
1 0		33	GLY	-	expression tag	UNP P40124
C 35 GLU - expression tag UNP P40124	С	34	LEU	-	expression tag	UNP P40124
	С	35	GLU	-	expression tag	UNP P40124
C 36 VAL - expression tag UNP P40124	С	36	VAL	-	expression tag	UNP P40124
C 37 LEU - expression tag UNP P40124	С	37	LEU	-	expression tag	UNP P40124



 $Continued\ from\ previous\ page...$

Chain	Residue	Modelled	Actual	Comment	Reference
С	38	PHE	-	expression tag	UNP P40124
С	39	GLN	-	expression tag	UNP P40124
С	40	GLY	-	expression tag	UNP P40124
D	19	MET	-	initiating methionine	UNP P40124
D	20	LYS	-	expression tag	UNP P40124
D	21	HIS	-	expression tag	UNP P40124
D	22	HIS	-	expression tag	UNP P40124
D	23	HIS	-	expression tag	UNP P40124
D	24	HIS	-	expression tag	UNP P40124
D	25	HIS	-	expression tag	UNP P40124
D	26	HIS	-	expression tag	UNP P40124
D	27	HIS	-	expression tag	UNP P40124
D	28	HIS	-	expression tag	UNP P40124
D	29	HIS	-	expression tag	UNP P40124
D	30	HIS	-	expression tag	UNP P40124
D	31	SER	-	expression tag	UNP P40124
D	32	ALA	-	expression tag	UNP P40124
D	33	GLY	-	expression tag	UNP P40124
D	34	LEU	-	expression tag	UNP P40124
D	35	GLU	-	expression tag	UNP P40124
D	36	VAL	-	expression tag	UNP P40124
D	37	LEU	=	expression tag	UNP P40124
D	38	PHE	-	expression tag	UNP P40124
D	39	GLN	-	expression tag	UNP P40124
D	40	GLY	_	expression tag	UNP P40124

• Molecule 2 is GLYCEROL (three-letter code: GOL) (formula: C₃H₈O₃).





Mol	Chain	Residues	Atoms	ZeroOcc	AltConf
2	A	1	Total C O 6 3 3	0	0
2	С	1	Total C O 6 3 3	0	0
2	D	1	Total C O 6 3 3	0	0

• Molecule 3 is water.

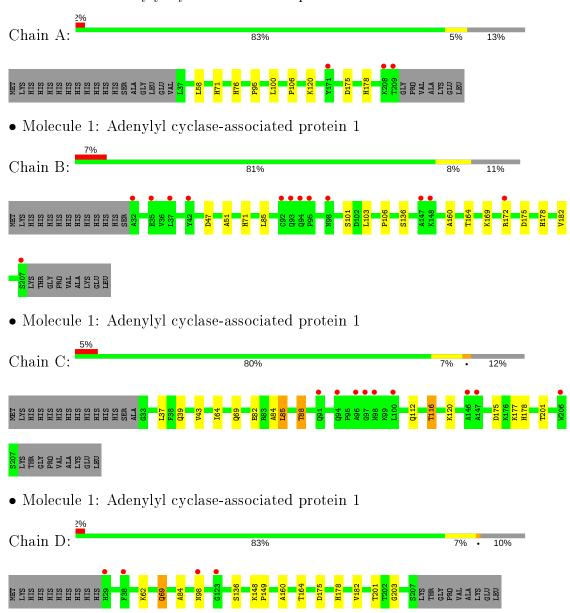
Mol	Chain	Residues	${f Atoms}$	ZeroOcc	AltConf
3	A	33	Total O 33 33	0	0
3	В	18	Total O 18 18	0	0
3	С	21	Total O 21 21	0	0
3	D	43	Total O 43 43	0	0



3 Residue-property plots (i)

These plots are drawn for all protein, RNA and DNA chains in the entry. The first graphic for a chain summarises the proportions of the various outlier classes displayed in the second graphic. The second graphic shows the sequence view annotated by issues in geometry and electron density. Residues are color-coded according to the number of geometric quality criteria for which they contain at least one outlier: green = 0, yellow = 1, orange = 2 and red = 3 or more. A red dot above a residue indicates a poor fit to the electron density (RSRZ > 2). Stretches of 2 or more consecutive residues without any outlier are shown as a green connector. Residues present in the sample, but not in the model, are shown in grey.

• Molecule 1: Adenylyl cyclase-associated protein 1





4 Data and refinement statistics (i)

Property	Value	Source
Space group	P 21 21 21	Depositor
Cell constants	82.51Å 91.41Å 106.87Å	Depositor
a, b, c, α , β , γ	90.00° 90.00° 90.00°	Depositor
Resolution (Å)	41.26 - 2.37	Depositor
resolution (11)	41.26 - 2.37	EDS
% Data completeness	$100.0 \ (41.26 - 2.37)$	Depositor
(in resolution range)	$100.0 \ (41.26 - 2.37)$	EDS
R_{merge}	0.14	Depositor
R_{sym}	(Not available)	Depositor
$< I/\sigma(I) > 1$	$1.84 \; (at \; 2.37 \text{Å})$	Xtriage
Refinement program	BUSTER 2.10.3	Depositor
P. P.	0.186 , 0.230	Depositor
R, R_{free}	0.195 , 0.239	DCC
R_{free} test set	1606 reflections (4.80%)	wwPDB-VP
Wilson B-factor (Å ²)	49.4	Xtriage
Anisotropy	0.628	Xtriage
Bulk solvent $k_{sol}(e/Å^3)$, $B_{sol}(Å^2)$	0.34, 52.7	EDS
L-test for twinning ²	$ < L > = 0.51, < L^2> = 0.34$	Xtriage
Estimated twinning fraction	No twinning to report.	Xtriage
F_o, F_c correlation	0.96	EDS
Total number of atoms	5698	wwPDB-VP
Average B, all atoms $(Å^2)$	64.0	wwPDB-VP

Xtriage's analysis on translational NCS is as follows: The largest off-origin peak in the Patterson function is 19.56% of the height of the origin peak. No significant pseudotranslation is detected.

²Theoretical values of <|L|>, $< L^2>$ for acentric reflections are 0.5, 0.333 respectively for untwinned datasets, and 0.375, 0.2 for perfectly twinned datasets.



¹Intensities estimated from amplitudes.

5 Model quality (i)

5.1 Standard geometry (i)

Bond lengths and bond angles in the following residue types are not validated in this section: GOL

The Z score for a bond length (or angle) is the number of standard deviations the observed value is removed from the expected value. A bond length (or angle) with |Z| > 5 is considered an outlier worth inspection. RMSZ is the root-mean-square of all Z scores of the bond lengths (or angles).

Mal	Mol Chain		lengths	Bond angles		
MIOI			# Z >5	RMSZ	# Z > 5	
1	A	0.51	0/1399	0.66	0/1893	
1	В	0.50	0/1426	0.63	0/1930	
1	С	0.50	0/1414	0.63	0/1914	
1	D	0.51	0/1454	0.65	0/1968	
All	All	0.51	0/5693	0.64	0/7705	

There are no bond length outliers.

There are no bond angle outliers.

There are no chirality outliers.

There are no planarity outliers.

5.2 Too-close contacts (i)

In the following table, the Non-H and H(model) columns list the number of non-hydrogen atoms and hydrogen atoms in the chain respectively. The H(added) column lists the number of hydrogen atoms added and optimized by MolProbity. The Clashes column lists the number of clashes within the asymmetric unit, whereas Symm-Clashes lists symmetry related clashes.

Mol	Chain	Non-H	H(model)	$\mathbf{H}(\mathbf{added})$	Clashes	Symm-Clashes
1	A	1368	0	1358	4	0
1	В	1394	0	1388	8	0
1	С	1383	0	1376	8	0
1	D	1420	0	1407	6	0
2	A	6	0	8	0	0
2	С	6	0	8	0	0
2	D	6	0	8	0	0
3	A	33	0	0	0	0
3	В	18	0	0	0	0



Continued from previous page...

Mol	Chain	Non-H	H(model)	H(added)	Clashes	Symm-Clashes
3	С	21	0	0	0	0
3	D	43	0	0	0	0
All	All	5698	0	5553	22	0

The all-atom clashscore is defined as the number of clashes found per 1000 atoms (including hydrogen atoms). The all-atom clashscore for this structure is 2.

All (22) close contacts within the same asymmetric unit are listed below, sorted by their clash magnitude.

Atom-1	Atom-2	Interatomic distance (Å)	Clash overlap (Å)
1:C:112:GLN:O	1:C:116:THR:HG23	1.86	0.75
1:B:175:ASP:HB3	1:B:178:HIS:HD2	1.62	0.63
1:D:149:PRO:HG3	1:D:203:GLY:HA2	1.84	0.59
1:B:101:SER:HB2	1:C:37:LEU:HD22	1.86	0.58
1:B:169:LYS:HA	1:B:172:ARG:HH21	1.68	0.57
1:C:39:GLN:HG3	1:C:43:VAL:HB	1.88	0.54
1:A:106:PRO:HG2	1:D:84:ALA:HA	1.89	0.53
1:B:164:THR:HB	1:B:182:VAL:HG13	1.92	0.51
1:B:103:LEU:HD21	1:C:88:THR:HA	1.94	0.49
1:C:64:ILE:HA	1:C:177:LYS:HE3	1.95	0.48
1:A:175:ASP:HB3	1:A:178:HIS:HD2	1.80	0.47
1:B:136:SER:HB3	1:B:160:ALA:HB2	1.96	0.46
1:C:175:ASP:HB3	1:C:178:HIS:HD2	1.81	0.46
1:C:85:LEU:HA	1:C:88:THR:HG23	1.99	0.45
1:A:95:PRO:HD2	1:A:100:LEU:HD13	1.99	0.43
1:B:106:PRO:HG2	1:C:84:ALA:HA	2.01	0.42
1:D:164:THR:HB	1:D:182:VAL:HG13	2.00	0.42
1:A:58:LEU:HD21	1:A:76:HIS:HB2	2.02	0.41
1:D:62:LYS:HG2	1:D:69:GLN:OE1	2.21	0.41
1:B:47:ASP:O	1:B:51:ALA:HB2	2.20	0.40
1:D:136:SER:HB3	1:D:160:ALA:HB2	2.02	0.40
1:D:175:ASP:HB3	1:D:178:HIS:HD2	1.86	0.40

There are no symmetry-related clashes.



5.3 Torsion angles (i)

5.3.1 Protein backbone (i)

In the following table, the Percentiles column shows the percent Ramachandran outliers of the chain as a percentile score with respect to all X-ray entries followed by that with respect to entries of similar resolution.

The Analysed column shows the number of residues for which the backbone conformation was analysed, and the total number of residues.

Mol	Chain	Analysed	Favoured	Allowed	Outliers	Percer	ntiles
1	A	171/198 (86%)	170 (99%)	1 (1%)	0	100	100
1	В	174/198 (88%)	171 (98%)	3 (2%)	0	100	100
1	С	173/198 (87%)	172 (99%)	1 (1%)	0	100	100
1	D	177/198 (89%)	174 (98%)	3 (2%)	0	100	100
All	All	695/792~(88%)	687 (99%)	8 (1%)	0	100	100

There are no Ramachandran outliers to report.

5.3.2 Protein sidechains (i)

In the following table, the Percentiles column shows the percent sidechain outliers of the chain as a percentile score with respect to all X-ray entries followed by that with respect to entries of similar resolution.

The Analysed column shows the number of residues for which the sidechain conformation was analysed, and the total number of residues.

Mol	Chain	Analysed	Rotameric	Outliers	Percentiles		
1	A	143/166 (86%)	141 (99%)	2 (1%)	67	81	
1	В	146/166 (88%)	144 (99%)	2 (1%)	67	81	
1	С	145/166 (87%)	138 (95%)	7 (5%)	25	39	
1	D	149/166 (90%)	145 (97%)	4 (3%)	44	62	
All	All	583/664 (88%)	568 (97%)	15 (3%)	46	64	

All (15) residues with a non-rotameric sidechain are listed below:

Mol	Chain	Res	Type
1	A	71	HIS
1	A	120	LYS



Continued from previous page...

Mol	Chain	Res	Type
1	В	71	HIS
1	В	85	LEU
1	С	69	GLN
1	С	82	GLU
1	С	85	LEU
1	С	88	THR
1	С	116	THR
1	С	120	LYS
1	С	201	THR
1	D	69	GLN
1	D	98	ASN
1	D	148	LYS
1	D	201	THR

Some sidechains can be flipped to improve hydrogen bonding and reduce clashes. There are no such sidechains identified.

5.3.3 RNA (i)

There are no RNA molecules in this entry.

5.4 Non-standard residues in protein, DNA, RNA chains (i)

There are no non-standard protein/DNA/RNA residues in this entry.

5.5 Carbohydrates (i)

There are no carbohydrates in this entry.

5.6 Ligand geometry (i)

3 ligands are modelled in this entry.

In the following table, the Counts columns list the number of bonds (or angles) for which Mogul statistics could be retrieved, the number of bonds (or angles) that are observed in the model and the number of bonds (or angles) that are defined in the Chemical Component Dictionary. The Link column lists molecule types, if any, to which the group is linked. The Z score for a bond length (or angle) is the number of standard deviations the observed value is removed from the expected value. A bond length (or angle) with |Z| > 2 is considered an outlier worth inspection. RMSZ is the root-mean-square of all Z scores of the bond lengths (or angles).



Mol Type	Chain	Chain	Chain	Chain	Chain	Chain	Chain	Chain	Chain	Chain	Chain Res	Res Link	B	Bond lengths			ond ang	gles
10101	туре	Chain	nes	LIIIK	Counts	RMSZ	# Z > 2	Counts	RMSZ	# Z >2								
2	GOL	A	301	_	5,5,5	0.15	0	5,5,5	0.19	0								
2	GOL	D	401	_	5,5,5	0.17	0	5,5,5	0.46	0								
2	GOL	С	501	-	5,5,5	0.19	0	5,5,5	0.17	0								

In the following table, the Chirals column lists the number of chiral outliers, the number of chiral centers analysed, the number of these observed in the model and the number defined in the Chemical Component Dictionary. Similar counts are reported in the Torsion and Rings columns. '-' means no outliers of that kind were identified.

Mol	Type	Chain	Res	Link	Chirals	Torsions	Rings
2	GOL	A	301	_	-	0/4/4/4	_
2	GOL	D	401	_	-	0/4/4/4	_
2	GOL	С	501	_	-	2/4/4/4	-

There are no bond length outliers.

There are no bond angle outliers.

There are no chirality outliers.

All (2) torsion outliers are listed below:

Mol	Chain	Res	Type	Atoms
2	С	501	GOL	C1-C2-C3-O3
2	С	501	GOL	O2-C2-C3-O3

There are no ring outliers.

No monomer is involved in short contacts.

5.7 Other polymers (i)

There are no such residues in this entry.

5.8 Polymer linkage issues (i)

There are no chain breaks in this entry.



6 Fit of model and data (i)

6.1 Protein, DNA and RNA chains (i)

In the following table, the column labelled '#RSRZ>2' contains the number (and percentage) of RSRZ outliers, followed by percent RSRZ outliers for the chain as percentile scores relative to all X-ray entries and entries of similar resolution. The OWAB column contains the minimum, median, 95^{th} percentile and maximum values of the occupancy-weighted average B-factor per residue. The column labelled 'Q< 0.9' lists the number of (and percentage) of residues with an average occupancy less than 0.9.

Mol	Chain	Analysed	$\langle { m RSRZ} \rangle$	$\#\mathrm{RSRZ}{>}2$	$\mathbf{OWAB}(\mathbf{\mathring{A}}^2)$	Q < 0.9
1	A	173/198 (87%)	0.16	3 (1%) 70 71	41, 56, 83, 116	0
1	В	176/198 (88%)	0.37	13 (7%) 14 16	49, 71, 111, 129	0
1	С	175/198 (88%)	0.28	9 (5%) 28 30	48, 67, 107, 128	0
1	D	179/198 (90%)	0.03	4 (2%) 62 63	40, 53, 84, 107	0
All	All	703/792 (88%)	0.21	29 (4%) 37 40	40, 62, 100, 129	0

All (29) RSRZ outliers are listed below:

Mol	Chain	Res	Type	RSRZ
1	С	98	ASN	4.6
1	A	208	LYS	4.4
1	A	209	THR	4.4
1	С	94	GLN	4.3
1	В	92	CYS	4.3
1	В	93	GLN	4.3
1	В	98	ASN	4.2
1	В	94	GLN	3.9
1	D	98	ASN	3.8
1	С	147	ALA	3.7
1	В	148	LYS	3.5
1	В	95	PRO	3.3
1	В	32	ALA	3.3
1	С	97	GLY	3.0
1	С	91	GLN	2.8
1	С	146	ALA	2.7
1	С	96	ALA	2.7
1	В	147	ALA	2.6
1	В	172	ARG	2.3
1	В	207	SER	2.3
1	В	42	TYR	2.3



Continued from previous page...

Mol	Chain	Res	Type	RSRZ
1	С	100	LEU	2.2
1	В	37	LEU	2.2
1	С	206	TRP	2.2
1	D	38	PHE	2.2
1	A	171	TYR	2.1
1	D	123	GLY	2.0
1	В	35	GLU	2.0
1	D	29	HIS	2.0

6.2 Non-standard residues in protein, DNA, RNA chains (i)

There are no non-standard protein/DNA/RNA residues in this entry.

6.3 Carbohydrates (i)

There are no carbohydrates in this entry.

6.4 Ligands (i)

In the following table, the Atoms column lists the number of modelled atoms in the group and the number defined in the chemical component dictionary. The B-factors column lists the minimum, median, 95^{th} percentile and maximum values of B factors of atoms in the group. The column labelled 'Q< 0.9' lists the number of atoms with occupancy less than 0.9.

Mol	Type	Chain	${f Res}$	Atoms	RSCC	RSR	${f B-factors(\AA^2)}$	Q<0.9
2	GOL	A	301	6/6	0.70	0.20	78,79,82,85	0
2	GOL	D	401	6/6	0.73	0.19	70,73,75,75	0
2	GOL	С	501	6/6	0.86	0.18	63,66,69,70	0

6.5 Other polymers (i)

There are no such residues in this entry.

