

# Full wwPDB X-ray Structure Validation Report (i)

Nov 6, 2023 – 08:44 am GMT

PDB ID : 6QKT

Title : Crystal Structure of the Fluoroacetate Dehalogenase RPA1163 - Tyr219Phe -

Fluoroacetate soaked 24hr - Glycolate bound

Authors : Mehrabi, P.; Kim, T.H.; Prosser, R.S.; Pai, E.F.

Deposited on : 2019-01-30

Resolution : 1.51 Å(reported)

This is a Full wwPDB X-ray Structure Validation Report for a publicly released PDB entry.

We welcome your comments at *validation@mail.wwpdb.org*A user guide is available at

https://www.wwpdb.org/validation/2017/XrayValidationReportHelp with specific help available everywhere you see the (i) symbol.

The types of validation reports are described at http://www.wwpdb.org/validation/2017/FAQs#types.

The following versions of software and data (see references (1)) were used in the production of this report:

Mol Probity : 4.02b-467

Mogul : 1.8.4, CSD as541be (2020)

Xtriage (Phenix) : 1.13 EDS : 2.36

Percentile statistics : 20191225.v01 (using entries in the PDB archive December 25th 2019)

Refmac : 5.8.0158

CCP4 : 7.0.044 (Gargrove)

Ideal geometry (proteins) : Engh & Huber (2001) Ideal geometry (DNA, RNA) : Parkinson et al. (1996)

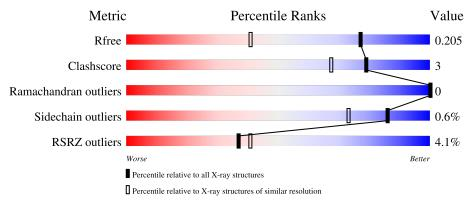
Validation Pipeline (wwPDB-VP) : 2.36

## 1 Overall quality at a glance (i)

The following experimental techniques were used to determine the structure: X- $RAY\ DIFFRACTION$ 

The reported resolution of this entry is 1.51 Å.

Percentile scores (ranging between 0-100) for global validation metrics of the entry are shown in the following graphic. The table shows the number of entries on which the scores are based.



Metric	Whole archive $(\# \text{Entries})$	Similar resolution $(\#\text{Entries, resolution range}(\text{\AA}))$
$R_{free}$	130704	4009 (1.54-1.50)
Clashscore	141614	4249 (1.54-1.50)
Ramachandran outliers	138981	4148 (1.54-1.50)
Sidechain outliers	138945	4146 (1.54-1.50)
RSRZ outliers	127900	3943 (1.54-1.50)

The table below summarises the geometric issues observed across the polymeric chains and their fit to the electron density. The red, orange, yellow and green segments of the lower bar indicate the fraction of residues that contain outliers for >=3, 2, 1 and 0 types of geometric quality criteria respectively. A grey segment represents the fraction of residues that are not modelled. The numeric value for each fraction is indicated below the corresponding segment, with a dot representing fractions <=5% The upper red bar (where present) indicates the fraction of residues that have poor fit to the electron density. The numeric value is given above the bar.

Mol	Chain	Length	Quality of chain		
1	A	306	90%	7%	<del>-</del>
1	В	306	5% 89%	7%	



## 2 Entry composition (i)

There are 3 unique types of molecules in this entry. The entry contains 5349 atoms, of which 0 are hydrogens and 0 are deuteriums.

In the tables below, the ZeroOcc column contains the number of atoms modelled with zero occupancy, the AltConf column contains the number of residues with at least one atom in alternate conformation and the Trace column contains the number of residues modelled with at most 2 atoms.

• Molecule 1 is a protein called Fluoroacetate dehalogenase.

$\mathbf{Mol}$	Chain	Residues	${f Atoms}$			ZeroOcc	AltConf	Trace		
1	Λ	297	Total	С	N	О	S	0	2	0
1	Λ	291	2373	1527	415	422	9	0	5	0
1	B	294	Total	С	N	О	S	0	9	0
1	Ъ	294	2342	1511	407	415	9		2	

There are 26 discrepancies between the modelled and reference sequences:

A         -1         GLY         -         expression tag         UNP A0A2R4GQN1           A         0         HIS         -         expression tag         UNP A0A2R4GQN1           A         2         PRO         SER         conflict         UNP A0A2R4GQN1           A         78         GLU         ASP         conflict         UNP A0A2R4GQN1           A         119         LEU         MET         conflict         UNP A0A2R4GQN1           A         197         ARG         GLN         conflict         UNP A0A2R4GQN1           A         199         VAL         ILE         conflict         UNP A0A2R4GQN1           A         219         PHE         TYR         conflict         UNP A0A2R4GQN1           A         232         ILE         ALA         conflict         UNP A0A2R4GQN1           A         295         VAL         MET         conflict         UNP A0A2R4GQN1           A         296         ARG         THR         conflict         UNP A0A2R4GQN1           A         303         GLY         -         expression tag         UNP A0A2R4GQN1           B         -1         GLY         -         expression tag <t< th=""><th>Chain</th><th>Residue</th><th>Modelled</th><th>Actual</th><th>Comment</th><th>Reference</th></t<>	Chain	Residue	Modelled	Actual	Comment	Reference
A         2         PRO         SER         conflict         UNP A0A2R4GQN1           A         78         GLU         ASP         conflict         UNP A0A2R4GQN1           A         119         LEU         MET         conflict         UNP A0A2R4GQN1           A         197         ARG         GLN         conflict         UNP A0A2R4GQN1           A         199         VAL         ILE         conflict         UNP A0A2R4GQN1           A         219         PHE         TYR         conflict         UNP A0A2R4GQN1           A         232         ILE         ALA         conflict         UNP A0A2R4GQN1           A         296         ARG         THR         conflict         UNP A0A2R4GQN1           A         303         GLY         -         expression tag         UNP A0A2R4GQN1           A         304         SER         -         expression tag         UNP A0A2R4GQN1           B         -1         GLY         -         expression tag         UNP A0A2R4GQN1           B         0         HIS         -         expression tag         UNP A0A2R4GQN1           B         2         PRO         SER         conflict <td< td=""><td>A</td><td>-1</td><td>GLY</td><td>-</td><td>expression tag</td><td>UNP A0A2R4GQN1</td></td<>	A	-1	GLY	-	expression tag	UNP A0A2R4GQN1
A         78         GLU         ASP         conflict         UNP A0A2R4GQN1           A         119         LEU         MET         conflict         UNP A0A2R4GQN1           A         197         ARG         GLN         conflict         UNP A0A2R4GQN1           A         199         VAL         ILE         conflict         UNP A0A2R4GQN1           A         219         PHE         TYR         conflict         UNP A0A2R4GQN1           A         232         ILE         ALA         conflict         UNP A0A2R4GQN1           A         295         VAL         MET         conflict         UNP A0A2R4GQN1           A         296         ARG         THR         conflict         UNP A0A2R4GQN1           A         303         GLY         -         expression tag         UNP A0A2R4GQN1           B         -1         GLY         -         expression tag         UNP A0A2R4GQN1           B         0         HIS         -         expression tag         UNP A0A2R4GQN1           B         2         PRO         SER         conflict         UNP A0A2R4GQN1           B         199         LEU         MET         conflict         U	A	0	HIS	-	expression tag	UNP A0A2R4GQN1
A         119         LEU         MET         conflict         UNP A0A2R4GQN1           A         197         ARG         GLN         conflict         UNP A0A2R4GQN1           A         199         VAL         ILE         conflict         UNP A0A2R4GQN1           A         219         PHE         TYR         conflict         UNP A0A2R4GQN1           A         232         ILE         ALA         conflict         UNP A0A2R4GQN1           A         295         VAL         MET         conflict         UNP A0A2R4GQN1           A         296         ARG         THR         conflict         UNP A0A2R4GQN1           A         303         GLY         -         expression tag         UNP A0A2R4GQN1           B         -1         GLY         -         expression tag         UNP A0A2R4GQN1           B         0         HIS         -         expression tag         UNP A0A2R4GQN1           B         2         PRO         SER         conflict         UNP A0A2R4GQN1           B         78         GLU         ASP         conflict         UNP A0A2R4GQN1           B         197         ARG         GLN         conflict         U	A	2	PRO	SER	conflict	UNP A0A2R4GQN1
A         197         ARG         GLN         conflict         UNP A0A2R4GQN1           A         199         VAL         ILE         conflict         UNP A0A2R4GQN1           A         219         PHE         TYR         conflict         UNP A0A2R4GQN1           A         232         ILE         ALA         conflict         UNP A0A2R4GQN1           A         295         VAL         MET         conflict         UNP A0A2R4GQN1           A         296         ARG         THR         conflict         UNP A0A2R4GQN1           A         303         GLY         -         expression tag         UNP A0A2R4GQN1           A         304         SER         -         expression tag         UNP A0A2R4GQN1           B         -1         GLY         -         expression tag         UNP A0A2R4GQN1           B         0         HIS         -         expression tag         UNP A0A2R4GQN1           B         2         PRO         SER         conflict         UNP A0A2R4GQN1           B         19         LEU         MET         conflict         UNP A0A2R4GQN1           B         197         ARG         GLN         conflict         <	A	78	GLU	ASP	conflict	UNP A0A2R4GQN1
A         199         VAL         ILE         conflict         UNP A0A2R4GQN1           A         219         PHE         TYR         conflict         UNP A0A2R4GQN1           A         232         ILE         ALA         conflict         UNP A0A2R4GQN1           A         295         VAL         MET         conflict         UNP A0A2R4GQN1           A         296         ARG         THR         conflict         UNP A0A2R4GQN1           A         303         GLY         -         expression tag         UNP A0A2R4GQN1           A         304         SER         -         expression tag         UNP A0A2R4GQN1           B         -1         GLY         -         expression tag         UNP A0A2R4GQN1           B         0         HIS         -         expression tag         UNP A0A2R4GQN1           B         2         PRO         SER         conflict         UNP A0A2R4GQN1           B         19         LEU         MET         conflict         UNP A0A2R4GQN1           B         197         ARG         GLN         conflict         UNP A0A2R4GQN1           B         199         VAL         ILE         conflict         <	A	119	LEU	MET	conflict	UNP A0A2R4GQN1
A         219         PHE         TYR         conflict         UNP A0A2R4GQN1           A         232         ILE         ALA         conflict         UNP A0A2R4GQN1           A         295         VAL         MET         conflict         UNP A0A2R4GQN1           A         296         ARG         THR         conflict         UNP A0A2R4GQN1           A         303         GLY         -         expression tag         UNP A0A2R4GQN1           B         -1         GLY         -         expression tag         UNP A0A2R4GQN1           B         0         HIS         -         expression tag         UNP A0A2R4GQN1           B         2         PRO         SER         conflict         UNP A0A2R4GQN1           B         78         GLU         ASP         conflict         UNP A0A2R4GQN1           B         197         ARG         GLN         conflict         UNP A0A2R4GQN1           B         199         VAL         ILE         conflict         UNP A0A2R4GQN1           B         219         PHE         TYR         conflict         UNP A0A2R4GQN1           B         232         ILE         ALA         conflict         U	A	197	ARG	GLN	conflict	UNP A0A2R4GQN1
A         232         ILE         ALA         conflict         UNP A0A2R4GQN1           A         295         VAL         MET         conflict         UNP A0A2R4GQN1           A         296         ARG         THR         conflict         UNP A0A2R4GQN1           A         303         GLY         -         expression tag         UNP A0A2R4GQN1           A         304         SER         -         expression tag         UNP A0A2R4GQN1           B         -1         GLY         -         expression tag         UNP A0A2R4GQN1           B         0         HIS         -         expression tag         UNP A0A2R4GQN1           B         2         PRO         SER         conflict         UNP A0A2R4GQN1           B         78         GLU         ASP         conflict         UNP A0A2R4GQN1           B         199         LEU         MET         conflict         UNP A0A2R4GQN1           B         199         VAL         ILE         conflict         UNP A0A2R4GQN1           B         219         PHE         TYR         conflict         UNP A0A2R4GQN1           B         232         ILE         ALA         conflict         <	A	199	VAL	ILE	conflict	UNP A0A2R4GQN1
A         295         VAL         MET         conflict         UNP A0A2R4GQN1           A         296         ARG         THR         conflict         UNP A0A2R4GQN1           A         303         GLY         -         expression tag         UNP A0A2R4GQN1           A         304         SER         -         expression tag         UNP A0A2R4GQN1           B         -1         GLY         -         expression tag         UNP A0A2R4GQN1           B         0         HIS         -         expression tag         UNP A0A2R4GQN1           B         2         PRO         SER         conflict         UNP A0A2R4GQN1           B         78         GLU         ASP         conflict         UNP A0A2R4GQN1           B         197         ARG         GLN         conflict         UNP A0A2R4GQN1           B         199         VAL         ILE         conflict         UNP A0A2R4GQN1           B         219         PHE         TYR         conflict         UNP A0A2R4GQN1           B         232         ILE         ALA         conflict         UNP A0A2R4GQN1           B         295         VAL         MET         conflict         <	A	219	PHE	TYR	conflict	UNP A0A2R4GQN1
A         296         ARG         THR         conflict         UNP A0A2R4GQN1           A         303         GLY         -         expression tag         UNP A0A2R4GQN1           A         304         SER         -         expression tag         UNP A0A2R4GQN1           B         -1         GLY         -         expression tag         UNP A0A2R4GQN1           B         0         HIS         -         expression tag         UNP A0A2R4GQN1           B         2         PRO         SER         conflict         UNP A0A2R4GQN1           B         78         GLU         ASP         conflict         UNP A0A2R4GQN1           B         119         LEU         MET         conflict         UNP A0A2R4GQN1           B         197         ARG         GLN         conflict         UNP A0A2R4GQN1           B         199         VAL         ILE         conflict         UNP A0A2R4GQN1           B         219         PHE         TYR         conflict         UNP A0A2R4GQN1           B         232         ILE         ALA         conflict         UNP A0A2R4GQN1           B         295         VAL         MET         conflict         <	A	232	ILE	ALA	conflict	UNP A0A2R4GQN1
A         303         GLY         -         expression tag         UNP A0A2R4GQN1           A         304         SER         -         expression tag         UNP A0A2R4GQN1           B         -1         GLY         -         expression tag         UNP A0A2R4GQN1           B         0         HIS         -         expression tag         UNP A0A2R4GQN1           B         2         PRO         SER         conflict         UNP A0A2R4GQN1           B         78         GLU         ASP         conflict         UNP A0A2R4GQN1           B         119         LEU         MET         conflict         UNP A0A2R4GQN1           B         197         ARG         GLN         conflict         UNP A0A2R4GQN1           B         199         VAL         ILE         conflict         UNP A0A2R4GQN1           B         219         PHE         TYR         conflict         UNP A0A2R4GQN1           B         232         ILE         ALA         conflict         UNP A0A2R4GQN1           B         295         VAL         MET         conflict         UNP A0A2R4GQN1           B         296         ARG         THR         conflict         <	A	295	VAL	MET	conflict	UNP A0A2R4GQN1
A         304         SER         -         expression tag         UNP A0A2R4GQN1           B         -1         GLY         -         expression tag         UNP A0A2R4GQN1           B         0         HIS         -         expression tag         UNP A0A2R4GQN1           B         2         PRO         SER         conflict         UNP A0A2R4GQN1           B         78         GLU         ASP         conflict         UNP A0A2R4GQN1           B         119         LEU         MET         conflict         UNP A0A2R4GQN1           B         197         ARG         GLN         conflict         UNP A0A2R4GQN1           B         199         VAL         ILE         conflict         UNP A0A2R4GQN1           B         219         PHE         TYR         conflict         UNP A0A2R4GQN1           B         232         ILE         ALA         conflict         UNP A0A2R4GQN1           B         295         VAL         MET         conflict         UNP A0A2R4GQN1           B         296         ARG         THR         conflict         UNP A0A2R4GQN1	A	296	ARG	THR	conflict	UNP A0A2R4GQN1
B         -1         GLY         -         expression tag         UNP A0A2R4GQN1           B         0         HIS         -         expression tag         UNP A0A2R4GQN1           B         2         PRO         SER         conflict         UNP A0A2R4GQN1           B         78         GLU         ASP         conflict         UNP A0A2R4GQN1           B         119         LEU         MET         conflict         UNP A0A2R4GQN1           B         197         ARG         GLN         conflict         UNP A0A2R4GQN1           B         199         VAL         ILE         conflict         UNP A0A2R4GQN1           B         219         PHE         TYR         conflict         UNP A0A2R4GQN1           B         232         ILE         ALA         conflict         UNP A0A2R4GQN1           B         295         VAL         MET         conflict         UNP A0A2R4GQN1           B         296         ARG         THR         conflict         UNP A0A2R4GQN1	A	303	GLY	-	expression tag	UNP A0A2R4GQN1
B         0         HIS         -         expression tag         UNP A0A2R4GQN1           B         2         PRO         SER         conflict         UNP A0A2R4GQN1           B         78         GLU         ASP         conflict         UNP A0A2R4GQN1           B         119         LEU         MET         conflict         UNP A0A2R4GQN1           B         197         ARG         GLN         conflict         UNP A0A2R4GQN1           B         199         VAL         ILE         conflict         UNP A0A2R4GQN1           B         219         PHE         TYR         conflict         UNP A0A2R4GQN1           B         232         ILE         ALA         conflict         UNP A0A2R4GQN1           B         295         VAL         MET         conflict         UNP A0A2R4GQN1           B         296         ARG         THR         conflict         UNP A0A2R4GQN1	A	304	SER	-	expression tag	UNP A0A2R4GQN1
B         2         PRO         SER         conflict         UNP A0A2R4GQN1           B         78         GLU         ASP         conflict         UNP A0A2R4GQN1           B         119         LEU         MET         conflict         UNP A0A2R4GQN1           B         197         ARG         GLN         conflict         UNP A0A2R4GQN1           B         199         VAL         ILE         conflict         UNP A0A2R4GQN1           B         219         PHE         TYR         conflict         UNP A0A2R4GQN1           B         232         ILE         ALA         conflict         UNP A0A2R4GQN1           B         295         VAL         MET         conflict         UNP A0A2R4GQN1           B         296         ARG         THR         conflict         UNP A0A2R4GQN1	В	-1	GLY	_	expression tag	UNP A0A2R4GQN1
B         78         GLU         ASP         conflict         UNP A0A2R4GQN1           B         119         LEU         MET         conflict         UNP A0A2R4GQN1           B         197         ARG         GLN         conflict         UNP A0A2R4GQN1           B         199         VAL         ILE         conflict         UNP A0A2R4GQN1           B         219         PHE         TYR         conflict         UNP A0A2R4GQN1           B         232         ILE         ALA         conflict         UNP A0A2R4GQN1           B         295         VAL         MET         conflict         UNP A0A2R4GQN1           B         296         ARG         THR         conflict         UNP A0A2R4GQN1	В	0	HIS	-	expression tag	UNP A0A2R4GQN1
B         119         LEU         MET         conflict         UNP A0A2R4GQN1           B         197         ARG         GLN         conflict         UNP A0A2R4GQN1           B         199         VAL         ILE         conflict         UNP A0A2R4GQN1           B         219         PHE         TYR         conflict         UNP A0A2R4GQN1           B         232         ILE         ALA         conflict         UNP A0A2R4GQN1           B         295         VAL         MET         conflict         UNP A0A2R4GQN1           B         296         ARG         THR         conflict         UNP A0A2R4GQN1	В	2	PRO	SER	conflict	UNP A0A2R4GQN1
B         197         ARG         GLN         conflict         UNP A0A2R4GQN1           B         199         VAL         ILE         conflict         UNP A0A2R4GQN1           B         219         PHE         TYR         conflict         UNP A0A2R4GQN1           B         232         ILE         ALA         conflict         UNP A0A2R4GQN1           B         295         VAL         MET         conflict         UNP A0A2R4GQN1           B         296         ARG         THR         conflict         UNP A0A2R4GQN1	В	78	GLU	ASP	conflict	UNP A0A2R4GQN1
B         199         VAL         ILE         conflict         UNP A0A2R4GQN1           B         219         PHE         TYR         conflict         UNP A0A2R4GQN1           B         232         ILE         ALA         conflict         UNP A0A2R4GQN1           B         295         VAL         MET         conflict         UNP A0A2R4GQN1           B         296         ARG         THR         conflict         UNP A0A2R4GQN1	В	119	LEU	MET	conflict	UNP A0A2R4GQN1
B         219         PHE         TYR         conflict         UNP A0A2R4GQN1           B         232         ILE         ALA         conflict         UNP A0A2R4GQN1           B         295         VAL         MET         conflict         UNP A0A2R4GQN1           B         296         ARG         THR         conflict         UNP A0A2R4GQN1	В	197	ARG	GLN	conflict	UNP A0A2R4GQN1
B 232 ILE ALA conflict UNP A0A2R4GQN1 B 295 VAL MET conflict UNP A0A2R4GQN1 B 296 ARG THR conflict UNP A0A2R4GQN1	В	199	VAL	ILE	conflict	UNP A0A2R4GQN1
B 295 VAL MET conflict UNP A0A2R4GQN1 B 296 ARG THR conflict UNP A0A2R4GQN1	В	219	PHE	TYR	conflict	UNP A0A2R4GQN1
B 296 ARG THR conflict UNP A0A2R4GQN1	В	232	ILE	ALA	conflict	UNP A0A2R4GQN1
	В	295	VAL	MET	conflict	UNP A0A2R4GQN1
B 303 GLY - expression tag UNP A0A2R4GQN1	В	296	ARG	THR	conflict	UNP A0A2R4GQN1
	В	303	GLY	-	expression tag	UNP A0A2R4GQN1

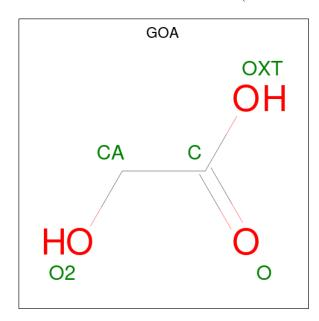
Continued on next page...



Continued from previous page...

Chain	Residue	Modelled	Actual	Comment	Reference
В	304	SER	-	expression tag	UNP A0A2R4GQN1

 $\bullet$  Molecule 2 is GLYCOLIC ACID (three-letter code: GOA) (formula:  $\mathrm{C_2H_4O_3}).$ 



Mol	Chain	Residues	Atoms		ZeroOcc	AltConf	
2	A	1	Total 5	C 2	O 3	0	0

• Molecule 3 is water.

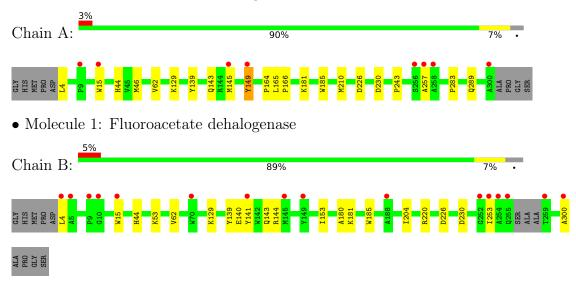
Mol	Chain	Residues	${f Atoms}$	ZeroOcc	AltConf
3	A	358	Total O 358 358	0	0
3	В	271	Total O 271 271	0	0



# 3 Residue-property plots (i)

These plots are drawn for all protein, RNA, DNA and oligosaccharide chains in the entry. The first graphic for a chain summarises the proportions of the various outlier classes displayed in the second graphic. The second graphic shows the sequence view annotated by issues in geometry and electron density. Residues are color-coded according to the number of geometric quality criteria for which they contain at least one outlier: green = 0, yellow = 1, orange = 2 and red = 3 or more. A red dot above a residue indicates a poor fit to the electron density (RSRZ > 2). Stretches of 2 or more consecutive residues without any outlier are shown as a green connector. Residues present in the sample, but not in the model, are shown in grey.

• Molecule 1: Fluoroacetate dehalogenase





# 4 Data and refinement statistics (i)

Property	Value	Source
Space group	P 1 21 1	Depositor
Cell constants	41.85Å 79.51Å 84.83Å	Domositon
a, b, c, $\alpha$ , $\beta$ , $\gamma$	$90.00^{\circ}$ $102.84^{\circ}$ $90.00^{\circ}$	Depositor
Resolution (Å)	28.66 - 1.51	Depositor
Resolution (A)	28.66  -  1.51	EDS
% Data completeness	98.2 (28.66-1.51)	Depositor
(in resolution range)	98.2 (28.66-1.51)	EDS
$R_{merge}$	(Not available)	Depositor
$R_{sym}$	(Not available)	Depositor
$< I/\sigma(I) > 1$	2.42 (at 1.51Å)	Xtriage
Refinement program	PHENIX (1.13_2998: ???)	Depositor
D D	0.176 , 0.205	Depositor
$R, R_{free}$	0.176 , $0.205$	DCC
$R_{free}$ test set	4143 reflections (4.99%)	wwPDB-VP
Wilson B-factor (Å <sup>2</sup> )	11.4	Xtriage
Anisotropy	0.364	Xtriage
Bulk solvent $k_{sol}(e/Å^3)$ , $B_{sol}(Å^2)$	0.33 , 38.0	EDS
L-test for twinning <sup>2</sup>	$< L >=0.49, < L^2>=0.32$	Xtriage
Estimated twinning fraction	0.020 for h,-k,-h-l	Xtriage
$F_o, F_c$ correlation	0.96	EDS
Total number of atoms	5349	wwPDB-VP
Average B, all atoms (Å <sup>2</sup> )	15.0	wwPDB-VP

Xtriage's analysis on translational NCS is as follows: The largest off-origin peak in the Patterson function is 6.97% of the height of the origin peak. No significant pseudotranslation is detected.

<sup>&</sup>lt;sup>2</sup>Theoretical values of <|L|>,  $<L^2>$  for acentric reflections are 0.5, 0.333 respectively for untwinned datasets, and 0.375, 0.2 for perfectly twinned datasets.



<sup>&</sup>lt;sup>1</sup>Intensities estimated from amplitudes.

## 5 Model quality (i)

## 5.1 Standard geometry (i)

Bond lengths and bond angles in the following residue types are not validated in this section: GOA

The Z score for a bond length (or angle) is the number of standard deviations the observed value is removed from the expected value. A bond length (or angle) with |Z| > 5 is considered an outlier worth inspection. RMSZ is the root-mean-square of all Z scores of the bond lengths (or angles).

Mol Chain			nd lengths	Bond angles		
MIOI	Chain	RMSZ	# Z  > 5	RMSZ	# Z  > 5	
1	A	0.57	$2/2450 \ (0.1\%)$	0.72	1/3336 (0.0%)	
1	В	0.53	0/2418	0.69	2/3291 (0.1%)	
All	All	0.55	$2/4868 \; (0.0\%)$	0.71	3/6627 (0.0%)	

#### All (2) bond length outliers are listed below:

Mol	Chain	Res	Type	Atoms	$\mathbf{Z}$	Observed(A)	$Ideal(\AA)$
1	A	145	MET	CB-CG	6.25	1.71	1.51
1	A	164	PRO	N-CD	-5.25	1.40	1.47

#### All (3) bond angle outliers are listed below:

Mol	Chain	Res	Type	Atoms	Z	$\mathbf{Observed}(^o)$	$Ideal(^{o})$
1	В	226	ASP	CB-CG-OD2	-5.32	113.52	118.30
1	В	220	ARG	NE-CZ-NH2	5.22	122.91	120.30
1	A	226	ASP	CB-CG-OD2	-5.21	113.61	118.30

There are no chirality outliers.

There are no planarity outliers.

## 5.2 Too-close contacts (i)

In the following table, the Non-H and H(model) columns list the number of non-hydrogen atoms and hydrogen atoms in the chain respectively. The H(added) column lists the number of hydrogen atoms added and optimized by MolProbity. The Clashes column lists the number of clashes within the asymmetric unit, whereas Symm-Clashes lists symmetry-related clashes.

Mol	Chain	Non-H	H(model)	H(added)	Clashes	Symm-Clashes
1	A	2373	0	2290	12	0

Continued on next page...



Continued from previous page...

Mol	Chain	Non-H	H(model)	$\mathbf{H}(\mathbf{added})$	Clashes	Symm-Clashes
1	В	2342	0	2254	14	0
2	A	5	0	0	0	0
3	A	358	0	0	2	0
3	В	271	0	0	4	0
All	All	5349	0	4544	26	0

The all-atom clash score is defined as the number of clashes found per 1000 atoms (including hydrogen atoms). The all-atom clash score for this structure is 3.

All (26) close contacts within the same asymmetric unit are listed below, sorted by their clash magnitude.

Atom-1	Atom-2	Interatomic distance (Å)	Clash overlap (Å)
1:A:289:GLN:NE2	3:A:501:HOH:O	2.22	0.73
1:A:149[B]:TYR:CE2	1:A:257:ALA:HB3	2.29	0.66
1:B:141[B]:TYR:OH	1:B:253:ILE:O	2.13	0.66
1:A:4:LEU:N	3:A:502:HOH:O	2.31	0.64
1:B:4:LEU:N	3:B:401:HOH:O	2.31	0.63
1:B:129:LYS:NZ	1:B:300:ALA:HB2	2.13	0.62
1:B:129:LYS:HZ1	1:B:300:ALA:HB2	1.66	0.61
1:B:181:LYS:HD2	1:B:185:TRP:CZ2	2.37	0.60
1:B:140:GLU:OE1	1:B:144[A]:ARG:NH2	2.31	0.60
1:B:53:LYS:HD2	3:B:524:HOH:O	2.03	0.57
1:B:44:HIS:HB2	1:B:62:VAL:HG12	1.91	0.52
1:B:4:LEU:HD21	1:B:204:ILE:HD12	1.92	0.50
1:A:139:TYR:CE2	1:A:143:GLN:HG3	2.46	0.50
1:A:149[B]:TYR:HE2	1:A:257:ALA:HB3	1.76	0.48
1:B:204:ILE:HD11	3:B:445:HOH:O	2.14	0.47
1:A:181:LYS:HD2	1:A:185:TRP:CZ2	2.50	0.47
1:B:139:TYR:CE2	1:B:143:GLN:HG3	2.50	0.47
1:B:180:ALA:HB3	3:B:553:HOH:O	2.15	0.46
1:A:44:HIS:HB2	1:A:62:VAL:HG12	1.98	0.46
1:A:165:LEU:HB3	1:A:166:PRO:HD3	1.99	0.44
1:B:139:TYR:HB2	1:B:230:ASP:HB3	2.01	0.42
1:A:129:LYS:HG2	1:A:243:PRO:HB2	2.02	0.42
1:A:46:MET:CE	1:A:283:PRO:HG2	2.51	0.41
1:B:141[B]:TYR:CD2	1:B:153:ILE:HD13	2.56	0.41
1:A:210:MET:HB2	1:A:210:MET:HE2	1.93	0.40
1:A:139:TYR:HB2	1:A:230:ASP:HB3	2.02	0.40

There are no symmetry-related clashes.



### 5.3 Torsion angles (i)

#### 5.3.1 Protein backbone (i)

In the following table, the Percentiles column shows the percent Ramachandran outliers of the chain as a percentile score with respect to all X-ray entries followed by that with respect to entries of similar resolution.

The Analysed column shows the number of residues for which the backbone conformation was analysed, and the total number of residues.

Mol	Chain	Analysed	Favoured	Allowed	Outliers	Perce	ntiles
1	A	298/306~(97%)	289 (97%)	9 (3%)	0	100	100
1	В	292/306 (95%)	285 (98%)	7 (2%)	0	100	100
All	All	590/612 (96%)	574 (97%)	16 (3%)	0	100	100

There are no Ramachandran outliers to report.

#### 5.3.2 Protein sidechains (i)

In the following table, the Percentiles column shows the percent sidechain outliers of the chain as a percentile score with respect to all X-ray entries followed by that with respect to entries of similar resolution.

The Analysed column shows the number of residues for which the sidechain conformation was analysed, and the total number of residues.

Mol	Chain	Analysed	Rotameric Outliers		Percentiles		
1	A	239/242 (99%)	236 (99%)	3 (1%)	69 43		
1	В	235/242 (97%)	234 (100%)	1 (0%)	91 82		
All	All	474/484 (98%)	470 (99%)	4 (1%)	86 65		

All (4) residues with a non-rotameric sidechain are listed below:

Mol	Chain	Res	Type
1	A	15	TRP
1	A	149[A]	TYR
1	A	149[B]	TYR
1	В	15	TRP

Sometimes sidechains can be flipped to improve hydrogen bonding and reduce clashes. There are no such sidechains identified.



#### 5.3.3 RNA (i)

There are no RNA molecules in this entry.

### 5.4 Non-standard residues in protein, DNA, RNA chains (i)

There are no non-standard protein/DNA/RNA residues in this entry.

## 5.5 Carbohydrates (i)

There are no monosaccharides in this entry.

## 5.6 Ligand geometry (i)

1 ligand is modelled in this entry.

In the following table, the Counts columns list the number of bonds (or angles) for which Mogul statistics could be retrieved, the number of bonds (or angles) that are observed in the model and the number of bonds (or angles) that are defined in the Chemical Component Dictionary. The Link column lists molecule types, if any, to which the group is linked. The Z score for a bond length (or angle) is the number of standard deviations the observed value is removed from the expected value. A bond length (or angle) with |Z| > 2 is considered an outlier worth inspection. RMSZ is the root-mean-square of all Z scores of the bond lengths (or angles).

	Mol	Type	Chain	Ros	Link	$\mathbf{B}_{0}$	ond leng	${ m gths}$	В	ond ang	gles
		туре	Chain	nes	LIIIK	Counts	RMSZ	# Z  > 2	Counts	RMSZ	# Z  > 2
	2	GOA	A	401	-	4,4,4	1.14	0	4,4,4	1.17	0

In the following table, the Chirals column lists the number of chiral outliers, the number of chiral centers analysed, the number of these observed in the model and the number defined in the Chemical Component Dictionary. Similar counts are reported in the Torsion and Rings columns. '-' means no outliers of that kind were identified.

Mol	Type	Chain	Res	Link	Chirals	Torsions	Rings
2	GOA	A	401	-	-	0/2/2/2	-

There are no bond length outliers.

There are no bond angle outliers.

There are no chirality outliers.

There are no torsion outliers.

There are no ring outliers.



No monomer is involved in short contacts.

## 5.7 Other polymers (i)

There are no such residues in this entry.

## 5.8 Polymer linkage issues (i)

There are no chain breaks in this entry.



## 6 Fit of model and data (i)

### 6.1 Protein, DNA and RNA chains (i)

In the following table, the column labelled '#RSRZ>2' contains the number (and percentage) of RSRZ outliers, followed by percent RSRZ outliers for the chain as percentile scores relative to all X-ray entries and entries of similar resolution. The OWAB column contains the minimum, median,  $95^{th}$  percentile and maximum values of the occupancy-weighted average B-factor per residue. The column labelled 'Q< 0.9' lists the number of (and percentage) of residues with an average occupancy less than 0.9.

Mol	Chain	Analysed	<RSRZ $>$	# RSRZ > 2	$OWAB(A^2)$	Q < 0.9
1	A	297/306 (97%)	0.12	8 (2%) 54 59	5, 11, 23, 41	0
1	В	294/306 (96%)	0.37	16 (5%) 25 28	8, 15, 30, 46	0
All	All	591/612 (96%)	0.24	24 (4%) 37 41	5, 13, 27, 46	0

All (24) RSRZ outliers are listed below:

Mol	Chain	Res	Type	RSRZ
1	A	257	ALA	8.7
1	В	253	ILE	8.1
1	В	300	ALA	7.4
1	В	4	LEU	6.3
1	A	300	ALA	6.1
1	В	252	GLY	4.8
1	В	255	GLN	4.6
1	В	5	ALA	4.0
1	A	15	TRP	3.8
1	В	254	ALA	3.5
1	A	9	PRO	3.2
1	A	149[A]	TYR	3.0
1	A	258	ALA	2.9
1	В	9	PRO	2.8
1	В	15	TRP	2.8
1	В	149	TYR	2.8
1	A	256	SER	2.7
1	A	145	MET	2.7
1	В	10	GLY	2.7
1	В	259	THR	2.5
1	В	70	TRP	2.4
1	В	141[A]	TYR	2.4
1	В	188	ALA	2.2
1	В	145	MET	2.1



## 6.2 Non-standard residues in protein, DNA, RNA chains (i)

There are no non-standard protein/DNA/RNA residues in this entry.

## 6.3 Carbohydrates (i)

There are no monosaccharides in this entry.

## 6.4 Ligands (i)

In the following table, the Atoms column lists the number of modelled atoms in the group and the number defined in the chemical component dictionary. The B-factors column lists the minimum, median,  $95^{th}$  percentile and maximum values of B factors of atoms in the group. The column labelled 'Q< 0.9' lists the number of atoms with occupancy less than 0.9.

Mol	Type	Chain	Res	Atoms	RSCC	RSR	$\mathbf{B} ext{-}\mathbf{factors}(\mathbf{\mathring{A}}^2)$	Q < 0.9
2	GOA	A	401	5/5	0.94	0.10	9,10,12,12	0

## 6.5 Other polymers (i)

There are no such residues in this entry.

