

Full wwPDB X-ray Structure Validation Report (i)

Sep 12, 2023 – 04:24 PM EDT

PDB ID : 4NWN

Title : Computationally Designed Two-Component Self-Assembling Tetrahedral Cage

T32-28

Authors: McNamara, D.E.; King, N.P.; Bale, J.B.; Sheffler, W.; Baker, D.; Yeates, T.O.

Deposited on : 2013-12-06

Resolution : 4.50 Å(reported)

This is a Full wwPDB X-ray Structure Validation Report for a publicly released PDB entry.

We welcome your comments at *validation@mail.wwpdb.org*A user guide is available at

https://www.wwpdb.org/validation/2017/XrayValidationReportHelp with specific help available everywhere you see the (i) symbol.

The types of validation reports are described at http://www.wwpdb.org/validation/2017/FAQs#types.

The following versions of software and data (see references (1)) were used in the production of this report:

MolProbity : 4.02b-467

Xtriage (Phenix) : 1.13 EDS : 2.35.1

Percentile statistics : 20191225.v01 (using entries in the PDB archive December 25th 2019)

Refmac : 5.8.0158

CCP4 : 7.0.044 (Gargrove)

Ideal geometry (proteins) : Engh & Huber (2001) Ideal geometry (DNA, RNA) : Parkinson et al. (1996)

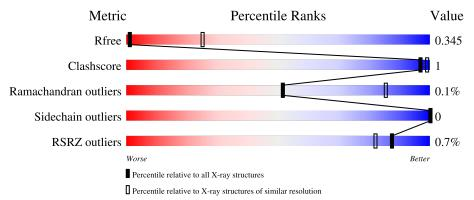
Validation Pipeline (wwPDB-VP) : 2.35.1

1 Overall quality at a glance (i)

The following experimental techniques were used to determine the structure: X-RAY DIFFRACTION

The reported resolution of this entry is 4.50 Å.

Percentile scores (ranging between 0-100) for global validation metrics of the entry are shown in the following graphic. The table shows the number of entries on which the scores are based.



Metric	Whole archive $(\# \mathrm{Entries})$	$\begin{array}{c} {\rm Similar\ resolution} \\ (\#{\rm Entries,\ resolution\ range(\mathring{A})}) \end{array}$
R_{free}	130704	1055 (5.20-3.80)
Clashscore	141614	1123 (5.20-3.80)
Ramachandran outliers	138981	1069 (5.20-3.80)
Sidechain outliers	138945	1050 (5.20-3.80)
RSRZ outliers	127900	1101 (5.30-3.70)

The table below summarises the geometric issues observed across the polymeric chains and their fit to the electron density. The red, orange, yellow and green segments of the lower bar indicate the fraction of residues that contain outliers for >=3, 2, 1 and 0 types of geometric quality criteria respectively. A grey segment represents the fraction of residues that are not modelled. The numeric value for each fraction is indicated below the corresponding segment, with a dot representing fractions <=5% The upper red bar (where present) indicates the fraction of residues that have poor fit to the electron density. The numeric value is given above the bar.

Mol	Chain	Length	Quality of chain	
1	A	192	95%	5%
1	С	192	95%	5%
1	Е	192	95%	• 5%
1	G	192	94%	• 5%
1	I	192	95%	5%



Continued from previous page...

Mol	Chain	Length	Quality of chain	
1	K	192	95%	• 5%
1	M	192	94%	• 6%
1	О	192	95%	5%
1	Q	192	95%	• 5%
1	S	192	94%	• 5%
1	U	192	95%	• 5%
1	W	192	94%	• 5%
2	В	159	97%	
2	D	159	95%	
2	F	159	94%	
2	Н	159	97%	
2	J	159	99%	
2	L	159	.% 	
2	N	159	96%	
2	Р	159	99%	
2	R	159	94%	
2	Т	159	93%	6% •
2	V	159	.% 9 6%	
2	X	159	.% 9 7%	



2 Entry composition (i)

There are 2 unique types of molecules in this entry. The entry contains 20307 atoms, of which 0 are hydrogens and 0 are deuteriums.

In the tables below, the ZeroOcc column contains the number of atoms modelled with zero occupancy, the AltConf column contains the number of residues with at least one atom in alternate conformation and the Trace column contains the number of residues modelled with at most 2 atoms.

• Molecule 1 is a protein called Uncharacterized protein.

Mol	Chain	Residues		Ato	ms		ZeroOcc	AltConf	Trace
1	A	182	Total	С	N	О	0	0	0
1	A	162	902	538	182	182	0	U	0
1	С	183	Total	С	N	О	0	0	0
1		100	906	540	183	183	0	0	0
1	Е	183	Total	С	N	О	0	0	0
1	15	100	906	540	183	183	0	U	0
1	G	183	Total	С	N	О	0	0	0
1	G	100	906	540	183	183		0	0
1	I	182	Total	С	N	О	0	0	0
1	1	162	902	538	182	182	U	U	
1	K	183	Total	С	N	О	0	0	0
1	IX	100	906	540	183	183	U	0	0
1	M	181	Total	С	N	O	0	0	0
1	IVI	101	897	535	181	181		0	0
1	О	182	Total	С	N	О	0	0	0
1		162	902	538	182	182		0	0
1	Q	183	Total	С	N	О	0	0	0
1	Q	100	906	540	183	183		0	0
1	S	183	Total	С	N	О	0	0	0
1	l D	100	906	540	183	183		0	0
1	U	183	Total	С	N	О	0	0	0
		100	906	540	183	183		U	
1	W	183	Total	С	N	О	0	0	0
1	VV	100	906	540	183	183		U	U

There are 240 discrepancies between the modelled and reference sequences:

Chain	Residue	Modelled	Actual	Comment	Reference
A	38	SER	CYS engineered mutat		UNP K8VQB8
A	114	LEU	ARG	engineered mutation	UNP K8VQB8
A	145	LEU	SER	engineered mutation	UNP K8VQB8
A	148	ALA	ASN	engineered mutation	UNP K8VQB8
A	149	ALA	ASN	engineered mutation	UNP K8VQB8



 $Continued\ from\ previous\ page...$

Chain	Residue	Modelled	Actual	Comment	Reference
A	152	ALA	THR	engineered mutation	UNP K8VQB8
A	153	THR	VAL	engineered mutation	UNP K8VQB8
A	156	LEU	GLU	engineered mutation	UNP K8VQB8
A	157	ALA	SER	engineered mutation	UNP K8VQB8
A	160	ALA	GLU	engineered mutation	UNP K8VQB8
A	167	ALA	ARG	engineered mutation	UNP K8VQB8
A	169	ILE	VAL	engineered mutation	UNP K8VQB8
A	185	LEU	-	expression tag	UNP K8VQB8
A	186	GLU	_	expression tag	UNP K8VQB8
A	187	HIS	-	expression tag	UNP K8VQB8
A	188	HIS	-	expression tag	UNP K8VQB8
A	189	HIS	-	expression tag	UNP K8VQB8
A	190	HIS	-	expression tag	UNP K8VQB8
A	191	HIS	-	expression tag	UNP K8VQB8
A	192	HIS	-	expression tag	UNP K8VQB8
С	38	SER	CYS	engineered mutation	UNP K8VQB8
С	114	LEU	ARG	engineered mutation	UNP K8VQB8
С	145	LEU	SER	engineered mutation	UNP K8VQB8
С	148	ALA	ASN	engineered mutation	UNP K8VQB8
С	149	ALA	ASN	engineered mutation	UNP K8VQB8
С	152	ALA	THR	engineered mutation	UNP K8VQB8
С	153	THR	VAL	engineered mutation	UNP K8VQB8
С	156	LEU	GLU	engineered mutation	UNP K8VQB8
С	157	ALA	SER	engineered mutation	UNP K8VQB8
С	160	ALA	GLU	engineered mutation	UNP K8VQB8
С	167	ALA	ARG	engineered mutation	UNP K8VQB8
С	169	ILE	VAL	engineered mutation	UNP K8VQB8
С	185	LEU	-	expression tag	UNP K8VQB8
С	186	GLU	-	expression tag	UNP K8VQB8
С	187	HIS	-	expression tag	UNP K8VQB8
C	188	HIS	-	expression tag	UNP K8VQB8
С	189	HIS	-	expression tag	UNP K8VQB8
C	190	HIS	-	expression tag	UNP K8VQB8
С	191	HIS	-	expression tag	UNP K8VQB8
C	192	HIS	-	expression tag	UNP K8VQB8
E	38	SER	CYS	engineered mutation	UNP K8VQB8
E	114	LEU	ARG	engineered mutation	UNP K8VQB8
E	145	LEU	SER	engineered mutation	UNP K8VQB8
E	148	ALA	ASN	engineered mutation	UNP K8VQB8
E	149	ALA	ASN	engineered mutation	UNP K8VQB8
E	152	ALA	THR	engineered mutation	UNP K8VQB8
Е	153	THR	VAL	engineered mutation	UNP K8VQB8



 $Continued\ from\ previous\ page...$

Chain	Residue	Modelled	Actual	Comment	Reference
Е	156	LEU	GLU	engineered mutation	UNP K8VQB8
Е	157	ALA	SER	engineered mutation	UNP K8VQB8
Е	160	ALA	GLU	engineered mutation	UNP K8VQB8
Е	167	ALA	ARG	engineered mutation	UNP K8VQB8
Е	169	ILE	VAL	engineered mutation	UNP K8VQB8
Е	185	LEU	-	expression tag	UNP K8VQB8
Е	186	GLU	-	expression tag	UNP K8VQB8
Е	187	HIS	-	expression tag	UNP K8VQB8
Е	188	HIS	-	expression tag	UNP K8VQB8
Е	189	HIS	-	expression tag	UNP K8VQB8
Е	190	HIS	-	expression tag	UNP K8VQB8
Е	191	HIS	-	expression tag	UNP K8VQB8
Е	192	HIS	-	expression tag	UNP K8VQB8
G	38	SER	CYS	engineered mutation	UNP K8VQB8
G	114	LEU	ARG	engineered mutation	UNP K8VQB8
G	145	LEU	SER	engineered mutation	UNP K8VQB8
G	148	ALA	ASN	engineered mutation	UNP K8VQB8
G	149	ALA	ASN	engineered mutation	UNP K8VQB8
G	152	ALA	THR	engineered mutation	UNP K8VQB8
G	153	THR	VAL	engineered mutation	UNP K8VQB8
G	156	LEU	GLU	engineered mutation	UNP K8VQB8
G	157	ALA	SER	engineered mutation	UNP K8VQB8
G	160	ALA	GLU	engineered mutation	UNP K8VQB8
G	167	ALA	ARG	engineered mutation	UNP K8VQB8
G	169	ILE	VAL	engineered mutation	UNP K8VQB8
G	185	LEU	-	expression tag	UNP K8VQB8
G	186	GLU	-	expression tag	UNP K8VQB8
G	187	HIS	-	expression tag	UNP K8VQB8
G	188	HIS	-	expression tag	UNP K8VQB8
G	189	HIS	-	expression tag	UNP K8VQB8
G	190	HIS	-	expression tag	UNP K8VQB8
G	191	HIS	-	expression tag	UNP K8VQB8
G	192	HIS	-	expression tag	UNP K8VQB8
I	38	SER	CYS	engineered mutation	UNP K8VQB8
I	114	LEU	ARG	engineered mutation	UNP K8VQB8
I	145	LEU	SER	engineered mutation	UNP K8VQB8
I	148	ALA	ASN	engineered mutation	UNP K8VQB8
I	149	ALA	ASN	engineered mutation	UNP K8VQB8
I	152	ALA	THR	engineered mutation	UNP K8VQB8
I	153	THR	VAL	engineered mutation	UNP K8VQB8
I	156	LEU	GLU	engineered mutation	UNP K8VQB8
I	157	ALA	SER	engineered mutation	UNP K8VQB8



 $Continued\ from\ previous\ page...$

Chain	Residue	Modelled Modelled	Actual	Comment	Reference
I	160	ALA	GLU	engineered mutation	UNP K8VQB8
I	167	ALA	ARG	engineered mutation	UNP K8VQB8
I	169	ILE	VAL	engineered mutation	UNP K8VQB8
I	185	LEU	-	expression tag	UNP K8VQB8
I	186	GLU	-	expression tag	UNP K8VQB8
I	187	HIS	-	expression tag	UNP K8VQB8
I	188	HIS	-	expression tag	UNP K8VQB8
I	189	HIS	-	expression tag	UNP K8VQB8
I	190	HIS	-	expression tag	UNP K8VQB8
I	191	HIS	-	expression tag	UNP K8VQB8
I	192	HIS	-	expression tag	UNP K8VQB8
K	38	SER	CYS	engineered mutation	UNP K8VQB8
K	114	LEU	ARG	engineered mutation	UNP K8VQB8
K	145	LEU	SER	engineered mutation	UNP K8VQB8
K	148	ALA	ASN	engineered mutation	UNP K8VQB8
K	149	ALA	ASN	engineered mutation	UNP K8VQB8
K	152	ALA	THR	engineered mutation	UNP K8VQB8
K	153	THR	VAL	engineered mutation	UNP K8VQB8
K	156	LEU	GLU	engineered mutation	UNP K8VQB8
K	157	ALA	SER	engineered mutation	UNP K8VQB8
K	160	ALA	GLU	engineered mutation	UNP K8VQB8
K	167	ALA	ARG	engineered mutation	UNP K8VQB8
K	169	ILE	VAL	engineered mutation	UNP K8VQB8
K	185	LEU	-	expression tag	UNP K8VQB8
K	186	GLU	-	expression tag	UNP K8VQB8
K	187	HIS	_	expression tag	UNP K8VQB8
K	188	HIS	-	expression tag	UNP K8VQB8
K	189	HIS	-	expression tag	UNP K8VQB8
K	190	HIS	-	expression tag	UNP K8VQB8
K	191	HIS	-	expression tag	UNP K8VQB8
K	192	HIS	-	expression tag	UNP K8VQB8
M	38	SER	CYS	engineered mutation	UNP K8VQB8
M	114	LEU	ARG	engineered mutation	UNP K8VQB8
M	145	LEU	SER	engineered mutation	UNP K8VQB8
M	148	ALA	ASN	engineered mutation	UNP K8VQB8
M	149	ALA	ASN	engineered mutation	UNP K8VQB8
M	152	ALA	THR	engineered mutation	UNP K8VQB8
M	153	THR	VAL	engineered mutation	UNP K8VQB8
M	156	LEU	GLU	engineered mutation	UNP K8VQB8
M	157	ALA	SER	engineered mutation	UNP K8VQB8
M	160	ALA	GLU	engineered mutation	UNP K8VQB8
M	167	ALA	ARG	engineered mutation	UNP K8VQB8



 $Continued\ from\ previous\ page...$

Chain	Residue	Modelled	Actual	Comment	Reference
M	169	ILE	VAL	engineered mutation	UNP K8VQB8
M	185	LEU	-	expression tag	UNP K8VQB8
M	186	GLU	-	expression tag	UNP K8VQB8
M	187	HIS	-	expression tag	UNP K8VQB8
M	188	HIS	-	expression tag	UNP K8VQB8
M	189	HIS	_	expression tag	UNP K8VQB8
M	190	HIS	-	expression tag	UNP K8VQB8
M	191	HIS	-	expression tag	UNP K8VQB8
M	192	HIS	-	expression tag	UNP K8VQB8
О	38	SER	CYS	engineered mutation	UNP K8VQB8
О	114	LEU	ARG	engineered mutation	UNP K8VQB8
О	145	LEU	SER	engineered mutation	UNP K8VQB8
О	148	ALA	ASN	engineered mutation	UNP K8VQB8
О	149	ALA	ASN	engineered mutation	UNP K8VQB8
О	152	ALA	THR	engineered mutation	UNP K8VQB8
О	153	THR	VAL	engineered mutation	UNP K8VQB8
О	156	LEU	GLU	engineered mutation	UNP K8VQB8
О	157	ALA	SER	engineered mutation	UNP K8VQB8
О	160	ALA	GLU	engineered mutation	UNP K8VQB8
О	167	ALA	ARG	engineered mutation	UNP K8VQB8
О	169	ILE	VAL	engineered mutation	UNP K8VQB8
О	185	LEU	-	expression tag	UNP K8VQB8
О	186	GLU	-	expression tag	UNP K8VQB8
О	187	HIS	-	expression tag	UNP K8VQB8
О	188	HIS	-	expression tag	UNP K8VQB8
О	189	HIS	-	expression tag	UNP K8VQB8
О	190	HIS	-	expression tag	UNP K8VQB8
О	191	HIS	-	expression tag	UNP K8VQB8
О	192	HIS	-	expression tag	UNP K8VQB8
Q	38	SER	CYS	engineered mutation	UNP K8VQB8
Q	114	LEU	ARG	engineered mutation	UNP K8VQB8
Q	145	LEU	SER	engineered mutation	UNP K8VQB8
Q	148	ALA	ASN	engineered mutation	UNP K8VQB8
Q	149	ALA	ASN	engineered mutation	UNP K8VQB8
Q	152	ALA	THR	engineered mutation	UNP K8VQB8
Q	153	THR	VAL	engineered mutation	UNP K8VQB8
Q	156	LEU	GLU	engineered mutation	UNP K8VQB8
Q	157	ALA	SER	engineered mutation	UNP K8VQB8
Q	160	ALA	GLU	engineered mutation	UNP K8VQB8
Q	167	ALA	ARG	engineered mutation	UNP K8VQB8
Q	169	ILE	VAL	engineered mutation	UNP K8VQB8
Q	185	LEU	-	expression tag	UNP K8VQB8



 $Continued\ from\ previous\ page...$

Chain	Residue	Modelled Modelled	Actual	Comment	Reference
Q	186	GLU	-	expression tag	UNP K8VQB8
Q	187	HIS	-	expression tag	UNP K8VQB8
Q	188	HIS	-	expression tag	UNP K8VQB8
Q	189	HIS	-	expression tag	UNP K8VQB8
Q	190	HIS	-	expression tag	UNP K8VQB8
Q	191	HIS	_	expression tag	UNP K8VQB8
Q	192	HIS	-	expression tag	UNP K8VQB8
S	38	SER	CYS	engineered mutation	UNP K8VQB8
S	114	LEU	ARG	engineered mutation	UNP K8VQB8
S	145	LEU	SER	engineered mutation	UNP K8VQB8
S	148	ALA	ASN	engineered mutation	UNP K8VQB8
S	149	ALA	ASN	engineered mutation	UNP K8VQB8
S	152	ALA	THR	engineered mutation	UNP K8VQB8
S	153	THR	VAL	engineered mutation	UNP K8VQB8
S	156	LEU	GLU	engineered mutation	UNP K8VQB8
S	157	ALA	SER	engineered mutation	UNP K8VQB8
S	160	ALA	GLU	engineered mutation	UNP K8VQB8
S	167	ALA	ARG	engineered mutation	UNP K8VQB8
S	169	ILE	VAL	engineered mutation	UNP K8VQB8
S	185	LEU	-	expression tag	UNP K8VQB8
S	186	GLU	-	expression tag	UNP K8VQB8
S	187	HIS	-	expression tag	UNP K8VQB8
S	188	HIS	_	expression tag	UNP K8VQB8
S	189	HIS	-	expression tag	UNP K8VQB8
S	190	HIS	-	expression tag	UNP K8VQB8
S	191	HIS	_	expression tag	UNP K8VQB8
S	192	HIS	-	expression tag	UNP K8VQB8
U	38	SER	CYS	engineered mutation	UNP K8VQB8
U	114	LEU	ARG	engineered mutation	UNP K8VQB8
U	145	LEU	SER	engineered mutation	UNP K8VQB8
U	148	ALA	ASN	engineered mutation	UNP K8VQB8
U	149	ALA	ASN	engineered mutation	UNP K8VQB8
U	152	ALA	THR	engineered mutation	UNP K8VQB8
U	153	THR	VAL	engineered mutation	UNP K8VQB8
U	156	LEU	GLU	engineered mutation	UNP K8VQB8
U	157	ALA	SER	engineered mutation	UNP K8VQB8
U	160	ALA	GLU	engineered mutation	UNP K8VQB8
U	167	ALA	ARG	engineered mutation	UNP K8VQB8
U	169	ILE	VAL	engineered mutation	UNP K8VQB8
U	185	LEU	-	expression tag	UNP K8VQB8
U	186	GLU	-	expression tag	UNP K8VQB8
U	187	HIS	-	expression tag	UNP K8VQB8

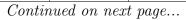


 $Continued\ from\ previous\ page...$

Chain	Residue	Modelled	Actual	Comment	Reference
U	188	HIS	-	expression tag	UNP K8VQB8
U	189	HIS	-	expression tag	UNP K8VQB8
U	190	HIS	-	expression tag	UNP K8VQB8
U	191	HIS	-	expression tag	UNP K8VQB8
U	192	HIS	-	expression tag	UNP K8VQB8
W	38	SER	CYS	engineered mutation	UNP K8VQB8
W	114	LEU	ARG	engineered mutation	UNP K8VQB8
W	145	LEU	SER	engineered mutation	UNP K8VQB8
W	148	ALA	ASN	engineered mutation	UNP K8VQB8
W	149	ALA	ASN	engineered mutation	UNP K8VQB8
W	152	ALA	THR	engineered mutation	UNP K8VQB8
W	153	THR	VAL	engineered mutation	UNP K8VQB8
W	156	LEU	GLU	engineered mutation	UNP K8VQB8
W	157	ALA	SER	engineered mutation	UNP K8VQB8
W	160	ALA	GLU	engineered mutation	UNP K8VQB8
W	167	ALA	ARG	engineered mutation	UNP K8VQB8
W	169	ILE	VAL	engineered mutation	UNP K8VQB8
W	185	LEU	-	expression tag	UNP K8VQB8
W	186	GLU	-	expression tag	UNP K8VQB8
W	187	HIS	=	expression tag	UNP K8VQB8
W	188	HIS	-	expression tag	UNP K8VQB8
W	189	HIS	-	expression tag	UNP K8VQB8
W	190	HIS	-	expression tag	UNP K8VQB8
W	191	HIS	=	expression tag	UNP K8VQB8
W	192	HIS	-	expression tag	UNP K8VQB8

• Molecule 2 is a protein called Propanediol utilization: polyhedral bodies pduT.

Mol	Chain	Residues		Ato	ms		ZeroOcc	AltConf	Trace
2	В	157	Total	С	N	О	0	0	0
	2 D	157	790	476	157	157	0	U	U
2	D	157	Total	С	N	O	0	0	0
	D	157	790	476	157	157	0	U	U
2	F	157	Total	С	N	О	0	0	0
2	I.	157	790	476	157	157		0	U
2	Н	157	Total	С	N	О	0	0	0
2	11	157	790	476	157	157		0	U
2	J	157	Total	С	N	О	0	0	0
	J	107	790	476	157	157	U	U	U
2	L	157	Total	С	N	О	0	0	0
2		197	790	476	157	157		0	U
2	N 157	Total	С	N	О	0	0	0	
$\begin{array}{ c c c c c c c c c c c c c c c c c c c$	157	790	476	157	157		0	0	





Continued from previous page...

Mol	Chain	Residues	Atoms			ZeroOcc	AltConf	Trace	
2	Р	157	Total	С	N	О	0	0	0
2	Г	197	766	452	157	157	0	0	0
2	R	157	Total	С	N	О	0	0	0
	π	157	790	476	157	157	0	0	0
2	Т	T 157	Total	С	N	О	0	0	0
	1	157	790	476	157	157	0	U	0
2	V	157	Total	С	N	О	0	0	0
	v	157	790	476	157	157	0	0	0
2	2 X	157	Total	С	N	О	0	0	0
	Λ	X 157	790	476	157	157		U	0

There are 132 discrepancies between the modelled and reference sequences:

Chain	Residue	Modelled	Actual	Comment	Reference
В	1	MET	-	expression tag	UNP A1W1R1
В	71	ALA	GLU	engineered mutation	UNP A1W1R1
В	73	ALA	LYS	engineered mutation	UNP A1W1R1
В	75	ALA	THR	engineered mutation	UNP A1W1R1
В	82	THR	ARG	engineered mutation	UNP A1W1R1
В	114	THR	ASN	engineered mutation	UNP A1W1R1
В	116	ALA	GLU	engineered mutation	UNP A1W1R1
В	120	LEU	TYR	engineered mutation	UNP A1W1R1
В	147	VAL	LYS	engineered mutation	UNP A1W1R1
В	149	THR	ASP	engineered mutation	UNP A1W1R1
В	151	PHE	LYS	engineered mutation	UNP A1W1R1
D	1	MET	-	expression tag	UNP A1W1R1
D	71	ALA	GLU	engineered mutation	UNP A1W1R1
D	73	ALA	LYS	engineered mutation	UNP A1W1R1
D	75	ALA	THR	engineered mutation	UNP A1W1R1
D	82	THR	ARG	engineered mutation	UNP A1W1R1
D	114	THR	ASN	engineered mutation	UNP A1W1R1
D	116	ALA	GLU	engineered mutation	UNP A1W1R1
D	120	LEU	TYR	engineered mutation	UNP A1W1R1
D	147	VAL	LYS	engineered mutation	UNP A1W1R1
D	149	THR	ASP	engineered mutation	UNP A1W1R1
D	151	PHE	LYS	engineered mutation	UNP A1W1R1
F	1	MET	_	expression tag	UNP A1W1R1
F	71	ALA	GLU	engineered mutation	UNP A1W1R1
F	73	ALA	LYS	engineered mutation	UNP A1W1R1
F	75	ALA	THR	engineered mutation	UNP A1W1R1
F	82	THR	ARG	engineered mutation	UNP A1W1R1
F	114	THR	ASN	engineered mutation	UNP A1W1R1
F	116	ALA	GLU	engineered mutation	UNP A1W1R1
				0	d on nert mage



 $Continued\ from\ previous\ page...$

Chain	Residue	Modelled Modelled	Actual	Comment	Reference
F	120	LEU	TYR	engineered mutation	UNP A1W1R1
F	147	VAL	LYS	engineered mutation	UNP A1W1R1
F	149	THR	ASP	engineered mutation	UNP A1W1R1
F	151	PHE	LYS	engineered mutation	UNP A1W1R1
Н	1	MET	-	expression tag	UNP A1W1R1
Н	71	ALA	GLU	engineered mutation	UNP A1W1R1
Н	73	ALA	LYS	engineered mutation	UNP A1W1R1
Н	75	ALA	THR	engineered mutation	UNP A1W1R1
Н	82	THR	ARG	engineered mutation	UNP A1W1R1
Н	114	THR	ASN	engineered mutation	UNP A1W1R1
Н	116	ALA	GLU	engineered mutation	UNP A1W1R1
Н	120	LEU	TYR	engineered mutation	UNP A1W1R1
Н	147	VAL	LYS	engineered mutation	UNP A1W1R1
Н	149	THR	ASP	engineered mutation	UNP A1W1R1
Н	151	PHE	LYS	engineered mutation	UNP A1W1R1
J	1	MET	-	expression tag	UNP A1W1R1
J	71	ALA	GLU	engineered mutation	UNP A1W1R1
J	73	ALA	LYS	engineered mutation	UNP A1W1R1
J	75	ALA	THR	engineered mutation	UNP A1W1R1
J	82	THR	ARG	engineered mutation	UNP A1W1R1
J	114	THR	ASN	engineered mutation	UNP A1W1R1
J	116	ALA	GLU	engineered mutation	UNP A1W1R1
J	120	LEU	TYR	engineered mutation	UNP A1W1R1
J	147	VAL	LYS	engineered mutation	UNP A1W1R1
J	149	THR	ASP	engineered mutation	UNP A1W1R1
J	151	PHE	LYS	engineered mutation	UNP A1W1R1
L	1	MET	-	expression tag	UNP A1W1R1
L	71	ALA	GLU	engineered mutation	UNP A1W1R1
L	73	ALA	LYS	engineered mutation	UNP A1W1R1
L	75	ALA	THR	engineered mutation	UNP A1W1R1
L	82	THR	ARG	engineered mutation	UNP A1W1R1
L	114	THR	ASN	engineered mutation	UNP A1W1R1
L	116	ALA	GLU	engineered mutation	UNP A1W1R1
L	120	LEU	TYR	engineered mutation	UNP A1W1R1
L	147	VAL	LYS	engineered mutation	UNP A1W1R1
L	149	THR	ASP	engineered mutation	UNP A1W1R1
L	151	PHE	LYS	engineered mutation	UNP A1W1R1
N	1	MET	-	expression tag	UNP A1W1R1
N	71	ALA	GLU	engineered mutation	UNP A1W1R1
N	73	ALA	LYS	engineered mutation	UNP A1W1R1
N	75	ALA	THR	engineered mutation	UNP A1W1R1
N	82	THR	ARG	engineered mutation	UNP A1W1R1



 $Continued\ from\ previous\ page...$

Chain	Residue	Modelled Modelled	Actual	Comment	Reference
N	114	THR	ASN	engineered mutation	UNP A1W1R1
N	116	ALA	GLU	engineered mutation	UNP A1W1R1
N	120	LEU	TYR	engineered mutation	UNP A1W1R1
N	147	VAL	LYS	engineered mutation	UNP A1W1R1
N	149	THR	ASP	engineered mutation	UNP A1W1R1
N	151	PHE	LYS	engineered mutation	UNP A1W1R1
Р	1	MET	-	expression tag	UNP A1W1R1
Р	71	ALA	GLU	engineered mutation	UNP A1W1R1
Р	73	ALA	LYS	engineered mutation	UNP A1W1R1
Р	75	ALA	THR	engineered mutation	UNP A1W1R1
Р	82	THR	ARG	engineered mutation	UNP A1W1R1
Р	114	THR	ASN	engineered mutation	UNP A1W1R1
Р	116	ALA	GLU	engineered mutation	UNP A1W1R1
Р	120	LEU	TYR	engineered mutation	UNP A1W1R1
Р	147	VAL	LYS	engineered mutation	UNP A1W1R1
Р	149	THR	ASP	engineered mutation	UNP A1W1R1
Р	151	PHE	LYS	engineered mutation	UNP A1W1R1
R	1	MET	-	expression tag	UNP A1W1R1
R	71	ALA	GLU	engineered mutation	UNP A1W1R1
R	73	ALA	LYS	engineered mutation	UNP A1W1R1
R	75	ALA	THR	engineered mutation	UNP A1W1R1
R	82	THR	ARG	engineered mutation	UNP A1W1R1
R	114	THR	ASN	engineered mutation	UNP A1W1R1
R	116	ALA	GLU	engineered mutation	UNP A1W1R1
R	120	LEU	TYR	engineered mutation	UNP A1W1R1
R	147	VAL	LYS	engineered mutation	UNP A1W1R1
R	149	THR	ASP	engineered mutation	UNP A1W1R1
R	151	PHE	LYS	engineered mutation	UNP A1W1R1
Т	1	MET	-	expression tag	UNP A1W1R1
Т	71	ALA	GLU	engineered mutation	UNP A1W1R1
Т	73	ALA	LYS	engineered mutation	UNP A1W1R1
Т	75	ALA	THR	engineered mutation	UNP A1W1R1
Т	82	THR	ARG	engineered mutation	UNP A1W1R1
Т	114	THR	ASN	engineered mutation	UNP A1W1R1
Т	116	ALA	GLU	engineered mutation	UNP A1W1R1
Т	120	LEU	TYR	engineered mutation	UNP A1W1R1
Т	147	VAL	LYS	engineered mutation	UNP A1W1R1
Т	149	THR	ASP	engineered mutation	UNP A1W1R1
Т	151	PHE	LYS	engineered mutation	UNP A1W1R1
V	1	MET	-	expression tag	UNP A1W1R1
V	71	ALA	GLU	engineered mutation	UNP A1W1R1
V	73	ALA	LYS	engineered mutation	UNP A1W1R1



Continued from previous page...

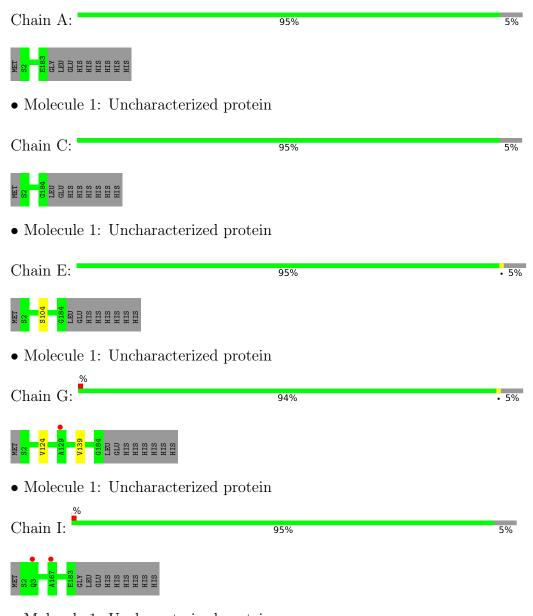
Chain	Residue	Modelled	Actual	Comment	Reference
V	75	ALA	THR	engineered mutation	UNP A1W1R1
V	82	THR	ARG	engineered mutation	UNP A1W1R1
V	114	THR	ASN	engineered mutation	UNP A1W1R1
V	116	ALA	GLU	engineered mutation	UNP A1W1R1
V	120	LEU	TYR	engineered mutation	UNP A1W1R1
V	147	VAL	LYS	engineered mutation	UNP A1W1R1
V	149	THR	ASP	engineered mutation	UNP A1W1R1
V	151	PHE	LYS	engineered mutation	UNP A1W1R1
X	1	MET	-	expression tag	UNP A1W1R1
X	71	ALA	GLU	engineered mutation	UNP A1W1R1
X	73	ALA	LYS	engineered mutation	UNP A1W1R1
X	75	ALA	THR	engineered mutation	UNP A1W1R1
X	82	THR	ARG	engineered mutation	UNP A1W1R1
X	114	THR	ASN	engineered mutation	UNP A1W1R1
X	116	ALA	GLU	engineered mutation	UNP A1W1R1
X	120	LEU	TYR	engineered mutation	UNP A1W1R1
X	147	VAL	LYS	engineered mutation	UNP A1W1R1
X	149	THR	ASP	engineered mutation	UNP A1W1R1
X	151	PHE	LYS	engineered mutation	UNP A1W1R1



3 Residue-property plots (i)

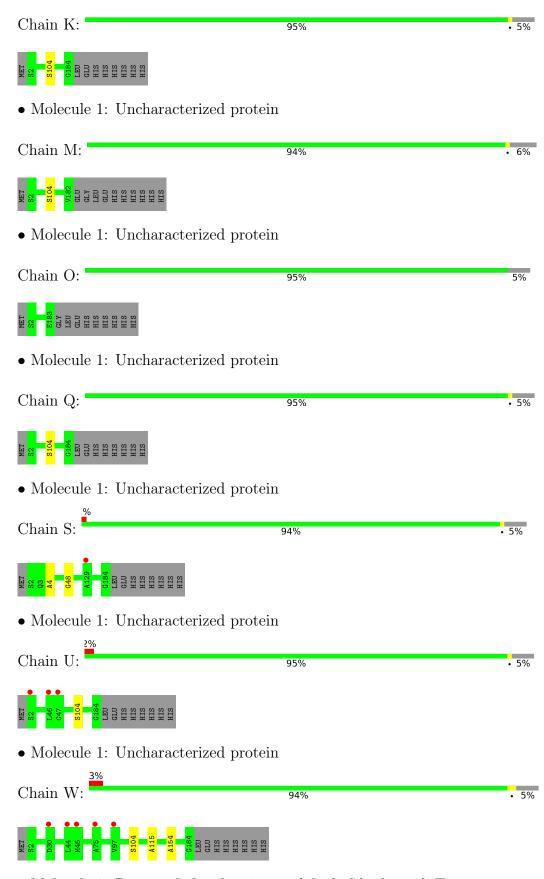
These plots are drawn for all protein, RNA, DNA and oligosaccharide chains in the entry. The first graphic for a chain summarises the proportions of the various outlier classes displayed in the second graphic. The second graphic shows the sequence view annotated by issues in geometry and electron density. Residues are color-coded according to the number of geometric quality criteria for which they contain at least one outlier: green = 0, yellow = 1, orange = 2 and red = 3 or more. A red dot above a residue indicates a poor fit to the electron density (RSRZ > 2). Stretches of 2 or more consecutive residues without any outlier are shown as a green connector. Residues present in the sample, but not in the model, are shown in grey.

• Molecule 1: Uncharacterized protein



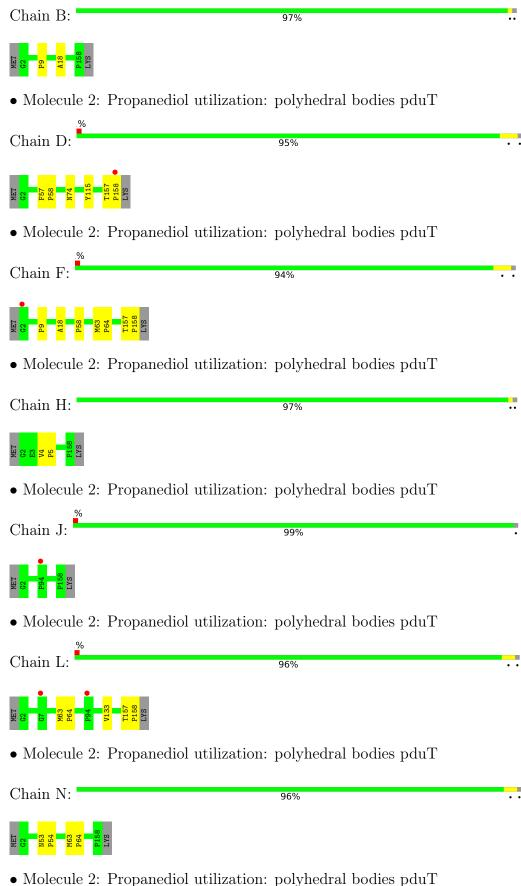
• Molecule 1: Uncharacterized protein



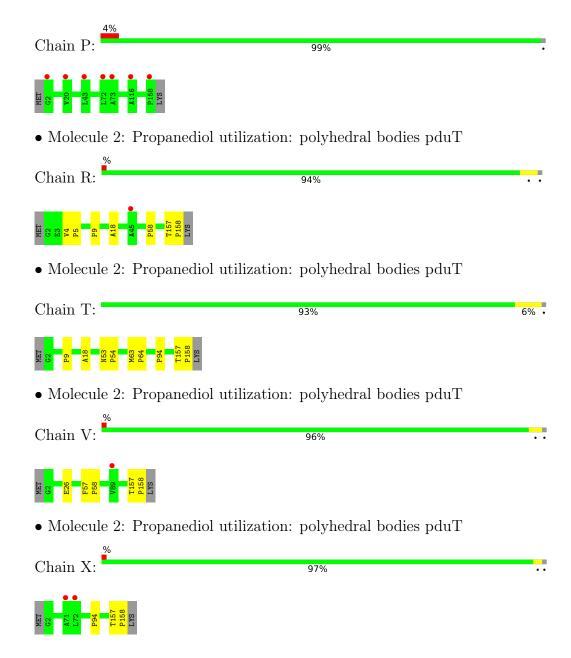


• Molecule 2: Propanediol utilization: polyhedral bodies pduT











4 Data and refinement statistics (i)

Property	Value	Source
Space group	P 31 2 1	Depositor
Cell constants	246.01Å 246.01Å 290.94Å	Donositon
a, b, c, α , β , γ	90.00° 90.00° 120.00°	Depositor
Resolution (Å)	93.93 - 4.50	Depositor
Resolution (A)	93.93 - 4.50	EDS
% Data completeness	98.3 (93.93-4.50)	Depositor
(in resolution range)	98.3 (93.93-4.50)	EDS
R_{merge}	0.14	Depositor
R_{sym}	(Not available)	Depositor
$< I/\sigma(I) > 1$	2.15 (at 4.47Å)	Xtriage
Refinement program	PHENIX 1.8.4_1496	Depositor
Ρ. Р.	0.297 , 0.343	Depositor
R, R_{free}	0.306 , 0.345	DCC
R_{free} test set	5982 reflections (10.00%)	wwPDB-VP
Wilson B-factor (Å ²)	184.0	Xtriage
Anisotropy	0.114	Xtriage
Bulk solvent $k_{sol}(e/Å^3)$, $B_{sol}(Å^2)$	0.25, 999.0	EDS
L-test for twinning ²	$< L > = 0.42, < L^2> = 0.24$	Xtriage
Estimated twinning fraction	0.055 for -h,-k,l	Xtriage
F_o, F_c correlation	0.86	EDS
Total number of atoms	20307	wwPDB-VP
Average B, all atoms (Å ²)	216.0	wwPDB-VP

Xtriage's analysis on translational NCS is as follows: The largest off-origin peak in the Patterson function is 2.04% of the height of the origin peak. No significant pseudotranslation is detected.

²Theoretical values of <|L|>, $<L^2>$ for acentric reflections are 0.5, 0.333 respectively for untwinned datasets, and 0.375, 0.2 for perfectly twinned datasets.



¹Intensities estimated from amplitudes.

5 Model quality (i)

5.1 Standard geometry (i)

The Z score for a bond length (or angle) is the number of standard deviations the observed value is removed from the expected value. A bond length (or angle) with |Z| > 5 is considered an outlier worth inspection. RMSZ is the root-mean-square of all Z scores of the bond lengths (or angles).

Mol	Chain	Bond	lengths	Bond angles		
MIOI	Chain	RMSZ	# Z > 5	RMSZ	# Z > 5	
1	A	0.19	0/906	0.38	0/1260	
1	С	0.19	0/910	0.38	0/1265	
1	Е	0.19	0/910	0.38	0/1265	
1	G	0.18	0/910	0.37	0/1265	
1	I	0.18	0/906	0.38	0/1260	
1	K	0.18	0/910	0.38	0/1265	
1	M	0.18	0/901	0.37	0/1253	
1	О	0.18	0/906	0.37	0/1260	
1	Q	0.18	0/910	0.38	0/1265	
1	S	0.18	0/910	0.38	0/1265	
1	U	0.18	0/910	0.37	0/1265	
1	W	0.18	0/910	0.38	0/1265	
2	В	0.19	0/801	0.36	0/1118	
2	D	0.19	0/801	0.36	0/1118	
2	F	0.19	0/801	0.37	0/1118	
2	Н	0.19	0/801	0.36	0/1118	
2	J	0.19	0/801	0.37	0/1118	
2	L	0.19	0/801	0.36	0/1118	
2	N	0.19	0/801	0.37	0/1118	
2	Р	0.18	0/765	0.34	0/1058	
2	R	0.19	0/801	0.36	0/1118	
2	Т	0.19	0/801	0.36	0/1118	
2	V	0.19	0/801	0.36	0/1118	
2	X	0.19	0/801	0.36	0/1118	
All	All	0.19	0/20475	0.37	0/28509	

There are no bond length outliers.

There are no bond angle outliers.

There are no chirality outliers.

There are no planarity outliers.



5.2 Too-close contacts (i)

In the following table, the Non-H and H(model) columns list the number of non-hydrogen atoms and hydrogen atoms in the chain respectively. The H(added) column lists the number of hydrogen atoms added and optimized by MolProbity. The Clashes column lists the number of clashes within the asymmetric unit, whereas Symm-Clashes lists symmetry-related clashes.

Mol	Chain	Non-H	H(model)	H(added)	Clashes	Symm-Clashes
1	A	902	0	487	0	0
1	С	906	0	490	0	0
1	Е	906	0	490	0	0
1	G	906	0	490	1	0
1	I	902	0	487	0	0
1	K	906	0	490	0	0
1	M	897	0	485	0	0
1	O	902	0	487	0	0
1	Q	906	0	490	0	0
1	S	906	0	490	1	0
1	U	906	0	490	0	0
1	W	906	0	490	1	0
2	В	790	0	440	1	0
2	D	790	0	440	3	0
2	F	790	0	440	4	0
2	Н	790	0	440	1	0
2	J	790	0	440	0	0
2	L	790	0	440	3	0
2	N	790	0	440	2	0
2	Р	766	0	368	0	0
2	R	790	0	440	4	0
2	Т	790	0	440	5	0
2	V	790	0	440	3	0
2	X	790	0	440	2	0
All	All	20307	0	11074	28	0

The all-atom clashscore is defined as the number of clashes found per 1000 atoms (including hydrogen atoms). The all-atom clashscore for this structure is 1.

All (28) close contacts within the same asymmetric unit are listed below, sorted by their clash magnitude.

Atom-1	Atom-2	$\begin{array}{c} \text{Interatomic} \\ \text{distance (Å)} \end{array}$	$\begin{array}{c} \text{Clash} \\ \text{overlap } (\text{\AA}) \end{array}$
2:T:9:PRO:HB3	2:T:18:ALA:HB2	1.96	0.48
2:B:9:PRO:HB3	2:B:18:ALA:HB2	1.95	0.47
2:F:58:PRO:HD3	2:T:94:PRO:HD3	1.95	0.47



Continued from previous page...

A 1 1		Interatomic	Clash
Atom-1	Atom-2	${\rm distance}(\mathring{\rm A})$	overlap (Å)
1:G:124:VAL:N	1:G:139:VAL:O	2.43	0.47
2:R:157:THR:HA	2:R:158:PRO:HD3	1.81	0.46
2:F:9:PRO:HB3	2:F:18:ALA:HB2	1.97	0.46
1:W:115:ALA:HB2	1:W:154:ALA:HB2	1.98	0.46
2:D:74:ASN:HA	2:D:115:TYR:HA	1.98	0.45
2:V:157:THR:HA	2:V:158:PRO:HD3	1.81	0.44
2:F:63:MET:HA	2:F:64:PRO:HD3	1.83	0.44
2:F:157:THR:HA	2:F:158:PRO:HD3	1.81	0.44
2:H:4:VAL:HA	2:H:5:PRO:HD3	1.88	0.44
2:L:133:VAL:N	2:V:26:GLU:O	2.49	0.44
2:D:157:THR:HA	2:D:158:PRO:HD3	1.81	0.44
2:N:63:MET:HA	2:N:64:PRO:HD3	1.86	0.44
2:T:157:THR:HA	2:T:158:PRO:HD3	1.82	0.43
2:R:4:VAL:HA	2:R:5:PRO:HD3	1.89	0.43
2:R:58:PRO:HD3	2:X:94:PRO:HD3	2.01	0.43
2:V:57:PHE:HA	2:V:58:PRO:HD3	1.90	0.43
2:X:157:THR:HA	2:X:158:PRO:HD3	1.81	0.42
2:N:53:ASN:HA	2:N:54:PRO:HD3	1.93	0.41
2:R:9:PRO:HB3	2:R:18:ALA:HB2	2.02	0.41
2:D:57:PHE:HA	2:D:58:PRO:HD3	1.88	0.41
2:L:157:THR:HA	2:L:158:PRO:HD3	1.81	0.41
2:T:63:MET:HA	2:T:64:PRO:HD3	1.84	0.41
2:L:63:MET:HA	2:L:64:PRO:HD3	1.83	0.41
2:T:53:ASN:HA	2:T:54:PRO:HD3	1.93	0.41
1:S:4:ALA:N	1:S:48:GLY:O	2.48	0.40

There are no symmetry-related clashes.

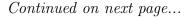
5.3 Torsion angles (i)

5.3.1 Protein backbone (i)

In the following table, the Percentiles column shows the percent Ramachandran outliers of the chain as a percentile score with respect to all X-ray entries followed by that with respect to entries of similar resolution.

The Analysed column shows the number of residues for which the backbone conformation was analysed, and the total number of residues.

Mol	Chain	Analysed	nalysed Favoured Allow		Outliers	Percentiles
1	A	180/192 (94%)	176 (98%)	4 (2%)	0	100 100





Continued from previous page...

Mol	Chain	Analysed	Favoured	Allowed	Outliers	Perce	ntiles
1	С	181/192 (94%)	175 (97%)	6 (3%)	0	100	100
1	E	181/192 (94%)	175 (97%)	5 (3%)	1 (1%)	25	65
1	G	181/192 (94%)	175 (97%)	6 (3%)	0	100	100
1	I	180/192 (94%)	175 (97%)	5 (3%)	0	100	100
1	K	181/192 (94%)	176 (97%)	4 (2%)	1 (1%)	25	65
1	M	179/192 (93%)	173 (97%)	5 (3%)	1 (1%)	25	65
1	О	180/192 (94%)	174 (97%)	6 (3%)	0	100	100
1	Q	181/192 (94%)	175 (97%)	5 (3%)	1 (1%)	25	65
1	S	181/192 (94%)	175 (97%)	6 (3%)	0	100	100
1	U	181/192 (94%)	175 (97%)	5 (3%)	1 (1%)	25	65
1	W	181/192 (94%)	176 (97%)	4 (2%)	1 (1%)	25	65
2	В	155/159 (98%)	152 (98%)	3 (2%)	0	100	100
2	D	155/159 (98%)	152 (98%)	3 (2%)	0	100	100
2	F	155/159 (98%)	152 (98%)	3 (2%)	0	100	100
2	Н	155/159 (98%)	152 (98%)	3 (2%)	0	100	100
2	J	155/159 (98%)	152 (98%)	3 (2%)	0	100	100
2	L	155/159 (98%)	152 (98%)	3 (2%)	0	100	100
2	N	155/159 (98%)	152 (98%)	3 (2%)	0	100	100
2	Р	155/159 (98%)	152 (98%)	3 (2%)	0	100	100
2	R	155/159 (98%)	152 (98%)	3 (2%)	0	100	100
2	Т	155/159 (98%)	152 (98%)	3 (2%)	0	100	100
2	V	155/159 (98%)	152 (98%)	3 (2%)	0	100	100
2	X	155/159 (98%)	152 (98%)	3 (2%)	0	100	100
All	All	4027/4212 (96%)	3924 (97%)	97 (2%)	6 (0%)	51	85

All (6) Ramachandran outliers are listed below:

Mol	Chain	Res	Type
1	K	104	SER
1	Ε	104	SER
1	M	104	SER
1	Q	104	SER
1	U	104	SER
1	W	104	SER



5.3.2 Protein sidechains (i)

In the following table, the Percentiles column shows the percent sidechain outliers of the chain as a percentile score with respect to all X-ray entries followed by that with respect to entries of similar resolution.

The Analysed column shows the number of residues for which the sidechain conformation was analysed, and the total number of residues.

Mol	Chain	Analysed	Rotameric	Outliers	Percentiles	
1	A	5/146 (3%)	5 (100%)	0	100	100
1	\mathbf{C}	5/146 (3%)	5 (100%)	0	100	100
1	${ m E}$	5/146 (3%)	5 (100%)	0	100	100
1	G	5/146 (3%)	5 (100%)	0	100	100
1	I	5/146 (3%)	5 (100%)	0	100	100
1	K	5/146 (3%)	5 (100%)	0	100	100
1	M	5/146 (3%)	5 (100%)	0	100	100
1	O	5/146 (3%)	5 (100%)	0	100	100
1	Q	5/146 (3%)	5 (100%)	0	100	100
1	S	5/146 (3%)	5 (100%)	0	100	100
1	U	5/146 (3%)	5 (100%)	0	100	100
1	W	5/146 (3%)	5 (100%)	0	100	100
2	В	12/124 (10%)	12 (100%)	0	100	100
2	D	12/124 (10%)	12 (100%)	0	100	100
2	F	12/124 (10%)	12 (100%)	0	100	100
2	Н	12/124 (10%)	12 (100%)	0	100	100
2	J	12/124 (10%)	12 (100%)	0	100	100
2	L	12/124 (10%)	12 (100%)	0	100	100
2	N	12/124 (10%)	12 (100%)	0	100	100
2	R	12/124 (10%)	12 (100%)	0	100	100
2	Т	12/124 (10%)	12 (100%)	0	100	100
2	V	12/124 (10%)	12 (100%)	0	100	100
2	X	12/124 (10%)	12 (100%)	0	100	100
All	All	192/3116 (6%)	192 (100%)	0	100	100

There are no protein residues with a non-rotameric sidechain to report.

Sometimes sidechains can be flipped to improve hydrogen bonding and reduce clashes. There are



no such sidechains identified.

5.3.3 RNA (i)

There are no RNA molecules in this entry.

5.4 Non-standard residues in protein, DNA, RNA chains (i)

There are no non-standard protein/DNA/RNA residues in this entry.

5.5 Carbohydrates (i)

There are no monosaccharides in this entry.

5.6 Ligand geometry (i)

There are no ligands in this entry.

5.7 Other polymers (i)

There are no such residues in this entry.

5.8 Polymer linkage issues (i)

There are no chain breaks in this entry.



6 Fit of model and data (i)

6.1 Protein, DNA and RNA chains (i)

In the following table, the column labelled '#RSRZ>2' contains the number (and percentage) of RSRZ outliers, followed by percent RSRZ outliers for the chain as percentile scores relative to all X-ray entries and entries of similar resolution. The OWAB column contains the minimum, median, 95^{th} percentile and maximum values of the occupancy-weighted average B-factor per residue. The column labelled 'Q< 0.9' lists the number of (and percentage) of residues with an average occupancy less than 0.9.

Mol	Chain	Analysed	<rsrz></rsrz>	$\#\mathrm{RSRZ}{>}2$	$\mathbf{OWAB}(\mathbf{\mathring{A}}^2)$	Q<0.9
1	A	$182/192\ (94\%)$	-0.60	0 100 100	53, 139, 307, 477	0
1	С	183/192 (95%)	-0.59	0 100 100	111, 165, 325, 510	0
1	Е	183/192 (95%)	-0.56	0 100 100	76, 141, 314, 495	0
1	G	183/192~(95%)	-0.46	1 (0%) 91 85	138, 182, 381, 500	0
1	I	$182/192\ (94\%)$	-0.51	2 (1%) 80 72	114, 200, 377, 504	0
1	K	$183/192\ (95\%)$	-0.56	0 100 100	82, 172, 308, 480	0
1	M	$181/192\ (94\%)$	-0.50	0 100 100	110, 163, 348, 484	0
1	О	$182/192\ (94\%)$	-0.60	0 100 100	135, 204, 368, 550	0
1	Q	$183/192\ (95\%)$	-0.54	0 100 100	98, 215, 389, 522	0
1	S	183/192~(95%)	-0.45	1 (0%) 91 85	157, 240, 407, 540	0
1	U	$183/192\ (95\%)$	-0.32	3 (1%) 72 62	210, 256, 424, 542	0
1	W	183/192~(95%)	-0.26	5 (2%) 54 45	134, 274, 452, 511	0
2	В	157/159 (98%)	-0.53	0 100 100	89, 148, 299, 401	0
2	D	$157/159\ (98\%)$	-0.60	1 (0%) 89 84	139, 173, 327, 543	0
2	F	$157/159\ (98\%)$	-0.64	1 (0%) 89 84	95, 168, 326, 477	0
2	Н	$157/159\ (98\%)$	-0.66	0 100 100	111, 155, 290, 407	0
2	J	$157/159\ (98\%)$	-0.58	1 (0%) 89 84	158, 226, 391, 521	0
2	L	$157/159\ (98\%)$	-0.38	2 (1%) 77 68	147, 219, 396, 560	0
2	N	157/159 (98%)	-0.51	0 100 100	92, 157, 266, 462	0
2	Р	$157/159\ (98\%)$	-0.09	7 (4%) 33 28	176, 283, 427, 573	0
2	R	157/159 (98%)	-0.50	1 (0%) 89 84	146, 189, 379, 516	0
2	Т	157/159 (98%)	-0.58	0 100 100	123, 197, 338, 482	0
2	V	157/159 (98%)	-0.56	1 (0%) 89 84	153, 219, 359, 470	0
2	X	$157/159\ (98\%)$	-0.23	2 (1%) 77 68	155, 233, 392, 467	0



Continued from previous page...

Mol	Chain	Analysed	<RSRZ $>$	$\# \mathrm{RSRZ}{>}2$	$OWAB(Å^2)$	Q<0.9
All	All	4075/4212 (96%)	-0.49	28 (0%) 87 82	53, 198, 384, 573	0

All (28) RSRZ outliers are listed below:

Mol	Chain	Res	Type	RSRZ
2	Р	2	GLY	5.0
2	X	72	LEU	4.1
1	U	47	GLY	4.1
2	Р	116	ALA	3.5
2	Р	158	PRO	3.5
1	G	129	ALA	3.1
2	Р	73	ALA	3.0
1	W	75	ALA	3.0
2	Р	43	LEU	2.8
2	L	7	GLY	2.7
1	U	46	LEU	2.7
1	W	97	VAL	2.7
1	W	44	LEU	2.4
1	W	30	ASP	2.4
2	Р	20	VAL	2.4
2	X	71	ALA	2.4
2	F	2	GLY	2.3
1	S	129	ALA	2.2
1	W	45	MET	2.2
2	D	158	PRO	2.2
2	R	45	ALA	2.2
2	L	94	PRO	2.2
1	I	167	ALA	2.2
1	I	3	GLN	2.1
2	V	89	VAL	2.1
1	U	2	SER	2.0
2	Р	72	LEU	2.0
2	J	94	PRO	2.0

6.2 Non-standard residues in protein, DNA, RNA chains (i)

There are no non-standard protein/DNA/RNA residues in this entry.

6.3 Carbohydrates (i)

There are no monosaccharides in this entry.



6.4 Ligands (i)

There are no ligands in this entry.

6.5 Other polymers (i)

There are no such residues in this entry.

