

# Full wwPDB X-ray Structure Validation Report (i)

May 23, 2020 – 10:33 am BST

PDB ID : 6FRY

Title: Photo-Driven Hydrogen Evolution by an Artificial Hydrogenase Utilizing the

Biotin-Streptavidin Technology

Authors: Keller, S.; Probst, B.; Heinisch, T.; Alberto, R.; Ward, T.R.

Deposited on : 2018-02-16

Resolution : 1.70 Å(reported)

This is a Full wwPDB X-ray Structure Validation Report for a publicly released PDB entry.

We welcome your comments at validation@mail.wwpdb.org
A user guide is available at

https://www.wwpdb.org/validation/2017/XrayValidationReportHelp with specific help available everywhere you see the (i) symbol.

The following versions of software and data (see references (1)) were used in the production of this report:

MolProbity : 4.02b-467

Mogul : 1.8.5 (274361), CSD as541be (2020)

Xtriage (Phenix) : 1.13 EDS : 2.11

buster-report : 1.1.7 (2018)

Percentile statistics : 20191225.v01 (using entries in the PDB archive December 25th 2019)

Refmac: 5.8.0158

CCP4 : 7.0.044 (Gargrove)

Ideal geometry (proteins) : Engh & Huber (2001)
Ideal geometry (DNA, RNA) : Parkinson et al. (1996)

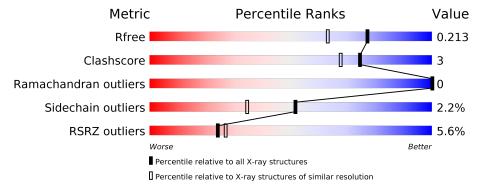
Validation Pipeline (wwPDB-VP) : 2.11

## 1 Overall quality at a glance (i)

The following experimental techniques were used to determine the structure: X- $RAY\ DIFFRACTION$ 

The reported resolution of this entry is 1.70 Å.

Percentile scores (ranging between 0-100) for global validation metrics of the entry are shown in the following graphic. The table shows the number of entries on which the scores are based.



Metric	$\begin{array}{c} \text{Whole archive} \\ (\#\text{Entries}) \end{array}$	$egin{aligned}  ext{Similar resolution} \ (\# ext{Entries},  ext{resolution range}( ext{Å})) \end{aligned}$
$R_{free}$	130704	4298 (1.70-1.70)
Clashscore	141614	4695 (1.70-1.70)
Ramachandran outliers	138981	4610 (1.70-1.70)
Sidechain outliers	138945	4610 (1.70-1.70)
RSRZ outliers	127900	4222 (1.70-1.70)

The table below summarises the geometric issues observed across the polymeric chains and their fit to the electron density. The red, orange, yellow and green segments on the lower bar indicate the fraction of residues that contain outliers for >=3, 2, 1 and 0 types of geometric quality criteria respectively. A grey segment represents the fraction of residues that are not modelled. The numeric value for each fraction is indicated below the corresponding segment, with a dot representing fractions <=5% The upper red bar (where present) indicates the fraction of residues that have poor fit to the electron density. The numeric value is given above the bar.

Mol	Chain	Length	Quality of chain					
			4%					
1	A	159	72%	5% •	21%			



# 2 Entry composition (i)

There are 3 unique types of molecules in this entry. The entry contains 1057 atoms, of which 0 are hydrogens and 0 are deuteriums.

In the tables below, the ZeroOcc column contains the number of atoms modelled with zero occupancy, the AltConf column contains the number of residues with at least one atom in alternate conformation and the Trace column contains the number of residues modelled with at most 2 atoms.

• Molecule 1 is a protein called Streptavidin.

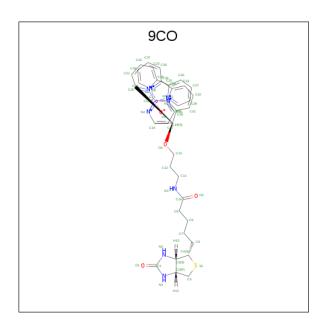
Mol	Chain	Residues	Atoms					ZeroOcc	$\mathbf{AltConf}$	Trace
1	A	125	Total 932	C 579	N 163	O 189	S 1	0	0	0

There are 14 discrepancies between the modelled and reference sequences:

Chain	Residue	Modelled	Actual	Comment	Reference
A	1	MET	-	initiating methionine	UNP P22629
A	2	ALA	-	expression tag	UNP P22629
A	3	SER	_	expression tag	UNP P22629
A	4	MET	_	expression tag	UNP P22629
A	5	THR	_	expression tag	UNP P22629
A	6	GLY	_	expression tag	UNP P22629
A	7	GLY	-	expression tag	UNP P22629
A	8	GLN	_	expression tag	UNP P22629
A	9	GLN	-	expression tag	UNP P22629
A	10	MET	_	expression tag	UNP P22629
A	11	GLY	_	expression tag	UNP P22629
A	12	ARG	_	expression tag	UNP P22629
A	13	ASP	-	expression tag	UNP P22629
A	121	ALA	LYS	conflict	UNP P22629

• Molecule 2 is [CoBr(appy)-Biot]Br (three-letter code: 9CO) (formula: C<sub>39</sub>H<sub>40</sub>CoN<sub>8</sub>O<sub>4</sub>S).





Mol	Chain	Residues	Atoms					ZeroOcc	AltConf	
9	Α	1	Total	С	Со	N	О	S	0	0
2	A	1	53	39	1	8	4	1	0	0

### • Molecule 3 is water.

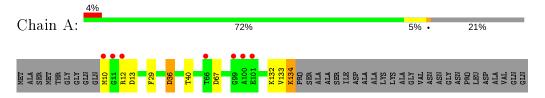
Mol	Chain	Residues	${f Atoms}$	ZeroOcc	AltConf
3	A	72	Total O 72 72	0	0



# 3 Residue-property plots (i)

These plots are drawn for all protein, RNA and DNA chains in the entry. The first graphic for a chain summarises the proportions of the various outlier classes displayed in the second graphic. The second graphic shows the sequence view annotated by issues in geometry and electron density. Residues are color-coded according to the number of geometric quality criteria for which they contain at least one outlier: green = 0, yellow = 1, orange = 2 and red = 3 or more. A red dot above a residue indicates a poor fit to the electron density (RSRZ > 2). Stretches of 2 or more consecutive residues without any outlier are shown as a green connector. Residues present in the sample, but not in the model, are shown in grey.

• Molecule 1: Streptavidin





# 4 Data and refinement statistics (i)

Property	Value	Source
Space group	I 41 2 2	Depositor
Cell constants	57.62Å 57.62Å 183.31Å	Depositor
a, b, c, $\alpha$ , $\beta$ , $\gamma$	90.00° 90.00° 90.00°	Depositor
Resolution (Å)	45.80 - 1.70	Depositor
resolution (A)	45.83 - 1.70	EDS
% Data completeness	100.0 (45.80-1.70)	Depositor
(in resolution range)	100.0 (45.83-1.70)	EDS
$R_{merge}$	(Not available)	Depositor
$R_{sym}$	(Not available)	Depositor
$< I/\sigma(I) > 1$	2.49 (at 1.70Å)	Xtriage
Refinement program	REFMAC 5.8.0158	Depositor
P. P.	0.139 , 0.202	Depositor
$R, R_{free}$	0.158 , $0.213$	DCC
$R_{free}$ test set	902 reflections $(5.15\%)$	wwPDB-VP
Wilson B-factor $(\mathring{A}^2)$	22.2	Xtriage
Anisotropy	0.223	Xtriage
Bulk solvent $k_{sol}(e/Å^3)$ , $B_{sol}(Å^2)$	0.40 , 47.1	EDS
L-test for twinning <sup>2</sup>	$ < L >=0.49, < L^2>=0.32$	Xtriage
Estimated twinning fraction	No twinning to report.	Xtriage
$F_o, F_c$ correlation	0.97	EDS
Total number of atoms	1057	wwPDB-VP
Average B, all atoms (Å <sup>2</sup> )	30.0	wwPDB-VP

Xtriage's analysis on translational NCS is as follows: The largest off-origin peak in the Patterson function is 9.20% of the height of the origin peak. No significant pseudotranslation is detected.

<sup>&</sup>lt;sup>2</sup>Theoretical values of <|L|>,  $< L^2>$  for acentric reflections are 0.5, 0.333 respectively for untwinned datasets, and 0.375, 0.2 for perfectly twinned datasets.



<sup>&</sup>lt;sup>1</sup>Intensities estimated from amplitudes.

## 5 Model quality (i)

### 5.1 Standard geometry (i)

Bond lengths and bond angles in the following residue types are not validated in this section: 9CO

The Z score for a bond length (or angle) is the number of standard deviations the observed value is removed from the expected value. A bond length (or angle) with |Z| > 5 is considered an outlier worth inspection. RMSZ is the root-mean-square of all Z scores of the bond lengths (or angles).

Mol	Chain	Bon	d lengths	Bo	nd angles
IVIOI	Chain	RMSZ	# Z  > 5	RMSZ	# Z >5
1	A	1.37	2/954~(0.2%)	1.16	5/1304 (0.4%)

#### All (2) bond length outliers are listed below:

Mol	Chain	Res	Type	Atoms	Z	$\mathbf{Observed}(\mathbf{\mathring{A}})$	$Ideal(\AA)$
1	A	36	ASP	CB-CG	8.20	1.69	1.51
1	A	29	PHE	CB-CG	-5.94	1.41	1.51

#### All (5) bond angle outliers are listed below:

Mol	Chain	Res	Type	Atoms	$\mathbf{Z}$	$\mathbf{Observed}(^o)$	$\operatorname{Ideal}({}^o)$
1	A	36	ASP	CB-CG-OD1	8.61	126.05	118.30
1	A	67	ASP	CB-CG-OD2	-6.75	112.22	118.30
1	A	67	ASP	CB-CG-OD1	5.85	123.56	118.30
1	A	40	THR	OG1-CB-CG2	-5.51	97.32	110.00
1	A	12	ARG	NE-CZ-NH1	5.47	123.04	120.30

There are no chirality outliers.

There are no planarity outliers.

## 5.2 Too-close contacts (i)

In the following table, the Non-H and H(model) columns list the number of non-hydrogen atoms and hydrogen atoms in the chain respectively. The H(added) column lists the number of hydrogen atoms added and optimized by MolProbity. The Clashes column lists the number of clashes within the asymmetric unit, whereas Symm-Clashes lists symmetry related clashes.

Mol	Chain	Non-H	H(model)	H(added)	Clashes	Symm-Clashes
1	A	932	0	868	5	0

Continued on next page...



Continued from previous page...

Mol	Chain	Non-H	$\mathbf{H}(\mathbf{model})$	$\mathbf{H}(\mathbf{added})$	Clashes	Symm-Clashes
2	A	53	0	0	1	0
3	A	72	0	0	4	0
All	All	1057	0	868	6	0

The all-atom clashscore is defined as the number of clashes found per 1000 atoms (including hydrogen atoms). The all-atom clashscore for this structure is 3.

All (6) close contacts within the same asymmetric unit are listed below, sorted by their clash magnitude.

Atom-1	Atom-2	$egin{aligned}  ext{Interatomic} \  ext{distance} & ( ext{Å}) \end{aligned}$	Clash
		distance (A)	overlap (Å)
2:A:201:9CO:C21	2:A:201:9CO:C13	2.56	0.83
1:A:132:LYS:CD	3:A:352:HOH:O	2.58	0.51
1:A:132:LYS:HD3	3:A:352:HOH:O	2.11	0.49
1:A:13:ASP:HA	3:A:351:HOH:O	2.14	0.47
1:A:36:ASP:OD2	3:A:301:HOH:O	2.21	0.45
1:A:133:VAL:HG12	1:A:134:LYS:N	2.35	0.41

There are no symmetry-related clashes.

## 5.3 Torsion angles (i)

### 5.3.1 Protein backbone (i)

In the following table, the Percentiles column shows the percent Ramachandran outliers of the chain as a percentile score with respect to all X-ray entries followed by that with respect to entries of similar resolution.

The Analysed column shows the number of residues for which the backbone conformation was analysed, and the total number of residues.

Mol	Chain	Analysed	Favoured	Allowed	Outliers	Perce	$\mathbf{ntiles}$
1	A	123/159 (77%)	119 (97%)	4 (3%)	0	100	100

There are no Ramachandran outliers to report.

#### 5.3.2 Protein sidechains (i)

In the following table, the Percentiles column shows the percent sidechain outliers of the chain as a percentile score with respect to all X-ray entries followed by that with respect to entries of similar resolution.



The Analysed column shows the number of residues for which the sidechain conformation was analysed, and the total number of residues.

Mol	Chain	Analysed	Analysed Rotameric		Percentiles	
1	A	91/114 (80%)	89 (98%)	2 (2%)	52 34	

All (2) residues with a non-rotameric sidechain are listed below:

Mol	Chain	Res	Type		
1	A	10	MET		
1	A	134	LYS		

Some sidechains can be flipped to improve hydrogen bonding and reduce clashes. There are no such sidechains identified.

#### 5.3.3 RNA (i)

There are no RNA molecules in this entry.

### 5.4 Non-standard residues in protein, DNA, RNA chains (i)

There are no non-standard protein/DNA/RNA residues in this entry.

## 5.5 Carbohydrates (i)

There are no carbohydrates in this entry.

### 5.6 Ligand geometry (i)

1 ligand is modelled in this entry.

In the following table, the Counts columns list the number of bonds (or angles) for which Mogul statistics could be retrieved, the number of bonds (or angles) that are observed in the model and the number of bonds (or angles) that are defined in the Chemical Component Dictionary. The Link column lists molecule types, if any, to which the group is linked. The Z score for a bond length (or angle) is the number of standard deviations the observed value is removed from the expected value. A bond length (or angle) with |Z| > 2 is considered an outlier worth inspection. RMSZ is the root-mean-square of all Z scores of the bond lengths (or angles).

Mol	Type	Chain	Res	Link	B	ond leng	$\operatorname{gths}$	Во	ond angl	.es
10101	туре	Chain	res	Lilik	Counts	RMSZ	# Z  > 2	Counts	RMSZ	# Z  > 2
2	9CO	A	201	-	54,63,63	6.95	38 (70%)	55,103,103	4.36	38 (69%)



In the following table, the Chirals column lists the number of chiral outliers, the number of chiral centers analysed, the number of these observed in the model and the number defined in the Chemical Component Dictionary. Similar counts are reported in the Torsion and Rings columns. '-' means no outliers of that kind were identified.

Mol	Type	Chain	${f Res}$	Link	Chirals	Torsions	Rings
2	9CO	A	201	-	-	2/16/174/174	0/2/11/11

All (38) bond length outliers are listed below:

Mol	Chain	Res	Type	Atoms	$\mathbf{Z}$	$\operatorname{Observed}(\text{\AA})$	$\operatorname{Ideal}( ext{\AA})$
2	A	201	9CO	C21-C20	-15.33	1.33	1.52
2	A	201	9CO	C24-N8	-14.83	1.31	1.49
2	A	201	9CO	C34-N5	-14.34	1.31	1.49
2	A	201	9CO	C20-N8	-13.59	1.32	1.50
2	A	201	9CO	C31-C30	-12.32	1.37	1.52
2	A	201	9CO	C30-N5	-11.06	1.36	1.50
2	A	201	9CO	C18-N4	-10.69	1.36	1.50
2	A	201	9CO	C17-C18	-10.60	1.39	1.52
2	A	201	9CO	C36-C35	-10.24	1.31	1.53
2	A	201	9CO	C23-C24	-10.22	1.31	1.53
2	A	201	9CO	C39-N6	-8.59	1.33	1.49
2	A	201	9CO	C25-N7	-8.48	1.32	1.50
2	A	201	9CO	C26-C25	-8.44	1.35	1.53
2	A	201	9CO	C29-N7	-8.07	1.34	1.49
2	A	201	9CO	C35-N6	-7.84	1.33	1.50
2	A	201	9CO	C22-C23	-7.83	1.32	1.53
2	A	201	9CO	C27-C26	-7.50	1.33	1.53
2	A	201	9CO	C33-C34	-7.49	1.37	1.53
2	A	201	9CO	C22-C21	-7.42	1.33	1.53
2	A	201	9CO	C32-C33	-7.19	1.34	1.53
2	A	201	9CO	C37-C36	-6.79	1.35	1.53
2	A	201	9CO	C25-C24	-6.76	1.33	1.52
2	A	201	9CO	C16-C17	-6.66	1.35	1.53
2	A	201	9CO	C14-N4	-6.36	1.37	1.49
2	A	201	9CO	C32-C31	-5.96	1.37	1.53
2	A	201	9CO	C39-C38	-5.77	1.30	1.51
2	A	201	9CO	C38-C37	-4.99	1.31	1.51
2	A	201	9CO	C29-C28	-4.96	1.33	1.51
2	A	201	9CO	C28-C27	-4.92	1.32	1.51
2	A	201	9CO	C16-C15	-4.40	1.34	1.51
2	A	201	9CO	C14-C15	-4.25	1.36	1.51
2	A	201	9CO	O1-C1	3.72	1.31	1.23
2	A	201	9CO	C2-N1	3.55	1.51	1.46
2	A	201	9CO	O2-C10	3.48	1.30	1.23

Continued on next page...



Continued from previous page...

Mol	Chain	Res	Type	${f Atoms}$	$\mathbf{Z}$	${f Observed(\AA)}$	$\operatorname{Ideal}( ext{\AA})$
2	A	201	9CO	O3-C19	2.48	1.48	1.43
2	A	201	9CO	C11-N3	2.31	1.51	1.46
2	A	201	9CO	C1-N2	2.29	1.39	1.35
2	A	201	9CO	C10-N3	2.05	1.38	1.33

All (38) bond angle outliers are listed below:

2         A         201         9CO         C19-C18-N4         10.11         125.63         106.94           2         A         201         9CO         C19-C20-N8         9.31         124.20         106.83           2         A         201         9CO         N2-C1-N1         8.98         117.19         108.76           2         A         201         9CO         C24-C25-N7         7.90         122.82         106.54           2         A         201         9CO         C24-C25-N7         7.90         122.28         106.54           2         A         201         9CO         C24-C25-N7         7.90         122.28         106.54           2         A         201         9CO         C34-C35-N5         7.52         124.77         111.22           2         A         201         9CO         C37-C36-C35         7.52         124.77         111.22           2         A         201         9CO         C32-C33-C34         6.03         122.09         111.22           2         A         201         9CO         C31-C30-N5         5.57         115.89         109.11           2         A         201	Mol	Chain	Res	Type	Atoms	Z	$Observed(^o)$	$\operatorname{Ideal}({}^o)$
2         A         201         9CO         N2-C1-N1         8.98         117.19         108.76           2         A         201         9CO         C34-C35-N6         8.17         122.82         106.54           2         A         201         9CO         C24-C25-N7         7.90         122.28         106.54           2         A         201         9CO         C14-N4-C18         7.59         123.19         111.62           2         A         201         9CO         C37-C36-C35         7.52         124.77         111.22           2         A         201         9CO         C32-C33-C34         6.03         122.09         111.22           2         A         201         9CO         C32-C33-C34         6.03         122.09         111.22           2         A         201         9CO         C31-C30-N5         5.57         115.89         109.81           2         A         201         9CO         C31-C30-N5         5.57         115.89         109.81           2         A         201         9CO         C31-C30-N5         5.57         115.89         109.81           2         A         201	2	A	201	9CO	C19-C18-N4	10.11	125.63	106.94
2         A         201         9CO         C34-C35-N6         8.17         122.82         106.54           2         A         201         9CO         C24-C25-N7         7.90         122.28         106.54           2         A         201         9CO         C14-N4-C18         7.59         123.19         111.62           2         A         201         9CO         C37-C36-C35         7.52         124.77         111.22           2         A         201         9CO         C37-C36-C25         7.25         124.29         111.22           2         A         201         9CO         C32-C33-C34         6.03         122.09         111.22           2         A         201         9CO         C3-N2-C1         -5.73         107.28         112.62           2         A         201         9CO         C3-C37-C36         5.57         115.89         109.11           2         A         201         9CO         C3-C3-C36-C35         5.57         115.89         109.11           2         A         201         9CO         C3-C3-C36         5.42         122.47         111.42           2         A         201	2	A	201	9CO	C19-C20-N8	9.31	124.20	106.83
2         A         201         9CO         C24-C25-N7         7.90         122.28         106.54           2         A         201         9CO         C14-N4-C18         7.59         123.19         111.62           2         A         201         9CO         C37-C36-C35         7.52         124.77         111.22           2         A         201         9CO         C27-C26-C25         7.25         124.29         111.22           2         A         201         9CO         C32-C33-C34         6.03         122.09         111.22           2         A         201         9CO         C3N-C1-T5.73         107.28         112.62           2         A         201         9CO         C31-C30-N5         5.57         115.89         109.81           2         A         201         9CO         C38-C37-C36         5.42         122.47         111.42           2         A         201         9CO         C30-C19-C18         -5.12         105.27         112.46           2         A         201         9CO         C2-C5-S1         -4.77         106.25         112.46           2         A         201         9CO	2	A	201	9CO	N2-C1-N1	8.98	117.19	108.76
2         A         201         9CO         C14-N4-C18         7.59         123.19         111.62           2         A         201         9CO         C37-C36-C35         7.52         124.77         111.22           2         A         201         9CO         C27-C26-C25         7.25         124.29         111.22           2         A         201         9CO         C32-C33-C34         6.03         122.09         111.22           2         A         201         9CO         C3-N2-C1         -5.73         107.28         112.62           2         A         201         9CO         C31-C30-N5         5.57         115.89         109.81           2         A         201         9CO         C38-C37-C36         5.42         122.47         111.42           2         A         201         9CO         C30-C19-C18         -5.12         105.27         112.46           2         A         201         9CO         C2-N1-C1         -4.77         106.25         112.46           2         A         201         9CO         C2-C5-S1         -4.47         102.48         106.31           2         A         201	2	A	201	9CO	C34-C35-N6	8.17	122.82	106.54
2         A         201         9CO         C37-C36-C35         7.52         124.77         111.22           2         A         201         9CO         C27-C26-C25         7.25         124.29         111.22           2         A         201         9CO         C32-C33-C34         6.03         122.09         111.22           2         A         201         9CO         C3-N2-C1         -5.73         107.28         112.62           2         A         201         9CO         C31-C30-N5         5.57         115.89         109.81           2         A         201         9CO         C38-C37-C36         5.42         122.47         111.42           2         A         201         9CO         C30-C19-C18         -5.12         105.27         112.46           2         A         201         9CO         C2-N1-C1         -4.77         106.25         112.46           2         A         201         9CO         C2-C5-S1         -4.47         102.48         106.31           2         A         201         9CO         C19-C30-N5         4.22         114.70         106.83           2         A         201	2	A	201	9CO	C24-C25-N7	7.90	122.28	106.54
2         A         201         9CO         C27-C26-C25         7.25         124.29         111.22           2         A         201         9CO         C32-C33-C34         6.03         122.09         111.22           2         A         201         9CO         C3-N2-C1         -5.73         107.28         112.62           2         A         201         9CO         C31-C30-N5         5.57         115.89         109.81           2         A         201         9CO         C38-C37-C36         5.42         122.47         111.42           2         A         201         9CO         C30-C19-C18         -5.12         105.27         112.46           2         A         201         9CO         C2-N1-C1         -4.77         106.25         112.46           2         A         201         9CO         C2-C5-S1         -4.47         102.48         106.31           2         A         201         9CO         C29-C5-S1         -4.47         102.48         106.31           2         A         201         9CO         C28-C27-C26         4.17         119.92         111.42           2         A         201	2	A	201	9CO	C14-N4-C18	7.59	123.19	111.62
2         A         201         9CO         C32-C33-C34         6.03         122.09         111.22           2         A         201         9CO         C3-N2-C1         -5.73         107.28         112.62           2         A         201         9CO         C31-C30-N5         5.57         115.89         109.81           2         A         201         9CO         C38-C37-C36         5.42         122.47         111.42           2         A         201         9CO         C30-C19-C18         -5.12         105.27         112.46           2         A         201         9CO         C2-N1-C1         -4.77         106.25         112.46           2         A         201         9CO         C2-C5-S1         -4.47         102.48         106.31           2         A         201         9CO         C19-C30-N5         4.22         114.70         106.83           2         A         201         9CO         C28-C27-C26         4.17         119.92         111.42           2         A         201         9CO         C24-C23-C24         4.15         118.70         111.22           2         A         201	2	A	201	9CO	C37-C36-C35	7.52	124.77	111.22
2         A         201         9CO         C3-N2-C1         -5.73         107.28         112.62           2         A         201         9CO         C31-C30-N5         5.57         115.89         109.81           2         A         201         9CO         C38-C37-C36         5.42         122.47         111.42           2         A         201         9CO         C30-C19-C18         -5.12         105.27         112.46           2         A         201         9CO         C2-N1-C1         -4.77         106.25         112.46           2         A         201         9CO         C2-C5-S1         -4.47         102.48         106.31           2         A         201         9CO         C2-C5-S1         -4.47         102.48         106.31           2         A         201         9CO         C19-C30-N5         4.22         114.70         106.83           2         A         201         9CO         C28-C27-C26         4.17         119.92         111.42           2         A         201         9CO         C22-C23-C24         4.15         118.70         111.22           2         A         201	2	A	201	9CO	C27-C26-C25	7.25	124.29	111.22
2         A         201         9CO         C31-C30-N5         5.57         115.89         109.81           2         A         201         9CO         C38-C37-C36         5.42         122.47         111.42           2         A         201         9CO         C30-C19-C18         -5.12         105.27         112.46           2         A         201         9CO         C2-N1-C1         -4.77         106.25         112.46           2         A         201         9CO         C2-C5-S1         -4.47         102.48         106.31           2         A         201         9CO         C19-C30-N5         4.22         114.70         106.83           2         A         201         9CO         C28-C27-C26         4.17         119.92         111.42           2         A         201         9CO         C22-C23-C24         4.15         118.70         111.22           2         A         201         9CO         C14-C15-C16         4.09         118.37         111.44           2         A         201         9CO         C25-C2-C3         4.02         112.15         108.66           2         A         201	2	A	201	9CO	C32-C33-C34	6.03	122.09	111.22
2         A         201         9CO         C38-C37-C36         5.42         122.47         111.42           2         A         201         9CO         C30-C19-C18         -5.12         105.27         112.46           2         A         201         9CO         C2-N1-C1         -4.77         106.25         112.46           2         A         201         9CO         C2-C5-S1         -4.47         102.48         106.31           2         A         201         9CO         C19-C30-N5         4.22         114.70         106.83           2         A         201         9CO         C28-C27-C26         4.17         119.92         111.42           2         A         201         9CO         C28-C27-C26         4.17         119.92         111.42           2         A         201         9CO         C22-C23-C24         4.15         118.70         111.22           2         A         201         9CO         C14-C15-C16         4.09         118.37         111.44           2         A         201         9CO         C28-C29-N7         3.84         123.06         113.08           2         A         201	2	A	201	9CO	C3-N2-C1	-5.73	107.28	112.62
2         A         201         9CO         C30-C19-C18         -5.12         105.27         112.46           2         A         201         9CO         C2-N1-C1         -4.77         106.25         112.46           2         A         201         9CO         C2-C5-S1         -4.47         102.48         106.31           2         A         201         9CO         C19-C30-N5         4.22         114.70         106.83           2         A         201         9CO         C28-C27-C26         4.17         119.92         111.42           2         A         201         9CO         C22-C23-C24         4.15         118.70         111.22           2         A         201         9CO         C14-C15-C16         4.09         118.37         111.44           2         A         201         9CO         C5-C2-C3         4.02         112.15         108.66           2         A         201         9CO         C28-C29-N7         3.84         123.06         113.08           2         A         201         9CO         C21-C20-N8         3.67         113.82         109.81           2         A         201	2	A	201	9CO	C31-C30-N5	5.57	115.89	109.81
2         A         201         9CO         C2-N1-C1         -4.77         106.25         112.46           2         A         201         9CO         C2-C5-S1         -4.47         102.48         106.31           2         A         201         9CO         C19-C30-N5         4.22         114.70         106.83           2         A         201         9CO         C28-C27-C26         4.17         119.92         111.42           2         A         201         9CO         C22-C23-C24         4.15         118.70         111.22           2         A         201         9CO         C14-C15-C16         4.09         118.37         111.44           2         A         201         9CO         C5-C2-C3         4.02         112.15         108.66           2         A         201         9CO         C28-C29-N7         3.84         123.06         113.08           2         A         201         9CO         C20-C19-C18         3.79         117.78         112.46           2         A         201         9CO         C21-C20-N8         3.67         113.82         109.81           2         A         201	2	A	201	9CO	C38-C37-C36	5.42	122.47	111.42
2         A         201         9CO         C2-C5-S1         -4.47         102.48         106.31           2         A         201         9CO         C19-C30-N5         4.22         114.70         106.83           2         A         201         9CO         C28-C27-C26         4.17         119.92         111.42           2         A         201         9CO         C22-C23-C24         4.15         118.70         111.22           2         A         201         9CO         C14-C15-C16         4.09         118.37         111.44           2         A         201         9CO         C5-C2-C3         4.02         112.15         108.66           2         A         201         9CO         C28-C29-N7         3.84         123.06         113.08           2         A         201         9CO         C20-C19-C18         3.79         117.78         112.46           2         A         201         9CO         C21-C20-N8         3.67         113.82         109.81           2         A         201         9CO         C13-O3-C19         -3.61         106.71         116.52           2         A         201	2	A	201	9CO	C30-C19-C18	-5.12	105.27	112.46
2         A         201         9CO         C19-C30-N5         4.22         114.70         106.83           2         A         201         9CO         C28-C27-C26         4.17         119.92         111.42           2         A         201         9CO         C22-C23-C24         4.15         118.70         111.22           2         A         201         9CO         C14-C15-C16         4.09         118.37         111.44           2         A         201         9CO         C5-C2-C3         4.02         112.15         108.66           2         A         201         9CO         C28-C29-N7         3.84         123.06         113.08           2         A         201         9CO         C20-C19-C18         3.79         117.78         112.46           2         A         201         9CO         C21-C20-N8         3.67         113.82         109.81           2         A         201         9CO         C13-O3-C19         -3.61         106.71         116.52           2         A         201         9CO         C12-C11-N3         -3.46         102.32         112.21           2         A         201	2	A	201	9CO	C2-N1-C1	-4.77	106.25	112.46
2         A         201         9CO         C28-C27-C26         4.17         119.92         111.42           2         A         201         9CO         C22-C23-C24         4.15         118.70         111.22           2         A         201         9CO         C14-C15-C16         4.09         118.37         111.44           2         A         201         9CO         C5-C2-C3         4.02         112.15         108.66           2         A         201         9CO         C28-C29-N7         3.84         123.06         113.08           2         A         201         9CO         C28-C29-N7         3.84         123.06         113.08           2         A         201         9CO         C20-C19-C18         3.79         117.78         112.46           2         A         201         9CO         C21-C20-N8         3.67         113.82         109.81           2         A         201         9CO         C13-O3-C19         -3.61         106.71         116.52           2         A         201         9CO         C12-C11-N3         -3.46         102.32         112.21           2         A         201	2	A	201	9CO	C2-C5-S1	-4.47	102.48	106.31
2         A         201         9CO         C22-C23-C24         4.15         118.70         111.22           2         A         201         9CO         C14-C15-C16         4.09         118.37         111.44           2         A         201         9CO         C5-C2-C3         4.02         112.15         108.66           2         A         201         9CO         C28-C29-N7         3.84         123.06         113.08           2         A         201         9CO         C20-C19-C18         3.79         117.78         112.46           2         A         201         9CO         C21-C20-N8         3.67         113.82         109.81           2         A         201         9CO         C13-O3-C19         -3.61         106.71         116.52           2         A         201         9CO         C12-C11-N3         -3.46         102.32         112.21           2         A         201         9CO         C15-C14-N4         3.43         122.09         113.08           2         A         201         9CO         C15-C14-N4         3.43         122.00         113.08           2         A         201	2	A	201	9CO	C19-C30-N5	4.22	114.70	106.83
2         A         201         9CO         C14-C15-C16         4.09         118.37         111.44           2         A         201         9CO         C5-C2-C3         4.02         112.15         108.66           2         A         201         9CO         C28-C29-N7         3.84         123.06         113.08           2         A         201         9CO         C20-C19-C18         3.79         117.78         112.46           2         A         201         9CO         C21-C20-N8         3.67         113.82         109.81           2         A         201         9CO         C13-O3-C19         -3.61         106.71         116.52           2         A         201         9CO         C12-C11-N3         -3.46         102.32         112.21           2         A         201         9CO         C15-C14-N2         -3.45         120.98         125.94           2         A         201         9CO         C15-C14-N4         3.43         122.00         113.08           2         A         201         9CO         C11-N3-C10         -3.20         116.89         122.84           2         A         201	2	A	201	9CO	C28-C27-C26	4.17	119.92	111.42
2         A         201         9CO         C5-C2-C3         4.02         112.15         108.66           2         A         201         9CO         C28-C29-N7         3.84         123.06         113.08           2         A         201         9CO         C20-C19-C18         3.79         117.78         112.46           2         A         201         9CO         C21-C20-N8         3.67         113.82         109.81           2         A         201         9CO         C13-O3-C19         -3.61         106.71         116.52           2         A         201         9CO         C12-C11-N3         -3.46         102.32         112.21           2         A         201         9CO         C15-C14-N4         3.43         120.98         125.94           2         A         201         9CO         C15-C14-N4         3.43         122.00         113.08           2         A         201         9CO         C11-N3-C10         -3.20         116.89         122.84           2         A         201         9CO         C29-C28-C27         3.15         116.78         111.44           2         A         201	2	A	201	9CO	C22-C23-C24	4.15	118.70	111.22
2         A         201         9CO         C28-C29-N7         3.84         123.06         113.08           2         A         201         9CO         C20-C19-C18         3.79         117.78         112.46           2         A         201         9CO         C21-C20-N8         3.67         113.82         109.81           2         A         201         9CO         C13-O3-C19         -3.61         106.71         116.52           2         A         201         9CO         C12-C11-N3         -3.46         102.32         112.21           2         A         201         9CO         C12-C11-N3         -3.45         120.98         125.94           2         A         201         9CO         C15-C14-N4         3.43         122.00         113.08           2         A         201         9CO         C11-N3-C10         -3.20         116.89         122.84           2         A         201         9CO         C29-C28-C27         3.15         116.78         111.44           2         A         201         9CO         C4-C3-N2         -3.05         110.39         113.13           2         A         201	2	A	201	9CO	C14-C15-C16	4.09	118.37	111.44
2       A       201       9CO       C20-C19-C18       3.79       117.78       112.46         2       A       201       9CO       C21-C20-N8       3.67       113.82       109.81         2       A       201       9CO       C13-O3-C19       -3.61       106.71       116.52         2       A       201       9CO       C12-C11-N3       -3.46       102.32       112.21         2       A       201       9CO       C15-C14-N2       -3.45       120.98       125.94         2       A       201       9CO       C15-C14-N4       3.43       122.00       113.08         2       A       201       9CO       C11-N3-C10       -3.20       116.89       122.84         2       A       201       9CO       C29-C28-C27       3.15       116.78       111.44         2       A       201       9CO       C23-C22-C21       3.07       121.82       112.87         2       A       201       9CO       C4-C3-N2       -3.05       110.39       113.13         2       A       201       9CO       C15-C16-C17       2.91       117.35       111.42         2	2	A	201	9CO	C5-C2-C3	4.02	112.15	108.66
2       A       201       9CO       C21-C20-N8       3.67       113.82       109.81         2       A       201       9CO       C13-O3-C19       -3.61       106.71       116.52         2       A       201       9CO       C12-C11-N3       -3.46       102.32       112.21         2       A       201       9CO       O1-C1-N2       -3.45       120.98       125.94         2       A       201       9CO       C15-C14-N4       3.43       122.00       113.08         2       A       201       9CO       C11-N3-C10       -3.20       116.89       122.84         2       A       201       9CO       C29-C28-C27       3.15       116.78       111.44         2       A       201       9CO       C23-C22-C21       3.07       121.82       112.87         2       A       201       9CO       C4-C3-N2       -3.05       110.39       113.13         2       A       201       9CO       C15-C16-C17       2.91       117.35       111.42         2       A       201       9CO       C15-C16-C17       2.91       117.35       111.42         2       A<	2	A	201	9CO	C28-C29-N7	3.84	123.06	113.08
2       A       201       9CO       C13-O3-C19       -3.61       106.71       116.52         2       A       201       9CO       C12-C11-N3       -3.46       102.32       112.21         2       A       201       9CO       O1-C1-N2       -3.45       120.98       125.94         2       A       201       9CO       C15-C14-N4       3.43       122.00       113.08         2       A       201       9CO       C11-N3-C10       -3.20       116.89       122.84         2       A       201       9CO       C29-C28-C27       3.15       116.78       111.44         2       A       201       9CO       C23-C22-C21       3.07       121.82       112.87         2       A       201       9CO       C4-C3-N2       -3.05       110.39       113.13         2       A       201       9CO       C15-C16-C17       2.91       117.35       111.42         2       A       201       9CO       O1-C1-N1       -2.86       121.83       125.94	2	A	201	9CO	C20-C19-C18	3.79	117.78	112.46
2       A       201       9CO       C12-C11-N3       -3.46       102.32       112.21         2       A       201       9CO       O1-C1-N2       -3.45       120.98       125.94         2       A       201       9CO       C15-C14-N4       3.43       122.00       113.08         2       A       201       9CO       C11-N3-C10       -3.20       116.89       122.84         2       A       201       9CO       C29-C28-C27       3.15       116.78       111.44         2       A       201       9CO       C23-C22-C21       3.07       121.82       112.87         2       A       201       9CO       C4-C3-N2       -3.05       110.39       113.13         2       A       201       9CO       C15-C16-C17       2.91       117.35       111.42         2       A       201       9CO       O1-C1-N1       -2.86       121.83       125.94	2	A	201	9CO	C21-C20-N8	3.67	113.82	109.81
2       A       201       9CO       O1-C1-N2       -3.45       120.98       125.94         2       A       201       9CO       C15-C14-N4       3.43       122.00       113.08         2       A       201       9CO       C11-N3-C10       -3.20       116.89       122.84         2       A       201       9CO       C29-C28-C27       3.15       116.78       111.44         2       A       201       9CO       C23-C22-C21       3.07       121.82       112.87         2       A       201       9CO       C4-C3-N2       -3.05       110.39       113.13         2       A       201       9CO       C15-C16-C17       2.91       117.35       111.42         2       A       201       9CO       O1-C1-N1       -2.86       121.83       125.94	2	A	201	9CO	C13-O3-C19	-3.61	106.71	116.52
2     A     201     9CO     C15-C14-N4     3.43     122.00     113.08       2     A     201     9CO     C11-N3-C10     -3.20     116.89     122.84       2     A     201     9CO     C29-C28-C27     3.15     116.78     111.44       2     A     201     9CO     C23-C22-C21     3.07     121.82     112.87       2     A     201     9CO     C4-C3-N2     -3.05     110.39     113.13       2     A     201     9CO     C15-C16-C17     2.91     117.35     111.42       2     A     201     9CO     O1-C1-N1     -2.86     121.83     125.94	2	A	201	9CO	C12-C11-N3	-3.46	102.32	112.21
2     A     201     9CO     C11-N3-C10     -3.20     116.89     122.84       2     A     201     9CO     C29-C28-C27     3.15     116.78     111.44       2     A     201     9CO     C23-C22-C21     3.07     121.82     112.87       2     A     201     9CO     C4-C3-N2     -3.05     110.39     113.13       2     A     201     9CO     C15-C16-C17     2.91     117.35     111.42       2     A     201     9CO     O1-C1-N1     -2.86     121.83     125.94	2	A	201	9CO	O1-C1-N2	-3.45	120.98	125.94
2     A     201     9CO     C29-C28-C27     3.15     116.78     111.44       2     A     201     9CO     C23-C22-C21     3.07     121.82     112.87       2     A     201     9CO     C4-C3-N2     -3.05     110.39     113.13       2     A     201     9CO     C15-C16-C17     2.91     117.35     111.42       2     A     201     9CO     O1-C1-N1     -2.86     121.83     125.94	2	A	201	9CO	C15-C14-N4	3.43	122.00	113.08
2     A     201     9CO     C23-C22-C21     3.07     121.82     112.87       2     A     201     9CO     C4-C3-N2     -3.05     110.39     113.13       2     A     201     9CO     C15-C16-C17     2.91     117.35     111.42       2     A     201     9CO     O1-C1-N1     -2.86     121.83     125.94	2	A	201	9CO	C11-N3-C10	-3.20	116.89	122.84
2     A     201     9CO     C4-C3-N2     -3.05     110.39     113.13       2     A     201     9CO     C15-C16-C17     2.91     117.35     111.42       2     A     201     9CO     O1-C1-N1     -2.86     121.83     125.94	2	A	201	9CO	C29-C28-C27	3.15	116.78	111.44
2         A         201         9CO         C15-C16-C17         2.91         117.35         111.42           2         A         201         9CO         O1-C1-N1         -2.86         121.83         125.94	2	A	201	9CO	C23-C22-C21	3.07	121.82	112.87
2 A 201 9CO O1-C1-N1 -2.86 121.83 125.94	2	A	201	9CO	C4-C3-N2	-3.05	110.39	113.13
	2	A	201	9CO	C15-C16-C17	2.91	117.35	111.42
2 A 201 9CO C4-C3-C2 -2.81 105.67 108.94	2	A	201	9CO	O1-C1-N1	-2.86	121.83	125.94
	2	A	201	9CO	C4-C3-C2	-2.81	105.67	108.94

Continued on next page...



Continued from previous page...

Mol	Chain	Res	Type	Atoms	$\mathbf{Z}$	$\mathbf{Observed}(^o)$	$\operatorname{Ideal}({}^o)$
2	A	201	9CO	C38-C39-N6	2.71	120.13	113.08
2	A	201	9CO	C33-C32-C31	2.70	120.75	112.87
2	A	201	9CO	C11-C12-C13	-2.16	105.92	113.61
2	A	201	9CO	C39-C38-C37	2.10	115.00	111.44

There are no chirality outliers.

All (2) torsion outliers are listed below:

Mol	Chain	Res	Type	Atoms
2	A	201	9CO	C12-C13-O3-C19
2	A	201	9CO	C18-C19-O3-C13

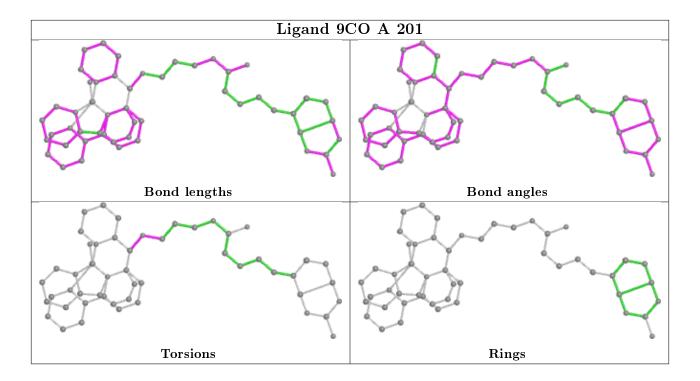
There are no ring outliers.

1 monomer is involved in 1 short contact:

Mol	Chain	Res	Type	Clashes	Symm-Clashes
2	A	201	9CO	1	0

The following is a two-dimensional graphical depiction of Mogul quality analysis of bond lengths, bond angles, torsion angles, and ring geometry for all instances of the Ligand of Interest. In addition, ligands with molecular weight > 250 and outliers as shown on the validation Tables will also be included. For torsion angles, if less then 5% of the Mogul distribution of torsion angles is within 10 degrees of the torsion angle in question, then that torsion angle is considered an outlier. Any bond that is central to one or more torsion angles identified as an outlier by Mogul will be highlighted in the graph. For rings, the root-mean-square deviation (RMSD) between the ring in question and similar rings identified by Mogul is calculated over all ring torsion angles. If the average RMSD is greater than 60 degrees and the minimal RMSD between the ring in question and any Mogul-identified rings is also greater than 60 degrees, then that ring is considered an outlier. The outliers are highlighted in purple. The color gray indicates Mogul did not find sufficient equivalents in the CSD to analyse the geometry.





## 5.7 Other polymers (i)

There are no such residues in this entry.

# 5.8 Polymer linkage issues (i)

There are no chain breaks in this entry.



## 6 Fit of model and data (i)

### 6.1 Protein, DNA and RNA chains (i)

In the following table, the column labelled '#RSRZ>2' contains the number (and percentage) of RSRZ outliers, followed by percent RSRZ outliers for the chain as percentile scores relative to all X-ray entries and entries of similar resolution. The OWAB column contains the minimum, median,  $95^{th}$  percentile and maximum values of the occupancy-weighted average B-factor per residue. The column labelled 'Q< 0.9' lists the number of (and percentage) of residues with an average occupancy less than 0.9.

Mol	Chain	Analysed	$\langle { m RSRZ} \rangle$	$\# \mathrm{RSRZ}{>}2$		$OWAB(Å^2)$	Q < 0.9
1	A	125/159 (78%)	0.02	7 (5%)	24 27	18, 25, 51, 89	0

All (7) RSRZ outliers are listed below:

Mol	Chain	Res	Type	RSRZ
1	A	10	MET	6.4
1	A	66	THR	4.2
1	A	11	GLY	3.8
1	A	12	ARG	3.8
1	A	101	GLU	3.1
1	A	100	ALA	2.5
1	A	99	GLY	2.5

## 6.2 Non-standard residues in protein, DNA, RNA chains (i)

There are no non-standard protein/DNA/RNA residues in this entry.

## 6.3 Carbohydrates (i)

There are no carbohydrates in this entry.

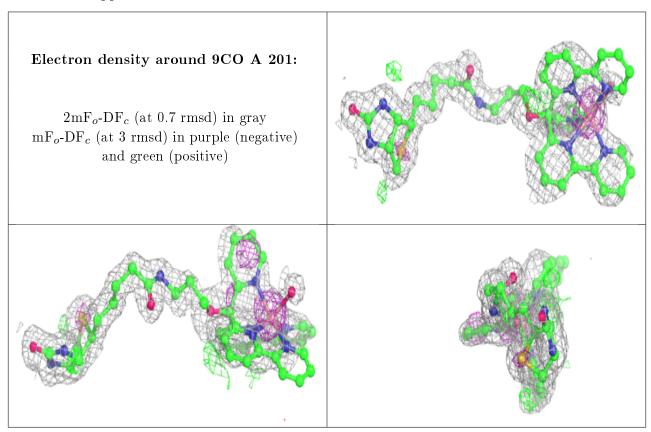
## 6.4 Ligands (i)

In the following table, the Atoms column lists the number of modelled atoms in the group and the number defined in the chemical component dictionary. The B-factors column lists the minimum, median,  $95^{th}$  percentile and maximum values of B factors of atoms in the group. The column labelled 'Q< 0.9' lists the number of atoms with occupancy less than 0.9.

$\mathbf{Mol}$	$\mathbf{Type}$	Chain	${f Res}$	Atoms	RSCC	RSR	${f B-factors(\AA^2)}$	$\mathbf{Q} {<} 0.9$
2	9CO	A	201	53/53	0.96	0.12	14,47,86,99	0



The following is a graphical depiction of the model fit to experimental electron density of all instances of the Ligand of Interest. In addition, ligands with molecular weight > 250 and outliers as shown on the geometry validation Tables will also be included. Each fit is shown from different orientation to approximate a three-dimensional view.



## 6.5 Other polymers (i)

There are no such residues in this entry.

