

Full wwPDB EM Validation Report (i)

Mar 3, 2024 – 12:11 PM EST

PDB ID : 6BX1

EMDB ID : EMD-7302

Title : Atomic resolution structure of human bufavirus 3

Authors: Mietzsch, M.; Agbandje-McKenna, M.

Deposited on : 2017-12-15

Resolution : 3.25 Å(reported)

This is a Full wwPDB EM Validation Report for a publicly released PDB entry.

We welcome your comments at *validation@mail.wwpdb.org*A user guide is available at

https://www.wwpdb.org/validation/2017/EMValidationReportHelp
with specific help available everywhere you see the (i) symbol.

The types of validation reports are described at http://www.wwpdb.org/validation/2017/FAQs#types.

The following versions of software and data (see references (1)) were used in the production of this report:

EMDB validation analysis : 0.0.1.dev70

MolProbity : 4.02b-467

Percentile statistics : 20191225.v01 (using entries in the PDB archive December 25th 2019)

 $MapQ \quad : \quad 1.9.13$

Ideal geometry (proteins) : Engh & Huber (2001) Ideal geometry (DNA, RNA) : Parkinson et al. (1996)

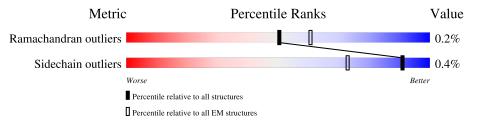
Validation Pipeline (wwPDB-VP) : 2.36

1 Overall quality at a glance (i)

The following experimental techniques were used to determine the structure: $ELECTRON\ MICROSCOPY$

The reported resolution of this entry is 3.25 Å.

Percentile scores (ranging between 0-100) for global validation metrics of the entry are shown in the following graphic. The table shows the number of entries on which the scores are based.



Metric	Whole archive $(\# \mathrm{Entries})$	${ m EM~structures} \ (\#{ m Entries})$	
Ramachandran outliers	154571	4023	
Sidechain outliers	154315	3826	

The table below summarises the geometric issues observed across the polymeric chains and their fit to the map. The red, orange, yellow and green segments of the bar indicate the fraction of residues that contain outliers for >=3, 2, 1 and 0 types of geometric quality criteria respectively. A grey segment represents the fraction of residues that are not modelled. The numeric value for each fraction is indicated below the corresponding segment, with a dot representing fractions <=5% The upper red bar (where present) indicates the fraction of residues that have poor fit to the EM map (all-atom inclusion <40%). The numeric value is given above the bar.

Mol	Chain	Length	Quality of chain
1	0	540	99%
1	1	540	99%
1	2	540	99%
1	3	540	99%
1	4	540	99%
1	5	540	99%
1	6	540	99%
1	7	540	99%
1	A	540	99%



Continued from previous page...

	nuea jron	n previous	
Mol	Chain	Length	Quality of chain
1	В	540	99%
1	С	540	99%
1	D	540	99%
1	Е	540	99%
1	F	540	99%
1	G	540	99%
1	Н	540	99%
1	I	540	99%
1	J	540	99%
1	K	540	
			99%
1	L	540	99%
1	M	540	99%
1	N	540	99%
1	О	540	99%
1	Р	540	99%
1	Q	540	99%
1	R	540	99%
1	S	540	99%
1	Т	540	99%
1	U	540	99%
1	V	540	99%
1	W	540	99%
1	X	540	99%
1	Y	540	99%
1	Z	540	99%



Continued from previous page...

Mol	Chain	$oxed{ egin{array}{c} { m Previous} \\ { m Length} \\ \end{array} }$	Quality of chain
			Quanty of chair
1	a	540	99%
1	b	540	99%
1	c	540	99%
1	d	540	99%
1	e	540	99%
1	f	540	99%
1	g	540	99%
1	h	540	99%
1	i	540	99%
1	j	540	99%
1	k	540	99%
1	1	540	99%
1	m	540	99%
1	n	540	99%
1	О	540	99%
1		540	
	p		99%
1	q	540	99%
1	r	540	99%
1	S	540	99%
1	t	540	99%
1	u	540	99%
1	V	540	99%
1	W	540	99%
1	X	540	99%
1	у	540	99%
	J	0.10	5570



 $Continued\ from\ previous\ page...$

Mol	Chain	Length	Quality of chain
1	Z	540	99%



2 Entry composition (i)

There is only 1 type of molecule in this entry. The entry contains 261180 atoms, of which 0 are hydrogens and 0 are deuteriums.

In the tables below, the AltConf column contains the number of residues with at least one atom in alternate conformation and the Trace column contains the number of residues modelled with at most 2 atoms.

• Molecule 1 is a protein called VP2.

$\begin{array}{c ccccccccccccccccccccccccccccccccccc$	Mol	Chain	Residues		At	oms			AltConf	Trace
1 B 540 Total C N O S 4353 2752 758 828 15 0 0 1 C 540 Total C N O S 4353 2752 758 828 15 0 0 1 C 540 Total C N O S 4353 2752 758 828 15 0 0 1 D 540 Total C N O S 4353 2752 758 828 15 0 0 1 E 540 Total C N O S 4353 2752 758 828 15 0 0 1 F 540 Total C N O S 4353 2752 758 828 15 0 0 1 F 540 Total C N O S 4353 2752 758 828 15 0 0 1 G 540 Total C N O S 4353 2752 758 828 15 0 0 1 H 540 Total C N O S 4353 2752 758 828 15 0 0 1 I 540 Total C N O S 4353 2752 758 828 15 0 0 1 J 540 Total C N O S 6 70 0 0 1 J 540 Total C N O S 6 70 0 0 1 J 540 Total C N O S 6 70 0 0 1 J 5	1	٨	F 40	Total	С	N	О	S	0	0
1 B 540 4353 2752 758 828 15 0 0 1 C 540 Total C N O S 0 0 1 D 540 Total C N O S 0 0 1 E 540 Total C N O S 0 0 1 F 540 Total C N O S 0 0 1 F 540 Total C N O S 0 0 1 G 540 Total C N O S 0 0 1 H 540 Total C N O S 0 0 1 H 540 Total C N O S 0 0 1 J 540 Total C N O S 0 0 1 K 540 Total	1	A	540	4353	2752	758	828	15	U	U
1 C 540 Total C N O S A 4353 2752 758 828 15 0 0 1 D 540 Total C N O S A 4353 2752 758 828 15 0 0 1 D 540 Total C N O S A 4353 2752 758 828 15 0 0 1 E 540 Total C N O S A 4353 2752 758 828 15 0 0 1 F 540 Total C N O S A 4353 2752 758 828 15 0 0 1 G 540 Total C N O S A 4353 2752 758 828 15 0 0 1 H 540 Total C N O S A 4353 2752 758 828 15 0 0 1 I 540 Total C N O S A 4353 2752 758 828 15 0 0 1 J 540 Total C N O S A 4353 2752 758 828 15 0 0 1 J 540 Total C N O S A 4353 2752 758 828 15 0 0 1 K 540 Total C N O S A 4353 2752 758 828 15 0 0 1 L 540 Total C N O S A 4353 2752 758 828 15 0 0 1 L 540 Total C N O S A 4353 2752 758 828 15 0 <	1	D	F 40	Total	С	N	О	S	0	0
1 C 540 4353 2752 758 828 15 0 0 1 D 540 Total C N O S 0 0 1 E 540 Total C N O S 0 0 1 F 540 Total C N O S 0 0 1 G 540 Total C N O S 0 0 1 G 540 Total C N O S 0 0 1 H 540 Total C N O S 0 0 1 H 540 Total C N O S 0 0 1 J 540 Total C N O S 0 0 1 J 540 Total C N O S 0 0 1 L 540 Total	1	В	540	4353	2752	758	828	15	U	0
1 D 540 Total C N O S A 4353 2752 758 828 15 0 0 1 E 540 Total C N O S A 4353 2752 758 828 15 0 0 1 E 540 Total C N O S A 4353 2752 758 828 15 0 0 1 F 540 Total C N O S A 4353 2752 758 828 15 0 0 1 G 540 Total C N O S A 4353 2752 758 828 15 0 0 1 H 540 Total C N O S A 4353 2752 758 828 15 0 0 1 I 540 Total C N O S A 4353 2752 758 828 15 0 0 1 J 540 Total C N O S A 4353 2752 758 828 15 0 0 1 J 540 Total C N O S A 4353 2752 758 828 15 0 0 1 K 540 Total C N O S A 4353 2752 758 828 15 0 0 1 L 540 Total C N O S A 4353 2752 758 828 15 0 0 1 L 540 Total C N O S A 4353 2752 758 828 15 0 0	1	C	F.40	Total	С	N	О	S	0	0
1 D 540 4353 2752 758 828 15 0 0 1 E 540 Total C N O S 0 0 1 F 540 Total C N O S 0 0 1 G 540 Total C N O S 0 0 1 H 540 Total C N O S 0 0 1 H 540 Total C N O S 0 0 1 I 540 Total C N O S 0 0 1 J 540 Total C N O S 0 0 1 K 540 Total C N O S 0 0 1 K 540 Total C N O S 0 0 1 L 540 Total	1		540	4353	2752	758	828	15	U	U
1 E 540 Total C N O S A 4353 2752 758 828 15 0 0 1 F 540 Total C N O S A 4353 2752 758 828 15 0 0 1 F 540 Total C N O S A 4353 2752 758 828 15 0 0 1 G 540 Total C N O S A 4353 2752 758 828 15 0 0 1 H 540 Total C N O S A 4353 2752 758 828 15 0 0 1 I 540 Total C N O S A 4353 2752 758 828 15 0 0 1 J 540 Total C N O S A 4353 2752 758 828 15 0 0 1 K 540 Total C N O S A 4353 2752 758 828 15 0 0 1 L 540 Total C N O S A 4353 2752 758 828 15 0 0 1 L 540 Total C N O S A 4353 2752 758 828 15 0 0 1 L 540 Total C N O S A 4353 2752 758 828 15 0 0 1 M 540 Total C N O S A 4353 2752 758 828 15 0 0	1	D	5.40	Total	С	N	О	S	0	0
1 E 540 4353 2752 758 828 15 0 0 1 F 540 Total C N O S 0 0 1 G 540 Total C N O S 0 0 1 H 540 Total C N O S 0 0 1 H 540 Total C N O S 0 0 1 I 540 Total C N O S 0 0 1 J 540 Total C N O S 0 0 1 K 540 Total C N O S 0 0 1 L 540 Total C N O S 0 0 1 M 540 Total C N O S 0 0 1 M 540 Total	1	D	340	4353	2752	758	828	15	U	U
1 F 540 Total C N O S 4353 2752 758 828 15 0 0 1 G 540 Total C N O S 4353 2752 758 828 15 0 0 1 H 540 Total C N O S 4353 2752 758 828 15 0 0 1 H 540 Total C N O S 4353 2752 758 828 15 0 0 1 I 540 Total C N O S 4353 2752 758 828 15 0 0 1 J 540 Total C N O S 4353 2752 758 828 15 0 0 1 K 540 Total C N O S 4353 2752 758 828 15 0 0 1 L 540 Total C N O S 4353 2752 758 828 15 0 0 1 L 540 Total C N O S 4353 2752 758 828 15 0 0 1 L 540 Total C N O S 4353 2752 758 828 15 0 0 1 M 540 Total C N O S 758 828 15 0 0	1	Ŀ	540	Total	С	N	О	S	0	0
1 F 540 4353 2752 758 828 15 0 0 1 G 540 Total C N O S 0 0 1 H 540 Total C N O S 0 0 1 I 540 Total C N O S 0 0 1 J 540 Total C N O S 0 0 1 K 540 Total C N O S 0 0 1 K 540 Total C N O S 0 0 1 L 540 Total C N O S 0 0 1 M 540 Total C N O S 0 0 1 M 540 Total C N O S 0 0 1 M 540 Total	1	E	340	4353	2752	758	828	15	U	U
1 G 540 Total C N O S 4353 2752 758 828 15 0 0 1 H 540 Total C N O S 4353 2752 758 828 15 0 0 1 H 540 Total C N O S 4353 2752 758 828 15 0 0 1 I 540 Total C N O S 4353 2752 758 828 15 0 0 1 J 540 Total C N O S 4353 2752 758 828 15 0 0 1 K 540 Total C N O S 4353 2752 758 828 15 0 0 1 L 540 Total C N O S 4353 2752 758 828 15 0 0 1 L 540 Total C N O S 4353 2752 758 828 15 0 0 1 M 540 Total C N O S 758 828 15 0 0	1	E	540	Total	С	N	О	S	0	0
1 G 540 4353 2752 758 828 15 0 0 1 H 540 Total 4353 C 2752 N 758 O 82 0 0 1 I 540 Total 4353 C 2752 N 758 O 82 0 0 1 J 540 Total 4353 C 2752 N 758 O 82 0 0 1 K 540 Total 4353 C 2752 N 758 O 82 0 0 1 L 540 Total 4353 C 2752 N 758 O 82 0 0 1 M 540 Total 4353 C 2752 N 758 O 82 0 0	1	Г	340	4353	2752	758	828	15	U	U
1 H 540 Total C N O S 4353 2752 758 828 15 0 0 1 I 540 Total C N O S 4353 2752 758 828 15 0 0 1 J 540 Total C N O S 4353 2752 758 828 15 0 0 1 J 540 Total C N O S 4353 2752 758 828 15 0 0 1 K 540 Total C N O S 4353 2752 758 828 15 0 0 1 L 540 Total C N O S 4353 2752 758 828 15 0 0 1 M 540 Total C N O S 4353 2752 758 828 15 0 0	1	С	540	Total	С	N	О	S	0	0
1 H 540 4353 2752 758 828 15 0 0 1 I 540 Total 4353 C 2752 N 758 O 82 0 0 1 J 540 Total 4353 C 2752 N 758 O 82 0 0 1 K 540 Total 4353 C 2752 N 758 O 82 0 0 1 L 540 Total 4353 C 2752 N 758 O 82 0 0 1 M 540 Total Total C N O N O N O O O	1	G	340	4353	2752	758	828	15	U	U
1 I 540 Total C N O S 4353 2752 758 828 15 0 0 1 J 540 Total C N O S 4353 2752 758 828 15 0 0 1 J 540 Total C N O S 4353 2752 758 828 15 0 0 1 K 540 Total C N O S 4353 2752 758 828 15 0 0 1 L 540 Total C N O S 4353 2752 758 828 15 0 0 1 M 540 Total C N O S 4353 2752 758 828 15 0 0 1 M 540 Total C N O S 758 828 15 0 0	1	П	540	Total	С	N	О	S	0	0
1 1 540 4353 2752 758 828 15 0 0 1 J 540 Total C N O S 4353 2752 758 828 15 0 0 1 K 540 Total C N O S 4353 2752 758 828 15 0 0 1 L 540 Total C N O S 4353 2752 758 828 15 0 0 1 M 540 Total C N O S 758 0 0 0 1 M 540 Total C N O S 758 0 0	1	11	540	4353	2752	758	828	15	U	0
1 J 540 Total C N O S 4353 2752 758 828 15 0 0 1 K 540 Total C N O S 4353 2752 758 828 15 0 0 1 L 540 Total C N O S 4353 2752 758 828 15 0 0 1 L 540 Total C N O S 4353 2752 758 828 15 0 0 1 M 540 Total C N O S 758 828 15 0 0 1 M 540 Total C N O S 758 828 15 0 0	1	Т	540	Total	С	N	О	S	0	0
1 J 540 4353 2752 758 828 15 0 0 1 K 540 Total C N O S 0 0 1 L 540 Total C N O S 0 0 1 M 540 Total C N O S 0 0 1 M 540 Total C N O S 0 0	1	1	540	4353	2752	758	828	15	U	U
1 K 540 Total C N O S 4353 2752 758 828 15 0 0 1 L 540 Total C N O S 4353 2752 758 828 15 0 0 1 L 540 Total C N O S 4353 2752 758 828 15 0 0 1 M 540 Total C N O S 0 O O 0	1	Ţ	540	Total	С	N	О	S	0	0
1 K 540 4353 2752 758 828 15 0 0 1 L 540 Total C N O S 0 0 1 M 540 Total C N O S 0 0	1	J	540	4353	2752	758	828	15	0	U
1 L 540 Total C N O S 0 0 1 1 M 540 Total C N O S 0 0	1	I/	540	Total	С	N	О	S	0	0
1 L 540 4353 2752 758 828 15 0 0 1 M 540 Total C N O S 0 0	1	IX	540	4353	2752	758	828	15	U	0
1 M 540 Total C N O S 0 0	1	Т	540	Total	С	N	О	S	0	0
$ \cdot \cdot \cdot \cdot \cdot \cdot \cdot \cdot \cdot \cdot$	1	ш	340	4353	2752	758	828	15	U	
$\begin{array}{ c c c c c c c c c c c c c c c c c c c$	1	М	540	Total	С	N	О	S	0	0
	1	101	340	4353	2752	758	828		U	
1 N 540 Total C N O S 0 0	1	N	540	Total	С	N	О	S	0	0
4353 2752 758 828 15	1	11	340	4353	2752	758	828		U	
1 O 540 Total C N O S 0 0	1	0	540					S	0	0
4353 2752 758 828 15	1		040	4353	2752	758	828		U	
1 P 540 Total C N O S 0 0	1	P	540		С	N		S	0	0
4353 2752 758 828 15	1	1	040		2752		828		U	U
1 Q 540 Total C N O S 0 0	1	0	540			N	О	S	0	0
4353 2752 758 828 15	1	~	040	4353	2752	758	828	15	0	0



 $Continued\ from\ previous\ page...$

Mol	Chain	$oxed{ egin{array}{c} \mathbf{Residues} \end{array} }$	<i>yc</i>	A t	oms			AltConf	Trace
10101		residues	Total	$\frac{110}{\mathrm{C}}$	N	0	S		Trace
1	R	540	4353	2752	758	828	15	0	0
	~	1.5	Total	C	N	0	S		_
1	S	540	4353	2752	758	828	15	0	0
1	TD.	7 40	Total	С	N	О	S	0	0
1	Т	540	4353	2752	758	828	15	0	0
1	U	5.40	Total	С	N	О	S	0	0
1	U	540	4353	2752	758	828	15	0	0
1	V	540	Total	С	N	О	S	0	0
1	V	040	4353	2752	758	828	15	U	U
1	W	540	Total	\mathbf{C}	N	Ο	S	0	0
1	**	910	4353	2752	758	828	15	O	0
1	X	540	Total	С	N	Ο	\mathbf{S}	0	0
	11	3 10	4353	2752	758	828	15		
1	Y	540	Total	С	N	0	S	0	0
			4353	2752	758	828	15	-	
1	Z	540	Total	C	N	0	S	0	0
			4353	2752	758	828	15		
1	0	540	Total	C	N	0	S	0	0
			4353	$\frac{2752}{C}$	$\frac{758}{N}$	828	$\frac{15}{S}$		
1	1	540	Total 4353	2752	758	O 828	5 15	0	0
			Total	$\frac{2732}{C}$	138 N	020	$\frac{15}{S}$		
1	2	540	4353	2752	758	828	5 15	0	0
			Total	$\frac{2132}{C}$	N	O 0 0 0 0 0 0 0 0 0 0 0 0 0 0 0 0 0 0 0	$\frac{15}{S}$		
1	3	540	4353	2752	758	828	15	0	0
			Total	C	$\frac{100}{N}$	O	$\frac{10}{S}$		
1	4	540	4353	2752	758	828	15	0	0
	_	- 10	Total	C	N	0	S		
1	5	540	4353	2752	758	828	15	0	0
1		7.40	Total	С	N	О	S	0	0
1	a	540	4353	2752	758	828	15	0	0
1	b	5.40	Total	С	N	О	S	0	0
1	D	540	4353	2752	758	828	15	0	0
1	С	540	Total	С	N	О	S	0	0
1		940	4353	2752	758	828	15	U	U
1	d	540	Total	С	N	О	S	0	0
1	u	040	4353	2752	758	828	15	U	U
1	e	540	Total	С	N	Ο	S	0	0
1		0.10	4353	2752	758	828	15	0	U
1	f	540	Total	С	N	0	S	0	0
_	_	1 940	4353	2752	758	828	15		



 $Continued\ from\ previous\ page...$

1 g 540 Total C N O S S 828 15 0 0 1 h 540 Total C N O S S 828 15 0 0 1 h 540 Total C N O S S 828 15 0 0 1 i 540 Total C N O S S 828 15 0 0 1 j 540 Total C N O S S 828 15 0 0 1 k 540 Total C N O S 828 15 0 0 1 k 540 Total C N O S 828 15 0 0 1 h 540 Total C N O S 828 15 0 0 1 n 540 Total C N O S 828 15 0 0 1 m 540 Total C N O S 828 15 0 0 1 n 540 Total C N O S 828 15 0 0 1 p 540 Total C N O S 828 15 0 0 1 p 540 Total C N O S 828 15 0 0 1	Mol	Chain	Residues	9	At	oms			AltConf	Trace
1 h 540 Total C N O S S S28 15 0 0 1 i 540 Total C N O S S S28 15 0 0 1 i 540 Total C N O S S S28 15 0 0 1 j 540 Total C N O S S S28 15 0 0 1 j 540 Total C N O S S S28 15 0 0 1 k 540 Total C N O S S S28 15 0 0 1 k 540 Total C N O S S S28 15 0 0 1 m 540 Total C N O S S S28 15 0 0 1 m 540 Total C N O S S S28 15 0 0 1 n 540 Total C N O S S28 15 0 0 1 n 540 Total C N O S S28 15 0 0 1 p 540 Total C N O S S28 15 0 0 1 p 540 Total C N O S S28 15 0 0 1 </td <td>-1</td> <td></td> <td>540</td> <td>Total</td> <td>С</td> <td>N</td> <td>О</td> <td>S</td> <td>0</td> <td>0</td>	-1		5 40	Total	С	N	О	S	0	0
$\begin{array}{c ccccccccccccccccccccccccccccccccccc$	1	g	540	4353	2752	758	828	15	0	0
1 i 540 Total C N O S S 2752 758 828 15 0 0 1 j 540 Total C N O S 4353 2752 758 828 15 0 0 1 j 540 Total C N O S 4353 2752 758 828 15 0 0 1 k 540 Total C N O S 828 15 0 0 1 k 540 Total C N O S 828 15 0 0 1 m 540 Total C N O S 828 15 0 0 1 m 540 Total C N O S 828 15 0 0 1 m 540 Total C N O S 828 15 0 0 1 n 540 Total C N O S 828 15 0 0 1 p 540 Total C N O S 828 15 0 0 1 p 540 Total C N O S 828 15 0 0 1 p 540 Total C N O S 828 15 0 0 1 p 540 Total C N O S 828 15 0 0 1 p 540 Total C N O S 828 15 0 0 <tr< td=""><td>1</td><td>1</td><td>F 40</td><td>Total</td><td>С</td><td>N</td><td>О</td><td>S</td><td>0</td><td>0</td></tr<>	1	1	F 40	Total	С	N	О	S	0	0
1 1 540 4353 2752 758 828 15 0 0 1 j 540 Total C N O S 0 0 1 k 540 Total C N O S 0 0 1 k 540 Total C N O S 0 0 1 n 540 Total C N O S 0 0 1 m 540 Total C N O S 0 0 1 n 540 Total C N O S 0 0 1 p 540 Total C N O S 0 0 1 p 540 Total C N O S 0 0 1 q 540 Total C N O S 0 0 1 q 540 Total	1	n	540	4353	2752	758	828	15	0	U
1 j 540 Total C N O S 0 0 1 k 540 Total C N O S 0 0 1 k 540 Total C N O S 0 0 1 l 540 Total C N O S 0 0 1 m 540 Total C N O S 0 0 1 m 540 Total C N O S 0 0 1 n 540 Total C N O S 0 0 1 o 540 Total C N O S 0 0 1 p 540 Total C N O S 0 0 1 p 540 Total C N O S 0 0 1 p 540 Total	1	<u>.</u>	F 40	Total	С	N	О	S	0	0
$\begin{array}{c ccccccccccccccccccccccccccccccccccc$	1	1	540	4353	2752	758	828	15	U	U
1 k 540 Total C N O S S S S S S S S S S S S S S S S S S	1	:	5.40	Total	С	N	О	S	0	0
$\begin{array}{c ccccccccccccccccccccccccccccccccccc$	1	J	340	4353	2752	758	828	15	U	U
$\begin{array}{c ccccccccccccccccccccccccccccccccccc$	1	1-	540	Total	С	N	О	S	0	0
$\begin{array}{c ccccccccccccccccccccccccccccccccccc$	1	K	340	4353	2752	758	828	15	U	U
$\begin{array}{c ccccccccccccccccccccccccccccccccccc$	1	1	5.40	Total	С	N	О	S	0	0
$\begin{array}{c ccccccccccccccccccccccccccccccccccc$	1	1	340	4353	2752	758	828	15	U	U
$\begin{array}{c ccccccccccccccccccccccccccccccccccc$	1	100	540	Total	С	N	О	S	0	0
$\begin{array}{c ccccccccccccccccccccccccccccccccccc$	1	1111	340	4353	2752	758	828	15	U	U
$\begin{array}{c ccccccccccccccccccccccccccccccccccc$	1	n	540	Total	С	N	О	S	0	0
$\begin{array}{c ccccccccccccccccccccccccccccccccccc$	1	11	340	4353	2752	758	828	15	U	U
1 p 540 Total C N O S A 4353 2752 758 828 15 0 0 1 q 540 Total C N O S A 4353 2752 758 828 15 0 0 1 q 540 Total C N O S A 4353 2752 758 828 15 0 0 1 r 540 Total C N O S A 4353 2752 758 828 15 0 0 1 s 540 Total C N O S A 4353 2752 758 828 15 0 0 1 t 540 Total C N O S A 4353 2752 758 828 15 0 0 1 u 540 Total C N O S A 4353 2752 758 828 15 0 0 1 u 540 Total C N O S A 4353 2752 758 828 15 0 0 1 v 540 Total C N O S A 4353 2752 758 828 15 0 0 1 w 540 Total C N O S A 4353 2752 758 828 15 0 0 1 x 540 Total C N O S A 4353 2752 758 828 15 0 0 1 y 540 Total C N O S A 4353 2752 758 828 15 0 0 1 y 540 Total C N O S A 4353 2752 758 828 15 0 <	1		540	Total	С	N	О	S	0	0
$\begin{array}{c ccccccccccccccccccccccccccccccccccc$	1	O	340	4353	2752	758	828	15	U	U
1 q 540 Total C N O S A 4353 2752 758 828 15 0 0 1 r 540 Total C N O S A 4353 2752 758 828 15 0 0 1 r 540 Total C N O S A 4353 2752 758 828 15 0 0 1 s 540 Total C N O S A 4353 2752 758 828 15 0 0 1 t 540 Total C N O S A 4353 2752 758 828 15 0 0 1 u 540 Total C N O S A 4353 2752 758 828 15 0 0 1 v 540 Total C N O S A 4353 2752 758 828 15 0 0 1 w 540 Total C N O S A 4353 2752 758 828 15 0 0 1 x 540 Total C N O S A 4353 2752 758 828 15 0 0 1 y 540 Total C N O S A 4353 2752 758 828 15 0 0 1 y 540 Total C N O S A 4353 2752 758 828 15 0 0 1 y 540 Total C N O S A 4353 2752 758 828 15 0 0 1 y 540 Total C N O S A 4353 2752 758 828 15 0 <	1		F.40	Total	С	N	О	S	0	0
$\begin{array}{c ccccccccccccccccccccccccccccccccccc$	1	p	540	4353	2752	758	828	15	U	U
1 r 540 Total C N O S 4353 2752 758 828 15 0 0 1 r 540 Total C N O S 4353 2752 758 828 15 0 0 1 s 540 Total C N O S 4353 2752 758 828 15 0 0 1 t 540 Total C N O S 4353 2752 758 828 15 0 0 1 u 540 Total C N O S 4353 2752 758 828 15 0 0 1 v 540 Total C N O S 4353 2752 758 828 15 0 0 1 w 540 Total C N O S 4353 2752 758 828 15 0 0 1 x 540 Total C N O S 4353 2752 758 828 15 0 0 1 x 540 Total C N O S 4353 2752 758 828 15 0 0 1 y 540 Total C N O S 4353 2752 758 828 15 0 0 1 z 540 Total C N O S 5 828 15 0 0 1 z 540 Total C N O S 5 828 15 0 0 1 6 540 Total C N O S 5 920 0 0	1		F.40	Total	С	N	О	S	0	0
$\begin{array}{c ccccccccccccccccccccccccccccccccccc$	1	q	540	4353	2752	758	828	15	U	U
$\begin{array}{c ccccccccccccccccccccccccccccccccccc$	1		F.40	Total	С	N	О	S	0	0
1 s 540 4353 2752 758 828 15 0 0 1 t 540 Total C N O S 0 0 1 u 540 Total C N O S 0 0 1 v 540 Total C N O S 0 0 1 w 540 Total C N O S 0 0 1 w 540 Total C N O S 0 0 1 x 540 Total C N O S 0 0 1 y 540 Total C N O S 0 0 1 z 540 Total C N O S 0 0 1 z 540 Total C N O S 0 0 1 6 540 Total	1	r	540	4353	2752	758	828	15	U	U
$\begin{array}{c ccccccccccccccccccccccccccccccccccc$	1	_	F.40	Total	С	N	О	S	0	0
$\begin{array}{c ccccccccccccccccccccccccccccccccccc$	1	S	540	4353	2752	758	828	15	U	U
$\begin{array}{c ccccccccccccccccccccccccccccccccccc$	1	4	5.40	Total	С	N	О	S	0	0
$\begin{array}{c ccccccccccccccccccccccccccccccccccc$	1	l l	340	4353	2752	758	828	15	U	U
$\begin{array}{c ccccccccccccccccccccccccccccccccccc$	1		5.40	Total	С	N	О	S	0	0
1 v 540 4353 2752 758 828 15 0 0 1 w 540 Total C N O S 4353 2752 758 828 15 0 0 1 x 540 Total C N O S 4353 2752 758 828 15 0 0 1 y 540 Total C N O S 4353 2752 758 828 15 0 0 1 z 540 Total C N O S 4353 2752 758 828 15 0 0 1 6 540 Total C N O S 758 828 15 0 0	1	u	340	4353	2752	758	828	15	U	U
$\begin{array}{c ccccccccccccccccccccccccccccccccccc$	1	**	540	Total	С	N	О	S	0	0
1 w 540 4353 2752 758 828 15 0 0 1 x 540 Total C N O S 4353 2752 758 828 15 0 0 1 y 540 Total C N O S 4353 2752 758 828 15 0 0 1 z 540 Total C N O S 4353 2752 758 828 15 0 0 1 6 540 Total C N O S 758 828 15 0 0	1	V	540	4353	2752	758	828	15	0	U
1 x 540 Total C N O S 4353 2752 758 828 15 0 0 1 y 540 Total C N O S 4353 2752 758 828 15 0 0 1 y 540 Total C N O S 4353 2752 758 828 15 0 0 1 z 540 Total C N O S 4353 2752 758 828 15 0 0 1 6 540 Total C N O S 758 828 15 0 0	1	***	540	Total	С	N	О	S	0	0
1 x 540 4353 2752 758 828 15 0 0 1 y 540 Total C N O S 4353 2752 758 828 15 0 0 1 z 540 Total C N O S 4353 2752 758 828 15 0 0 1 6 540 Total C N O S 758 0 0 0	1	W	340	4353	2752	758	828	15	U	U
1 y 540 Total C N O S 4353 2752 758 828 15 0 0 1 z 540 Total C N O S 4353 2752 758 828 15 0 0 1 z 540 Total C N O S 4353 2752 758 828 15 0 0 1 6 540 Total C N O S 0 0 0	1	77	540	Total	С	N	О	S	0	0
1 y 540 4353 2752 758 828 15 0 0 1 z 540 Total C N O S 4353 2752 758 828 15 0 0 1 6 540 Total C N O S O O O 0		X	940	4353	2752	758	828	15	U	U
1 z 540 Total C N O S 0 0 0 1 6 540 Total C N O S 0 0 0	1	17	540	Total	С	N	О	S	0	0
1 z 540 4353 2752 758 828 15 0 0 1 6 540 Total C N O S 0	1	У	940	4353	2752	758	828	15	U	U
1 6 540 Total C N O S 0 0	1	-	540	Total	С	N	О	S	n	n
	1	Z	040	4353	2752	758	828	15	U	U
4353 2752 758 828 15	1	6	540	Total	С	N	О	S	n	U
	1	U	940	4353	2752	758	828	15	U	U



Continued from previous page...

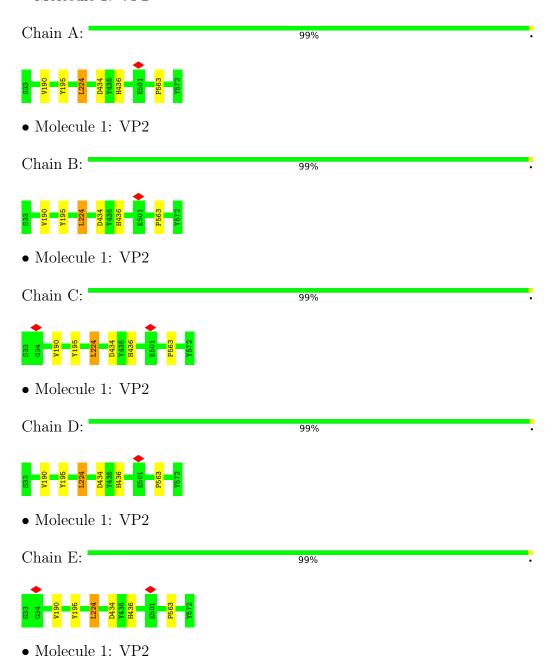
Mol	Chain	Residues		At	oms			AltConf	Trace
1	7	540	Total 4353	C 2752	N 758	O 828	S 15	0	0



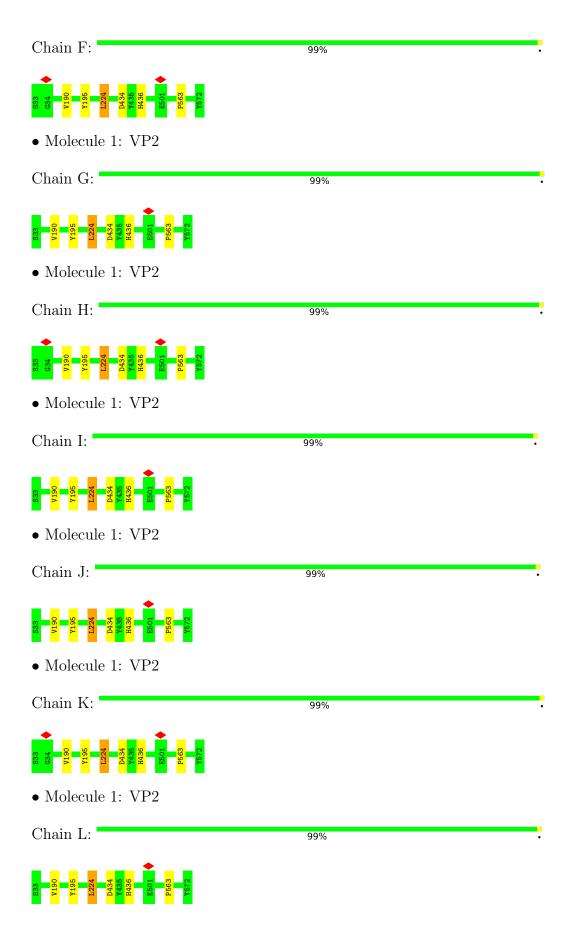
3 Residue-property plots (i)

These plots are drawn for all protein, RNA, DNA and oligosaccharide chains in the entry. The first graphic for a chain summarises the proportions of the various outlier classes displayed in the second graphic. The second graphic shows the sequence view annotated by issues in geometry and atom inclusion in map density. Residues are color-coded according to the number of geometric quality criteria for which they contain at least one outlier: green = 0, yellow = 1, orange = 2 and red = 3 or more. A red diamond above a residue indicates a poor fit to the EM map for this residue (all-atom inclusion < 40%). Stretches of 2 or more consecutive residues without any outlier are shown as a green connector. Residues present in the sample, but not in the model, are shown in grey.

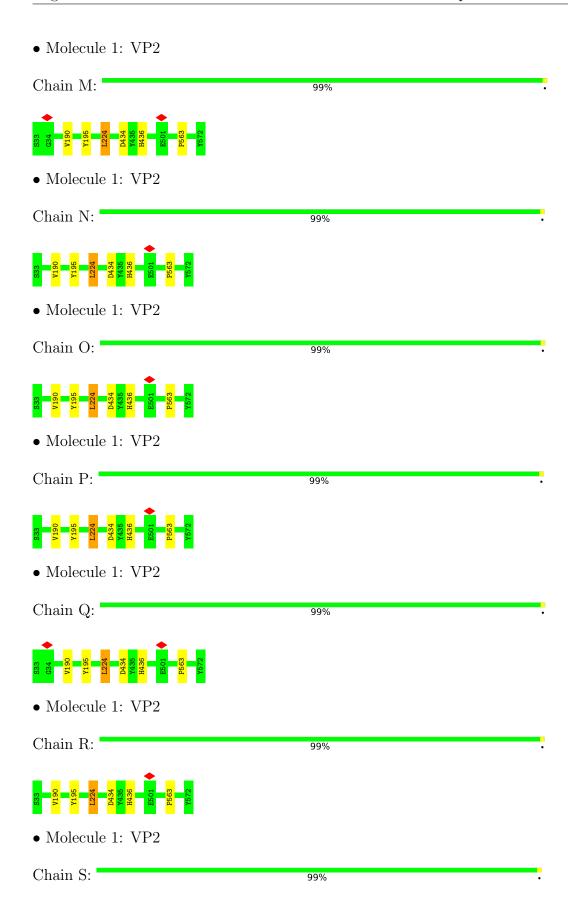
• Molecule 1: VP2






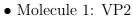




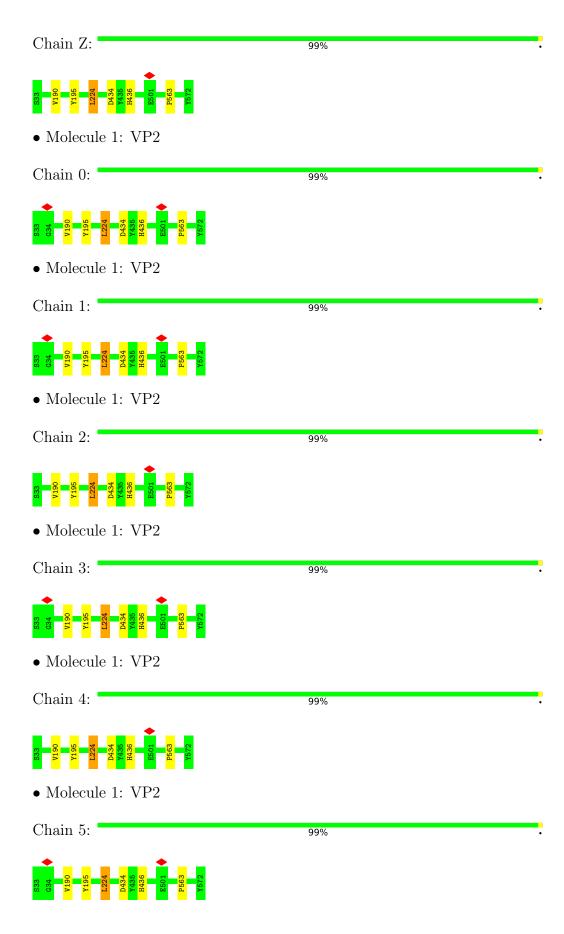












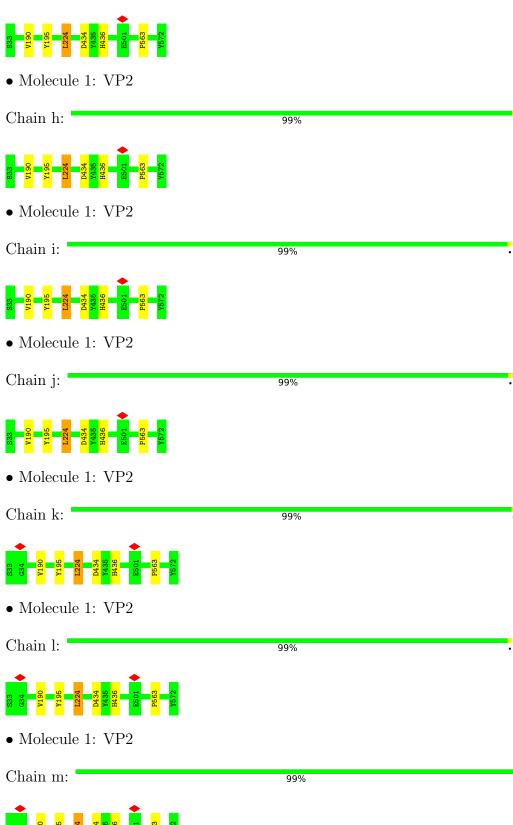


Chain g:

• Molecule 1: VP2	
Chain a:	99%
233 4190 1190	
• Molecule 1: VP2	
Chain b:	99%
833 634 4190 11224 11224 1436	
• Molecule 1: VP2	
Chain c:	99%
S33 V190 V190 D434 V436 H436 E601 V672	
• Molecule 1: VP2	
Chain d:	99%
S33 V190 V190 V135 H435 H436 H436 H436 H436 H436 H436 H436	
• Molecule 1: VP2	
Chain e:	99%
833 V 190 V 190 V 196 V 193 V	
• Molecule 1: VP2	
Chain f:	99%
833 034 V190 V190 V196 H436 H436 H436 H636 ES01 P563 Y572	
• Molecule 1: VP2	



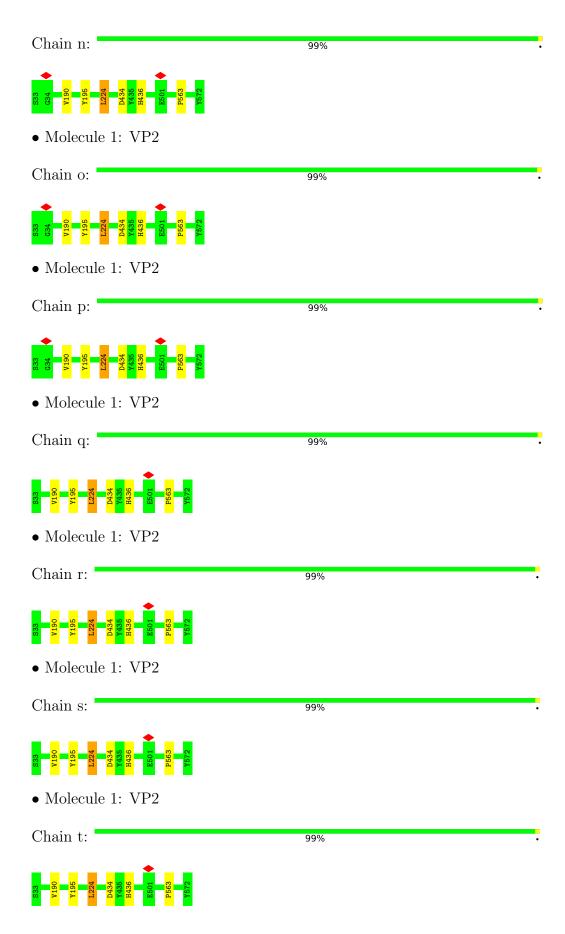
99%





• Molecule 1: VP2









• Molecule 1: VP2	
Chain u:	99%
833 1196 11224 11224 11436 114	
• Molecule 1: VP2	
Chain v:	99%
833 1136 11224 11224 11436 114	
• Molecule 1: VP2	
Chain w:	99%
833 V190 V190 V195 E501 P663 F672	
• Molecule 1: VP2	
Chain x:	99%
Chain x:	99%
Chain x: Molecule 1: VP2	99%
S33 V190 V190 F124 F135 F1436 F65 F65 F672	99%
• Molecule 1: VP2	
• Molecule 1: VP2	
• Molecule 1: VP2 Chain y:	
• Molecule 1: VP2 Chain y: • Molecule 1: VP2	99%
• Molecule 1: VP2 Chain y: • Molecule 1: VP2	99%





• Molecule 1: VP2

Chain 7: 99%





4 Experimental information (i)

Property	Value	Source
EM reconstruction method	SINGLE PARTICLE	Depositor
Imposed symmetry	POINT, Not provided	
Number of particles used	5234	Depositor
Resolution determination method	FSC 0.143 CUT-OFF	Depositor
CTF correction method	PHASE FLIPPING AND AMPLITUDE	Depositor
	CORRECTION	
Microscope	FEI TITAN KRIOS	Depositor
Voltage (kV)	300	Depositor
Electron dose $(e^-/\text{Å}^2)$	75	Depositor
Minimum defocus (nm)	Not provided	
Maximum defocus (nm)	Not provided	
Magnification	Not provided	
Image detector	GATAN K2 SUMMIT (4k x 4k)	Depositor
Maximum map value	15.310	Depositor
Minimum map value	-8.385	Depositor
Average map value	0.000	Depositor
Map value standard deviation	1.000	Depositor
Recommended contour level	1.0	Depositor
Map size (Å)	380.53998, 380.53998, 380.53998	wwPDB
Map dimensions	359, 359, 359	wwPDB
Map angles (°)	90.0, 90.0, 90.0	wwPDB
Pixel spacing (Å)	1.06, 1.06, 1.06	Depositor



5 Model quality (i)

5.1 Standard geometry (i)

The Z score for a bond length (or angle) is the number of standard deviations the observed value is removed from the expected value. A bond length (or angle) with |Z| > 5 is considered an outlier worth inspection. RMSZ is the root-mean-square of all Z scores of the bond lengths (or angles).

N / L - 1	Cl :-	Bond	lengths	В	ond angles
Mol	Chain	RMSZ	# Z > 5	RMSZ	# Z > 5
1	0	0.45	0/4500	0.57	1/6155 (0.0%)
1	1	0.45	0/4500	0.57	1/6155 (0.0%)
1	2	0.45	0/4500	0.57	1/6155 (0.0%)
1	3	0.45	0/4500	0.57	1/6155 (0.0%)
1	4	0.45	0/4500	0.57	1/6155 (0.0%)
1	5	0.45	0/4500	0.57	1/6155 (0.0%)
1	6	0.45	0/4500	0.57	1/6155 (0.0%)
1	7	0.45	0/4500	0.57	1/6155 (0.0%)
1	A	0.45	0/4500	0.57	1/6155 (0.0%)
1	В	0.45	0/4500	0.57	1/6155 (0.0%)
1	С	0.45	0/4500	0.57	1/6155 (0.0%)
1	D	0.45	0/4500	0.57	1/6155 (0.0%)
1	Е	0.45	0/4500	0.57	1/6155 (0.0%)
1	F	0.45	0/4500	0.57	1/6155~(0.0%)
1	G	0.45	0/4500	0.57	1/6155~(0.0%)
1	Н	0.45	0/4500	0.57	1/6155~(0.0%)
1	I	0.45	0/4500	0.57	1/6155 (0.0%)
1	J	0.45	0/4500	0.57	1/6155~(0.0%)
1	K	0.45	0/4500	0.57	1/6155 (0.0%)
1	L	0.45	0/4500	0.57	1/6155~(0.0%)
1	M	0.45	0/4500	0.57	1/6155~(0.0%)
1	N	0.45	0/4500	0.57	1/6155~(0.0%)
1	О	0.45	0/4500	0.57	1/6155~(0.0%)
1	Р	0.45	0/4500	0.57	$1/6155 \ (0.0\%)$
1	Q	0.45	0/4500	0.57	1/6155 (0.0%)
1	R	0.45	0/4500	0.57	1/6155~(0.0%)
1	S	0.45	0/4500	0.57	1/6155~(0.0%)
1	Т	0.45	0/4500	0.57	1/6155~(0.0%)
1	U	0.45	0/4500	0.57	1/6155 (0.0%)
1	V	0.45	0/4500	0.57	1/6155 (0.0%)
1	W	0.45	0/4500	0.57	1/6155 (0.0%)
1	X	0.45	0/4500	0.57	1/6155 (0.0%)
1	Y	0.45	0/4500	0.57	1/6155 (0.0%)
1	Z	0.45	0/4500	0.57	1/6155~(0.0%)



Mal Clasic		Bond lengths		Bond angles		
Mol	Chain	RMSZ	# Z > 5	RMSZ	$# Z > 5$	
1	a	0.45	0/4500	0.57	1/6155 (0.0%)	
1	b	0.45	0/4500	0.57	1/6155 (0.0%)	
1	С	0.45	0/4500	0.57	1/6155 (0.0%)	
1	d	0.45	0/4500	0.57	1/6155 (0.0%)	
1	е	0.45	0/4500	0.57	1/6155 (0.0%)	
1	f	0.45	0/4500	0.57	1/6155 (0.0%)	
1	g	0.45	0/4500	0.57	1/6155 (0.0%)	
1	h	0.45	0/4500	0.57	1/6155 (0.0%)	
1	i	0.45	0/4500	0.57	1/6155 (0.0%)	
1	j	0.45	0/4500	0.57	1/6155 (0.0%)	
1	k	0.45	0/4500	0.57	1/6155 (0.0%)	
1	1	0.45	0/4500	0.57	1/6155 (0.0%)	
1	m	0.45	0/4500	0.57	1/6155 (0.0%)	
1	n	0.45	0/4500	0.57	1/6155 (0.0%)	
1	О	0.45	0/4500	0.57	1/6155 (0.0%)	
1	р	0.45	0/4500	0.57	1/6155 (0.0%)	
1	q	0.45	0/4500	0.57	1/6155 (0.0%)	
1	r	0.45	0/4500	0.57	1/6155 (0.0%)	
1	s	0.45	0/4500	0.57	1/6155 (0.0%)	
1	t	0.45	0/4500	0.57	1/6155 (0.0%)	
1	u	0.45	0/4500	0.57	1/6155 (0.0%)	
1	V	0.45	0/4500	0.57	1/6155 (0.0%)	
1	W	0.45	0/4500	0.57	1/6155 (0.0%)	
1	X	0.45	0/4500	0.57	1/6155 (0.0%)	
1	У	0.45	0/4500	0.57	1/6155 (0.0%)	
1	Z	0.45	0/4500	0.57	1/6155 (0.0%)	
All	All	0.45	0/270000	0.57	60/369300 (0.0%)	

Chiral center outliers are detected by calculating the chiral volume of a chiral center and verifying if the center is modelled as a planar moiety or with the opposite hand. A planarity outlier is detected by checking planarity of atoms in a peptide group, atoms in a mainchain group or atoms of a sidechain that are expected to be planar.

Mol	Chain	#Chirality outliers	#Planarity outliers
1	0	0	3
1	1	0	3
1	2	0	3
1	3	0	3
1	4	0	3
1	5	0	3
1	6	0	3
1	7	0	3



Continued from previous page...

Mol	Chain	#Chirality outliers	#Planarity outliers
1	A		
1	B	0	3
1	С	0	
	D	0	3
1		0	3
1	E F	0	3
1		0	3
1	G	0	3
1	H	0	3
1	I	0	3
1	J	0	3
1	K	0	3
1	L	0	3
1	M	0	3
1	N	0	3
1	0	0	3
1	Р	0	3
1	Q	0	3
1	R	0	3
1	S	0	3
1	Т	0	3
1	U	0	3
1	V	0	3
1	W	0	3
1	X	0	3
1	Y	0	3
1	Z	0	3
1	a	0	3
1	b	0	3
1	c	0	3
1	d	0	3
1	e	0	3
1	f	0	3
1	g	0	3
1	h	0	3
1	i	0	3
1	j	0	3
1	k	0	3
1	l	0	3
1	m	0	3
1	n	0	3
1	О	0	3
1	р	0	3



Continued from previous page...

Mol	Chain	#Chirality outliers	#Planarity outliers
1	q	0	3
1	r	0	3
1	\mathbf{s}	0	3
1	t	0	3
1	u	0	3
1	V	0	3
1	W	0	3
1	X	0	3
1	У	0	3
1	${f z}$	0	3
All	All	0	180

There are no bond length outliers.

All (60) bond angle outliers are listed below:

Mol	Chain	Res	Type	Atoms	\mathbf{Z}	$Observed(^o)$	$Ideal(^{o})$
1	N	224	LEU	CA-CB-CG	5.43	127.79	115.30
1	h	224	LEU	CA-CB-CG	5.43	127.79	115.30
1	3	224	LEU	CA-CB-CG	5.43	127.78	115.30
1	е	224	LEU	CA-CB-CG	5.42	127.78	115.30
1	k	224	LEU	CA-CB-CG	5.42	127.78	115.30
1	1	224	LEU	CA-CB-CG	5.42	127.77	115.30
1	С	224	LEU	CA-CB-CG	5.42	127.77	115.30
1	Н	224	LEU	CA-CB-CG	5.42	127.77	115.30
1	I	224	LEU	CA-CB-CG	5.42	127.77	115.30
1	U	224	LEU	CA-CB-CG	5.42	127.77	115.30
1	f	224	LEU	CA-CB-CG	5.42	127.77	115.30
1	p	224	LEU	CA-CB-CG	5.42	127.77	115.30
1	Z	224	LEU	CA-CB-CG	5.42	127.76	115.30
1	u	224	LEU	CA-CB-CG	5.42	127.76	115.30
1	F	224	LEU	CA-CB-CG	5.42	127.76	115.30
1	J	224	LEU	CA-CB-CG	5.42	127.76	115.30
1	K	224	LEU	CA-CB-CG	5.42	127.76	115.30
1	S	224	LEU	CA-CB-CG	5.42	127.76	115.30
1	X	224	LEU	CA-CB-CG	5.42	127.76	115.30
1	2	224	LEU	CA-CB-CG	5.42	127.76	115.30
1	5	224	LEU	CA-CB-CG	5.42	127.76	115.30
1	a	224	LEU	CA-CB-CG	5.42	127.76	115.30
1	У	224	LEU	CA-CB-CG	5.42	127.76	115.30
1	M	224	LEU	CA-CB-CG	5.42	127.75	115.30
1	Т	224	LEU	CA-CB-CG	5.42	127.75	115.30
1	W	224	LEU	CA-CB-CG	5.42	127.75	115.30



 $Continued\ from\ previous\ page...$

Mol	Chain	Res	Type	Atoms	Z	$Observed(^o)$	$Ideal(^{o})$
1	Y	224	LEU	CA-CB-CG	5.42	127.75	115.30
1	1	224	LEU	CA-CB-CG	5.42	127.75	115.30
1	b	224	LEU	CA-CB-CG	5.42	127.76	115.30
1	i	224	LEU	CA-CB-CG	5.42	127.76	115.30
1	n	224	LEU	CA-CB-CG	5.42	127.75	115.30
1	О	224	LEU	CA-CB-CG	5.42	127.75	115.30
1	Z	224	LEU	CA-CB-CG	5.42	127.76	115.30
1	7	224	LEU	CA-CB-CG	5.42	127.75	115.30
1	A	224	LEU	CA-CB-CG	5.41	127.75	115.30
1	L	224	LEU	CA-CB-CG	5.41	127.75	115.30
1	4	224	LEU	CA-CB-CG	5.41	127.75	115.30
1	С	224	LEU	CA-CB-CG	5.41	127.75	115.30
1	g	224	LEU	CA-CB-CG	5.41	127.75	115.30
1	j	224	LEU	CA-CB-CG	5.41	127.75	115.30
1	q	224	LEU	CA-CB-CG	5.41	127.75	115.30
1	r	224	LEU	CA-CB-CG	5.41	127.75	115.30
1	s	224	LEU	CA-CB-CG	5.41	127.75	115.30
1	6	224	LEU	CA-CB-CG	5.41	127.75	115.30
1	В	224	LEU	CA-CB-CG	5.41	127.74	115.30
1	P	224	LEU	CA-CB-CG	5.41	127.74	115.30
1	V	224	LEU	CA-CB-CG	5.41	127.74	115.30
1	d	224	LEU	CA-CB-CG	5.41	127.74	115.30
1	t	224	LEU	CA-CB-CG	5.41	127.74	115.30
1	V	224	LEU	CA-CB-CG	5.41	127.74	115.30
1	W	224	LEU	CA-CB-CG	5.41	127.74	115.30
1	X	224	LEU	CA-CB-CG	5.41	127.74	115.30
1	O	224	LEU	CA-CB-CG	5.41	127.74	115.30
1	R	224	LEU	CA-CB-CG	5.41	127.74	115.30
1	G	224	LEU	CA-CB-CG	5.41	127.73	115.30
1	D	224	LEU	CA-CB-CG	5.40	127.72	115.30
1	Е	224	LEU	CA-CB-CG	5.40	127.71	115.30
1	Q	224	LEU	CA-CB-CG	5.40	127.71	115.30
1	0	224	LEU	CA-CB-CG	5.40	127.71	115.30
1	m	224	LEU	CA-CB-CG	5.38	127.69	115.30

There are no chirality outliers.

All (180) planarity outliers are listed below:

Mol	Chain	Res	Type	Group
1	0	195	TYR	Peptide
1	0	434	ASP	Peptide
1	0	563	PRO	Peptide



Continued from previous page...

	nued from			
Mol	Chain	Res	Type	Group
1	1	195	TYR	Peptide
1	1	434	ASP	Peptide
1	1	563	PRO	Peptide
1	2	195	TYR	Peptide
1	2	434	ASP	Peptide
1	2	563	PRO	Peptide
1	3	195	TYR	Peptide
1	3	434	ASP	Peptide
1	3	563	PRO	Peptide
1	4	195	TYR	Peptide
1	4	434	ASP	Peptide
1	4	563	PRO	Peptide
1	5	195	TYR	Peptide
1	5	434	ASP	Peptide
1	5	563	PRO	Peptide
1	6	195	TYR	Peptide
1	6	434	ASP	Peptide
1	6	563	PRO	Peptide
1	7	195	TYR	Peptide
1	7	434	ASP	Peptide
1	7	563	PRO	Peptide
1	A	195	TYR	Peptide
1	A	434	ASP	Peptide
1	A	563	PRO	Peptide
1	В	195	TYR	Peptide
1	В	434	ASP	Peptide
1	В	563	PRO	Peptide
1	С	195	TYR	Peptide
1	С	434	ASP	Peptide
1	С	563	PRO	Peptide
1	D	195	TYR	Peptide
1	D	434	ASP	Peptide
1	D	563	PRO	Peptide
1	Е	195	TYR	Peptide
1	Е	434	ASP	Peptide
1	Е	563	PRO	Peptide
1	F	195	TYR	Peptide
1	F	434	ASP	Peptide
1	F	563	PRO	Peptide
1	G	195	TYR	Peptide
1	G	434	ASP	Peptide
1	G	563	PRO	Peptide



Continued from previous page...

Continued from previous page							
Mol	Chain	Res	Type	Group			
1	Н	195	TYR	Peptide			
1	Н	434	ASP	Peptide			
1	Н	563	PRO	Peptide			
1	I	195	TYR	Peptide			
1	I	434	ASP	Peptide			
1	I	563	PRO	Peptide			
1	J	195	TYR	Peptide			
1	J	434	ASP	Peptide			
1	J	563	PRO	Peptide			
1	K	195	TYR	Peptide			
1	K	434	ASP	Peptide			
1	K	563	PRO	Peptide			
1	L	195	TYR	Peptide			
1	L	434	ASP	Peptide			
1	L	563	PRO	Peptide			
1	M	195	TYR	Peptide			
1	M	434	ASP	Peptide			
1	M	563	PRO	Peptide			
1	N	195	TYR	Peptide			
1	N	434	ASP	Peptide			
1	N	563	PRO	Peptide			
1	О	195	TYR	Peptide			
1	О	434	ASP	Peptide			
1	О	563	PRO	Peptide			
1	Р	195	TYR	Peptide			
1	Р	434	ASP	Peptide			
1	Р	563	PRO	Peptide			
1	Q	195	TYR	Peptide			
1	Q	434	ASP	Peptide			
1	Q	563	PRO	Peptide			
1	R	195	TYR	Peptide			
1	R	434	ASP	Peptide			
1	R	563	PRO	Peptide			
1	S	195	TYR	Peptide			
1	S	434	ASP	Peptide			
1	S	563	PRO	Peptide			
1	Т	195	TYR	Peptide			
1	Т	434	ASP	Peptide			
1	Т	563	PRO	Peptide			
1	U	195	TYR	Peptide			
1	U	434	ASP	Peptide			
1	U	563	PRO	Peptide			



Continued from previous page...

Mol	nued fron Chain	Res	Type	Group
1	V	195	TYR	Peptide
1	V	434	ASP	Peptide
1	V	563	PRO	Peptide
1	W	195	TYR	Peptide
1	W	434	ASP	Peptide
1	W	563	PRO	Peptide
1	X	195	TYR	Peptide
1	X	434	ASP	Peptide
1	X	563	PRO	Peptide
1	Y	195	TYR	Peptide
1	Y	434	ASP	Peptide
1	Y	563	PRO	Peptide
1	Z	195	TYR	Peptide
1	Z	434	ASP	Peptide
1	Z	563	PRO	Peptide
1	a	195	TYR	Peptide
1	a	434	ASP	Peptide
1	a	563	PRO	Peptide
1	b	195	TYR	Peptide
1	b	434	ASP	Peptide
1	b	563	PRO	Peptide
1	С	195	TYR	Peptide
1	С	434	ASP	Peptide
1	С	563	PRO	Peptide
1	d	195	TYR	Peptide
1	d	434	ASP	Peptide
1	d	563	PRO	Peptide
1	е	195	TYR	Peptide
1	е	434	ASP	Peptide
1	е	563	PRO	Peptide
1	f	195	TYR	Peptide
1	f	434	ASP	Peptide
1	f	563	PRO	Peptide
1	g	195	TYR	Peptide
1	g	434	ASP	Peptide
1	g	563	PRO	Peptide
1	h	195	TYR	Peptide
1	h	434	ASP	Peptide
1	h	563	PRO	Peptide
1	i	195	TYR	Peptide
1	i	434	ASP	Peptide
1	i	563	PRO	Peptide



Continued from previous page...

	Continued from previous page							
Mol	Chain	Res	Type	Group				
1	j	195	TYR	Peptide				
1	j	434	ASP	Peptide				
1	j	563	PRO	Peptide				
1	k	195	TYR	Peptide				
1	k	434	ASP	Peptide				
1	k	563	PRO	Peptide				
1	1	195	TYR	Peptide				
1	1	434	ASP	Peptide				
1	1	563	PRO	Peptide				
1	m	195	TYR	Peptide				
1	m	434	ASP	Peptide				
1	m	563	PRO	Peptide				
1	n	195	TYR	Peptide				
1	n	434	ASP	Peptide				
1	n	563	PRO	Peptide				
1	О	195	TYR	Peptide				
1	О	434	ASP	Peptide				
1	О	563	PRO	Peptide				
1	p	195	TYR	Peptide				
1	p	434	ASP	Peptide				
1	p	563	PRO	Peptide				
1	q	195	TYR	Peptide				
1	q	434	ASP	Peptide				
1	q	563	PRO	Peptide				
1	r	195	TYR	Peptide				
1	r	434	ASP	Peptide				
1	r	563	PRO	Peptide				
1	s	195	TYR	Peptide				
1	S	434	ASP	Peptide				
1	s	563	PRO	Peptide				
1	t	195	TYR	Peptide				
1	t	434	ASP	Peptide				
1	t	563	PRO	Peptide				
1	u	195	TYR	Peptide				
1	u	434	ASP	Peptide				
1	u	563	PRO	Peptide				
1	V	195	TYR	Peptide				
1	V	434	ASP	Peptide				
1	V	563	PRO	Peptide				
1	W	195	TYR	Peptide				
1	W	434	ASP	Peptide				
1	W	563	PRO	Peptide				



Continued from previous page...

Mol	Chain	Res	Type	Group
1	X	195	TYR	Peptide
1	X	434	ASP	Peptide
1	X	563	PRO	Peptide
1	у	195	TYR	Peptide
1	у	434	ASP	Peptide
1	у	563	PRO	Peptide
1	Z	195	TYR	Peptide
1	Z	434	ASP	Peptide
1	Z	563	PRO	Peptide

5.2 Too-close contacts (i)

Due to software issues we are unable to calculate clashes - this section is therefore empty.

5.3 Torsion angles (i)

5.3.1 Protein backbone (i)

In the following table, the Percentiles column shows the percent Ramachandran outliers of the chain as a percentile score with respect to all PDB entries followed by that with respect to all EM entries.

The Analysed column shows the number of residues for which the backbone conformation was analysed, and the total number of residues.

Mol	Chain	Analysed	Favoured	Allowed	Outliers	Perce	ntiles
1	0	538/540~(100%)	516 (96%)	21 (4%)	1 (0%)	47	77
1	1	538/540~(100%)	516 (96%)	21 (4%)	1 (0%)	47	77
1	2	538/540~(100%)	516 (96%)	21 (4%)	1 (0%)	47	77
1	3	538/540~(100%)	516 (96%)	21 (4%)	1 (0%)	47	77
1	4	538/540~(100%)	516 (96%)	21 (4%)	1 (0%)	47	77
1	5	538/540~(100%)	516 (96%)	21 (4%)	1 (0%)	47	77
1	6	538/540~(100%)	516 (96%)	21 (4%)	1 (0%)	47	77
1	7	538/540~(100%)	516 (96%)	21 (4%)	1 (0%)	47	77
1	A	538/540~(100%)	516 (96%)	21 (4%)	1 (0%)	47	77
1	В	538/540~(100%)	516 (96%)	21 (4%)	1 (0%)	47	77
1	С	$538/540 \; (100\%)$	516 (96%)	21 (4%)	1 (0%)	47	77



Continued from previous page...

Mol	Chain	Analysed	Favoured	Allowed	Outliers	Perce	ntiles
1	D	$538/540 \; (100\%)$	516 (96%)	21 (4%)	1 (0%)	47	77
1	Е	538/540 (100%)	516 (96%)	21 (4%)	1 (0%)	47	77
1	F	538/540 (100%)	516 (96%)	21 (4%)	1 (0%)	47	77
1	G	538/540 (100%)	516 (96%)	21 (4%)	1 (0%)	47	77
1	Н	538/540 (100%)	516 (96%)	21 (4%)	1 (0%)	47	77
1	I	538/540 (100%)	516 (96%)	21 (4%)	1 (0%)	47	77
1	J	538/540 (100%)	516 (96%)	21 (4%)	1 (0%)	47	77
1	K	538/540~(100%)	516 (96%)	21 (4%)	1 (0%)	47	77
1	L	538/540 (100%)	516 (96%)	21 (4%)	1 (0%)	47	77
1	M	538/540~(100%)	516 (96%)	21 (4%)	1 (0%)	47	77
1	N	538/540~(100%)	516 (96%)	21 (4%)	1 (0%)	47	77
1	О	538/540~(100%)	516 (96%)	21 (4%)	1 (0%)	47	77
1	Р	538/540~(100%)	516 (96%)	21 (4%)	1 (0%)	47	77
1	Q	538/540~(100%)	516 (96%)	21 (4%)	1 (0%)	47	77
1	R	538/540~(100%)	516 (96%)	21 (4%)	1 (0%)	47	77
1	S	538/540~(100%)	516 (96%)	21 (4%)	1 (0%)	47	77
1	Т	538/540~(100%)	516 (96%)	21 (4%)	1 (0%)	47	77
1	U	538/540~(100%)	516 (96%)	21 (4%)	1 (0%)	47	77
1	V	538/540~(100%)	516 (96%)	21 (4%)	1 (0%)	47	77
1	W	538/540~(100%)	516 (96%)	21 (4%)	1 (0%)	47	77
1	X	538/540 (100%)	516 (96%)	21 (4%)	1 (0%)	47	77
1	Y	538/540~(100%)	516 (96%)	21 (4%)	1 (0%)	47	77
1	Z	538/540~(100%)	516 (96%)	21 (4%)	1 (0%)	47	77
1	a	$538/540 \; (100\%)$	516 (96%)	21 (4%)	1 (0%)	47	77
1	b	538/540~(100%)	516 (96%)	21 (4%)	1 (0%)	47	77
1	c	538/540 (100%)	516 (96%)	21 (4%)	1 (0%)	47	77
1	d	538/540 (100%)	516 (96%)	21 (4%)	1 (0%)	47	77
1	e	538/540 (100%)	516 (96%)	21 (4%)	1 (0%)	47	77
1	f	538/540 (100%)	516 (96%)	21 (4%)	1 (0%)	47	77
1	g	538/540 (100%)	516 (96%)	21 (4%)	1 (0%)	47	77
1	h	538/540 (100%)	516 (96%)	21 (4%)	1 (0%)	47	77



 $Continued\ from\ previous\ page...$

Mol	Chain	Analysed	Favoured	Allowed	Outliers	Perce	ntiles
1	i	538/540 (100%)	516 (96%)	21 (4%)	1 (0%)	47	77
1	j	538/540 (100%)	516 (96%)	21 (4%)	1 (0%)	47	77
1	k	538/540 (100%)	516 (96%)	21 (4%)	1 (0%)	47	77
1	1	538/540 (100%)	516 (96%)	21 (4%)	1 (0%)	47	77
1	m	538/540 (100%)	516 (96%)	21 (4%)	1 (0%)	47	77
1	n	538/540 (100%)	516 (96%)	21 (4%)	1 (0%)	47	77
1	О	538/540 (100%)	516 (96%)	21 (4%)	1 (0%)	47	77
1	p	538/540 (100%)	516 (96%)	21 (4%)	1 (0%)	47	77
1	q	538/540 (100%)	516 (96%)	21 (4%)	1 (0%)	47	77
1	r	538/540 (100%)	516 (96%)	21 (4%)	1 (0%)	47	77
1	S	538/540 (100%)	516 (96%)	21 (4%)	1 (0%)	47	77
1	t	538/540 (100%)	516 (96%)	21 (4%)	1 (0%)	47	77
1	u	538/540 (100%)	516 (96%)	21 (4%)	1 (0%)	47	77
1	V	538/540 (100%)	516 (96%)	21 (4%)	1 (0%)	47	77
1	W	538/540 (100%)	516 (96%)	21 (4%)	1 (0%)	47	77
1	X	538/540 (100%)	516 (96%)	21 (4%)	1 (0%)	47	77
1	У	538/540 (100%)	516 (96%)	21 (4%)	1 (0%)	47	77
1	Z	538/540 (100%)	516 (96%)	21 (4%)	1 (0%)	47	77
All	All	32280/32400 (100%)	30960 (96%)	1260 (4%)	60 (0%)	50	77

All (60) Ramachandran outliers are listed below:

Mol	Chain	Res	Type
1	A	190	VAL
1	В	190	VAL
1	С	190	VAL
1	D	190	VAL
1	Е	190	VAL
1	F	190	VAL
1	G	190	VAL
1	Н	190	VAL
1	I	190	VAL
1	J	190	VAL
1	K	190	VAL
1	L	190	VAL
1	M	190	VAL



Continued from previous page

	Continued from previous page						
Mol	Chain	Res	Type				
1	N	190	VAL				
1	О	190	VAL				
1	Р	190	VAL				
1	Q	190	VAL				
1	R	190	VAL				
1	S	190	VAL VAL				
1	Т	190	VAL				
1	U	190	VAL				
1	V	190	VAL				
1	W	190	VAL				
1	X	190	VAL				
1	Y	190	VAL				
1	Z	190	VAL				
1	0	190	VAL				
1	1	190	VAL				
1	2	190	VAL				
1	3	190	VAL				
1	4	190	VAL				
1	5	190	VAL				
1	a	190	VAL				
1	b	190	VAL				
1	c	190	VAL				
1	d	190	VAL				
1	е	190	VAL VAL				
1	f	190	VAL				
1	g	190	VAL				
1	h	190	VAL				
1	i	190	VAL				
1	j	190	VAL				
1	k	190	VAL				
1	1	190	VAL				
1	m	190	VAL				
1	n	190	VAL				
1	О	190	VAL				
1	р	190	VAL				
1	q	190	VAL				
1	r	190	VAL				
1	S	190	VAL				
1	t	190	VAL				
1	u	190	VAL				
1	V	190	VAL				
1	W	190	VAL				
<u> </u>	Continue		ext page				



Continued from previous page...

Mol	Chain	Res	Type
1	X	190	VAL
1	У	190	VAL
1	\mathbf{Z}	190	VAL
1	6	190	VAL
1	7	190	VAL

5.3.2 Protein sidechains (i)

In the following table, the Percentiles column shows the percent sidechain outliers of the chain as a percentile score with respect to all PDB entries followed by that with respect to all EM entries.

The Analysed column shows the number of residues for which the sidechain conformation was analysed, and the total number of residues.

Mol	Chain	Analysed	Rotameric	Outliers	Perce	ntiles
1	0	$468/468\ (100\%)$	466 (100%)	2 (0%)	91	94
1	1	$468/468 \; (100\%)$	466 (100%)	2 (0%)	91	94
1	2	468/468 (100%)	466 (100%)	2 (0%)	91	94
1	3	$468/468 \; (100\%)$	466 (100%)	2 (0%)	91	94
1	4	468/468 (100%)	466 (100%)	2 (0%)	91	94
1	5	$468/468\ (100\%)$	466 (100%)	2 (0%)	91	94
1	6	468/468 (100%)	466 (100%)	2 (0%)	91	94
1	7	$468/468 \; (100\%)$	466 (100%)	2 (0%)	91	94
1	A	$468/468\ (100\%)$	466 (100%)	2 (0%)	91	94
1	В	$468/468 \; (100\%)$	466 (100%)	2 (0%)	91	94
1	С	$468/468\ (100\%)$	466 (100%)	2 (0%)	91	94
1	D	$468/468\ (100\%)$	466 (100%)	2 (0%)	91	94
1	E	$468/468 \; (100\%)$	466 (100%)	2 (0%)	91	94
1	F	$468/468 \; (100\%)$	466 (100%)	2 (0%)	91	94
1	G	$468/468\ (100\%)$	466 (100%)	2 (0%)	91	94
1	Н	$468/468 \; (100\%)$	466 (100%)	2 (0%)	91	94
1	I	$468/468 \; (100\%)$	466 (100%)	2 (0%)	91	94
1	J	468/468 (100%)	466 (100%)	2 (0%)	91	94
1	К	468/468 (100%)	466 (100%)	2 (0%)	91	94
1	L	468/468 (100%)	466 (100%)	2 (0%)	91	94



 $Continued\ from\ previous\ page...$

Mol	Chain	Analysed	Rotameric	Outliers	Perce	ntiles
1	M	$468/468 \; (100\%)$	466 (100%)	2 (0%)	91	94
1	N	468/468 (100%)	466 (100%)	2 (0%)	91	94
1	О	468/468 (100%)	466 (100%)	2 (0%)	91	94
1	Р	468/468 (100%)	466 (100%)	2 (0%)	91	94
1	Q	468/468 (100%)	466 (100%)	2 (0%)	91	94
1	R	468/468 (100%)	466 (100%)	2 (0%)	91	94
1	S	468/468 (100%)	466 (100%)	2 (0%)	91	94
1	Т	468/468 (100%)	466 (100%)	2 (0%)	91	94
1	U	468/468 (100%)	466 (100%)	2 (0%)	91	94
1	V	468/468 (100%)	466 (100%)	2 (0%)	91	94
1	W	468/468 (100%)	466 (100%)	2 (0%)	91	94
1	X	468/468 (100%)	466 (100%)	2 (0%)	91	94
1	Y	468/468 (100%)	466 (100%)	2 (0%)	91	94
1	Z	468/468 (100%)	466 (100%)	2 (0%)	91	94
1	a	468/468 (100%)	466 (100%)	2 (0%)	91	94
1	b	468/468 (100%)	466 (100%)	2 (0%)	91	94
1	c	468/468 (100%)	466 (100%)	2 (0%)	91	94
1	d	468/468 (100%)	466 (100%)	2 (0%)	91	94
1	e	468/468 (100%)	466 (100%)	2 (0%)	91	94
1	f	468/468 (100%)	466 (100%)	2 (0%)	91	94
1	g	468/468 (100%)	466 (100%)	2 (0%)	91	94
1	h	468/468 (100%)	466 (100%)	2 (0%)	91	94
1	i	468/468 (100%)	466 (100%)	2 (0%)	91	94
1	j	468/468 (100%)	466 (100%)	2 (0%)	91	94
1	k	468/468 (100%)	466 (100%)	2 (0%)	91	94
1	1	468/468 (100%)	466 (100%)	2 (0%)	91	94
1	m	468/468 (100%)	466 (100%)	2 (0%)	91	94
1	n	468/468 (100%)	466 (100%)	2 (0%)	91	94
1	О	468/468 (100%)	466 (100%)	2 (0%)	91	94
1	p	468/468 (100%)	466 (100%)	2 (0%)	91	94
1	q	468/468 (100%)	466 (100%)	2 (0%)	91	94



 $Continued\ from\ previous\ page...$

Mol	Chain	Analysed	Rotameric	Outliers	Perce	ntiles
1	r	$468/468 \; (100\%)$	466 (100%)	2 (0%)	91	94
1	\mathbf{s}	468/468 (100%)	466 (100%)	2 (0%)	91	94
1	t	$468/468 \; (100\%)$	466 (100%)	2 (0%)	91	94
1	u	468/468 (100%)	466 (100%)	2 (0%)	91	94
1	V	$468/468 \; (100\%)$	466 (100%)	2 (0%)	91	94
1	W	468/468 (100%)	466 (100%)	2 (0%)	91	94
1	X	$468/468 \; (100\%)$	466 (100%)	2 (0%)	91	94
1	У	468/468 (100%)	466 (100%)	2 (0%)	91	94
1	\mathbf{z}	$468/468 \; (100\%)$	466 (100%)	2 (0%)	91	94
All	All	28080/28080 (100%)	27960 (100%)	120 (0%)	91	94

All (120) residues with a non-rotameric sidechain are listed below:

Mol	Chain	Res	Type
1	A	224	LEU
1	A	436	HIS
1	В	224	LEU
1	В	436	HIS
1	С	224	LEU
1	C C D	436	HIS
1		224	LEU
1	D	436	HIS
1	Е	224	LEU
1	Е	436	HIS
1	F	224	LEU
1	F	436	HIS
1	G	224	LEU
1	G	436	HIS
1	Н	224	LEU
1	Н	436	HIS
1	I	224	LEU
1	I	436	HIS
1	J	224	LEU
1	J	436	HIS
1	K	224	LEU
1	K	436	HIS
1	L	224	LEU
1	L	436	HIS
1	M	224	LEU



Continued from previous page...

	Continued from previous page			
Mol	Chain	Res	Type	
1	M	436	HIS	
1	N	224	LEU	
1	N	436	HIS	
1	О	224	LEU	
1	О	436	HIS	
1	Р	224	LEU	
1	Р	436	HIS	
1	Q	224	LEU	
1	Q	436	HIS	
1	R	224	LEU	
1	R	436	HIS	
1	S	224	LEU	
1	S	436	HIS	
1	T T U	224	LEU	
1	Т	436	HIS	
1	U	224	LEU	
1	U V V	436	HIS	
1	V	224	LEU	
1	V	436	HIS	
1	W	224	LEU	
1	W	436	HIS	
1	X X Y	224	LEU	
1	X	436	HIS	
1	Y	224	LEU	
1	Y	436	HIS	
1	Z	224	LEU	
1	Z	436	HIS	
1	0	224	LEU	
1	0	436	HIS	
1	1	224	LEU	
1	1	436	HIS	
1	2	224	LEU	
1		436	HIS	
1	3	224	LEU	
1	3	436	HIS	
1	4	224	LEU	
1	4	436	HIS	
1	5	224	LEU	
1	5	436	HIS	
1	a	224	LEU	
1	a	436	HIS	
1	b	224	LEU	



Continued from previous page...

Conti	Continued from previous page			
Mol	Chain	Res	Type	
1	b	436	HIS	
1	С	224	LEU	
1	c	436	HIS	
1	d	224	LEU	
1	d	436	HIS	
1	е	224	LEU	
1	е	436	HIS	
1	f	224	LEU	
1	f	436	HIS	
1	g	224	LEU	
1	g	436	HIS	
1	h	224	LEU	
1	h	436	HIS	
1	i	224	LEU	
1	i	436	HIS	
1	j j	224	LEU	
1	j	436	HIS	
1	k	224	LEU	
1	k	436	HIS	
1	1	224	LEU	
1	1	436	HIS	
1	m	224	LEU	
1	m	436	HIS	
1	n	224	LEU	
1	n	436	HIS	
1	О	224	LEU	
1	О	436	HIS	
1	p	224	LEU	
1	p	436	HIS	
1	q	224	LEU	
1	q	436	HIS	
1	r	224	LEU	
1	r	436	HIS	
1	S	224	LEU	
1	S	436	HIS	
1	t	224	LEU	
1	t	436	HIS	
1	u	224	LEU	
1	u	436	HIS	
1	V	224	LEU	
1	V	436	HIS	
1	W	224	LEU	



Continued from previous page...

	<i>J</i>		1 0
Mol	Chain	Res	Type
1	W	436	HIS
1	X	224	LEU
1	X	436	HIS
1	у	224	LEU
1	у	436	HIS
1	Z	224	LEU
1	Z	436	HIS
1	6	224	LEU
1	6	436	HIS
1	7	224	LEU
1	7	436	HIS

Sometimes sidechains can be flipped to improve hydrogen bonding and reduce clashes. All (979) such sidechains are listed below:

Mol	Chain	Res	Type
1	A	37	HIS
1	A	49	HIS
1	A	64	HIS
1	A	101	ASN
1	A	150	ASN
1	A	170	ASN
1	A	193	ASN
1	A	220	ASN
1	A	235	GLN
1	A	288	HIS
1	A	293	HIS
1	A	333	HIS
1	A	401	ASN
1	A	404	GLN
1	A	414	ASN
1	A	451	GLN
1	A	466	HIS
1	В	37	HIS
1	В	49	HIS
1	В	64	HIS
1	В	101	ASN
1	В	150	ASN
1	В	170	ASN
1	В	193	ASN
1	В	220	ASN
1	В	235	GLN
1	В	288	HIS



Continued from previous page...

Conti	Continued from previous page			
Mol	Chain	Res	Type	
1	В	293	HIS	
1	В	333	HIS	
1	В	401	ASN	
1	В	404	GLN	
1	В	414	ASN	
1	В	451	GLN	
1	В	466	HIS	
1	С	37	HIS	
1	С	49	HIS	
1	С	64	HIS	
1	С	101	ASN	
1	С	150	ASN	
1	С	170	ASN	
1	C C C C C C C C C C C C C C C C C C C	193	ASN	
1	С	220	ASN	
1	С	235	GLN	
1	С	288	HIS	
1	С	293	HIS	
1	С	333	HIS	
1	С	401	ASN	
1	С	404	GLN	
1	С	414	ASN	
1	С	451	GLN	
1	D	37	HIS	
1	D	49	HIS	
1	D	64	HIS	
1	D	101	ASN	
1	D	150	ASN	
1	D	170	ASN	
1	D	193	ASN	
1	D	220	ASN	
1	D	235	GLN	
1	D	288	HIS	
1	D	293	HIS	
1	D	333	HIS	
1	D	401	ASN	
1	D	404	GLN	
1	D	414	ASN	
1	D	451	GLN	
1	D	466	HIS	
1	Е	37	HIS	
1	Е	49	HIS	



Continued from previous page...

Conti	Continued from previous page			
Mol	Chain	Res	Type	
1	Е	64	HIS	
1	Е	101	ASN	
1	Е	150	ASN	
1	Е	170	ASN	
1	Е	193	ASN	
1	Е	220	ASN	
1	Е	235	GLN	
1	Е	288	HIS	
1	Е	293	HIS	
1	Е	333	HIS	
1	Е	401	ASN	
1	Е	404	GLN	
1	Е	414	ASN	
1	Е	451	GLN	
1	Е	466	HIS	
1	F	37	HIS	
1	F	49	HIS	
1	F	64	HIS	
1	F	101	ASN	
1	F	150	ASN	
1	F	170	ASN	
1	F	193	ASN	
1	F	220	ASN	
1	F	235	GLN	
1	F	288	HIS	
1	F	293	HIS	
1	F	333	HIS	
1	F	401	ASN	
1	F	404	GLN	
1	F	414	ASN	
1	F	451	GLN	
1	G	37	HIS	
1	G	49	HIS	
1	G	64	HIS	
1	G	101	ASN	
1	G	150	ASN	
1	G	193	ASN	
1	G	220	ASN	
1	G	235	GLN	
1	G	288	HIS	
1	G	293	HIS	
1	G	333	HIS	



Continued from previous page...

	Continued from previous page			
Mol	Chain	Res	Type	
1	G	401	ASN	
1	G	404	GLN	
1	G	414	ASN	
1	G	451	GLN	
1	G	466	HIS	
1	Н	37	HIS	
1	Н	49	HIS	
1	Н	64	HIS	
1	Н	101	ASN	
1	Н	150	ASN	
1	Н	170	ASN	
1	Н	193	ASN	
1	Н	220	ASN	
1	Н	235	GLN	
1	Н	288	HIS	
1	Н	293	HIS	
1	Н	333	HIS	
1	Н	401	ASN	
1	Н	404	GLN	
1	Н	414	ASN	
1	Н	451	GLN	
1	I	37	HIS	
1	I	49	HIS	
1	I	64	HIS	
1	I	101	ASN	
1	I	150	ASN	
1	I	170	ASN	
1	I	193	ASN	
1	I	220	ASN	
1	I	235	GLN	
1	I	288	HIS	
1	I	293	HIS	
1	I	333	HIS	
1	I	401	ASN	
1	I	404	GLN	
1	I	414	ASN	
1	I	451	GLN	
1	J	37	HIS	
1	J	49	HIS	
1	J	64	HIS	
1	J	101	ASN	
1	J	150	ASN	



Continued from previous page...

	Continued from previous page			
Mol	Chain	Res	Type	
1	J	193	ASN	
1	J	220	ASN	
1	J	235	GLN	
1	J	288	HIS	
1	J	293	HIS	
1	J	333	HIS	
1	J	401	ASN	
1	J	404	GLN	
1	J	414	ASN	
1	J	451	GLN	
1	J	466	HIS	
1	K	37	HIS	
1	K	49	HIS	
1	K	64	HIS	
1	K	101	ASN	
1	K	150	ASN	
1	K	170	ASN	
1	K	193	ASN	
1	K	220	ASN	
1	K	235	GLN	
1	K	288	HIS	
1	K	293	HIS	
1	K	333	HIS	
1	K	401	ASN	
1	K	404	GLN	
1	K	414	ASN	
1	K	451	GLN	
1	L	37	HIS	
1	L	49	HIS	
1	L	64	HIS	
1	L	101	ASN	
1	L	150	ASN	
1	L	193	ASN	
1	L	220	ASN	
1	L	235	GLN	
1	L	288	HIS	
1	L	293	HIS	
1	L	333	HIS	
1	L	401	ASN	
1	L	404	GLN	
1	L	414	ASN	
1	L	451	GLN	



Continued from previous page...

	Continued from previous page			
Mol	Chain	Res	Type	
1	M	37	HIS	
1	M	49	HIS	
1	M	64	HIS	
1	M	101	ASN	
1	M	150	ASN	
1	M	193	ASN	
1	M	220	ASN	
1	M	235	GLN	
1	M	288	HIS	
1	M	293	HIS	
1	M	333	HIS	
1	M	401	ASN	
1	M	404	GLN	
1	M	414	ASN	
1	M	451	GLN	
1	M	466	HIS	
1	N	37	HIS	
1	N	49	HIS	
1	N	64	HIS	
1	N	101	ASN	
1	N	150	ASN	
1	N	170	ASN	
1	N	193	ASN	
1	N	220	ASN	
1	N	235	GLN	
1	N	288	HIS	
1	N	293	HIS	
1	N	333	HIS	
1	N	401	ASN	
1	N	404	GLN	
1	N	414	ASN	
1	N	451	GLN	
1	О	37	HIS	
1	О	49	HIS	
1	О	64	HIS	
1	О	101	ASN	
1	О	150	ASN	
1	О	170	ASN	
1	О	193	ASN	
1	О	220	ASN	
1	О	235	GLN	
1	О	288	HIS	



Continued from previous page...

Conti	Continued from previous page			
Mol	Chain	Res	Type	
1	О	293	HIS	
1	0 0 0	333	HIS	
1	О	401	ASN	
1	О	404	GLN	
1	О	414	ASN	
1	О	451	GLN	
1	О	466	HIS	
1	Р	37	HIS	
1	P	49	HIS	
1	Р	64	HIS	
1	Р	101	ASN	
1	Р	150	ASN	
1	Р	170	ASN	
1	Р	193	ASN	
1	Р	220	ASN	
1	Р	235	GLN	
1	Р	288	HIS	
1	Р	293	HIS	
1	Р	333	HIS	
1	Р	401	ASN	
1	P P P P	404	GLN	
1	Р	414	ASN	
1	Р	451	GLN	
1	Р	466	HIS	
1	Q	37	HIS	
1	Q Q Q	49	HIS	
1	Q	64	HIS	
1	Q	101	ASN	
1	Q	150	ASN	
1	Q	170	ASN	
1	Q	193	ASN	
1	Q	220	ASN	
1	Q	235	GLN	
1	Q	288	HIS	
1	Q	293	HIS	
1	Q Q Q Q Q Q Q Q Q Q	333	HIS	
1	Q	401	ASN	
1	Q	404	GLN	
1	Q	414	ASN	
1	Q	451	GLN	
1	Q	466	HIS	
1	R	37	HIS	



Continued from previous page...

Conti	Continued from previous page			
Mol	Chain	Res	Type	
1	R	49	HIS	
1	R	64	HIS	
1	R	101	ASN	
1	R	150	ASN	
1	R	170	ASN	
1	R	193	ASN	
1	R	220	ASN	
1	R	235	GLN	
1	R	288	HIS	
1	R	293	HIS	
1	R	333	HIS	
1	R	401	ASN	
1	R	404	GLN	
1	R	414	ASN	
1	R	451	GLN	
1	S	37	HIS	
1	S	49	HIS	
1	S	64	HIS	
1	S S	101	ASN	
1	S	150	ASN	
1	S	193	ASN	
1	S	220	ASN	
1	S	235	GLN	
1	S	288	HIS	
1	S	293	HIS	
1	S	333	HIS	
1	S	401	ASN	
1	S	404	GLN	
1	S	414	ASN	
1	S S T	451	GLN	
1	S	466	HIS	
1	T	37	HIS	
1	T T	49	HIS	
1	T	64	HIS	
1	T T	101	ASN	
1	T	150	ASN	
1	Τ	193	ASN	
1	Т	220	ASN	
1	Т	235	GLN	
1	Т	288	HIS	
1	Т	293	HIS	
1	Т	333	HIS	



Continued from previous page...

	Continued from previous page			
Mol	Chain	Res	Type	
1	Т	401	ASN	
1	T T T	404	GLN	
1	Т	414	ASN	
1	Т	451	GLN	
1		466	HIS	
1	U	37	HIS	
1	U	49	HIS	
1	U	64	HIS	
1	U	101	ASN	
1	U	150	ASN	
1	U	193	ASN	
1	U	220	ASN	
1	U	235	GLN	
1	U	288	HIS	
1	U	293	HIS	
1	U	333	HIS	
1	U	401	ASN	
1	U	404	GLN	
1	U	414	ASN	
1	U	451	GLN	
1	U	466	HIS	
1	V	37	HIS	
1	V	49	HIS	
1	V	64	HIS	
1	V	101	ASN	
1	V	150	ASN	
1	V	170	ASN	
1	V	193	ASN	
1	V	220	ASN	
1	V	235	GLN	
1	V	288	HIS	
1	V	293	HIS	
1	V	333	HIS	
1	V V	401	ASN	
1	V	404	GLN	
1	V	414	ASN	
1	V V	451	GLN	
1	V	466	HIS	
1	W	37	HIS	
1	W	49	HIS	
1	W	64	HIS	
1	W	101	ASN	



Continued from previous page...

Conti	Continued from previous page			
Mol	Chain	Res	Type	
1	W	150	ASN	
1	W	170	ASN	
1	W	193	ASN	
1	W	220	ASN	
1	W	235	GLN	
1	W	288	HIS	
1	W	293	HIS	
1	W	333	HIS	
1	W	401	ASN	
1	W	404	GLN	
1	W	414	ASN	
1	W	451	GLN	
1	W	466	HIS	
1	X	37	HIS	
1	X	49	HIS	
1	X	64	HIS	
1	X	101	ASN	
1	X	150	ASN	
1	X	170	ASN	
1	X	193	ASN	
1	X	220	ASN	
1	X	235	GLN	
1	X	288	HIS	
1	X	293	HIS	
1	X	333	HIS	
1	X	401	ASN	
1	X	404	GLN	
1	X	414	ASN	
1	X	451	GLN	
1	X	466	HIS	
1	Y	37	HIS	
1	Y Y Y Y	49	HIS	
1	Y	64	HIS	
1	Y	101	ASN	
1	Y	150	ASN	
1	Y	170	ASN	
1	Y	193	ASN	
1	Y	220	ASN	
1	Y	235	GLN	
1	Y Y	288	HIS	
1	Y	293	HIS	
1	Y	333	HIS	

Y | 333 | HIS | Continued on next page...



Continued from previous page...

1 Y 401 ASN 1 Y 404 GLN 1 Y 414 ASN 1 Y 451 GLN 1 Y 466 HIS 1 Z 37 HIS 1 Z 49 HIS 1 Z 49 HIS 1 Z 64 HIS 1 Z 101 ASN 1 Z 101 ASN 1 Z 193 ASN 1 Z 220 ASN 1 Z 235 GLN 1 Z 288 HIS 1 Z 288 HIS 1 Z 404 GLN 1 Z 404 GLN 1 Z 446 HIS 1 D 49 HIS 1 0 49	Conti	Continued from previous page			
1 Y 404 GLN 1 Y 414 ASN 1 Y 466 HIS 1 Z 37 HIS 1 Z 49 HIS 1 Z 49 HIS 1 Z 49 HIS 1 Z 49 HIS 1 Z 101 ASN 1 Z 150 ASN 1 Z 193 ASN 1 Z 220 ASN 1 Z 220 ASN 1 Z 235 GLN 1 Z 288 HIS 1 Z 288 HIS 1 Z 404 GLN 1 Z 404 GLN 1 Z 446 HIS 1 Z 466 HIS 1 0 49	Mol	Chain	Res	Type	
1 Y 404 GLN 1 Y 414 ASN 1 Y 466 HIS 1 Z 37 HIS 1 Z 49 HIS 1 Z 49 HIS 1 Z 49 HIS 1 Z 49 HIS 1 Z 101 ASN 1 Z 150 ASN 1 Z 193 ASN 1 Z 220 ASN 1 Z 220 ASN 1 Z 288 HIS 1 Z 288 HIS 1 Z 293 HIS 1 Z 404 GLN 1 Z 404 GLN 1 Z 404 GLN 1 Z 466 HIS 1 Q 466	1	Y	401	ASN	
1 Z 64 HIS 1 Z 101 ASN 1 Z 150 ASN 1 Z 193 ASN 1 Z 220 ASN 1 Z 235 GLN 1 Z 288 HIS 1 Z 293 HIS 1 Z 293 HIS 1 Z 333 HIS 1 Z 401 ASN 1 Z 404 GLN 1 Z 404 GLN 1 Z 4414 ASN 1 Z 4466 HIS 1 O 49 HIS 1 O 101 ASN 1 O 101 ASN 1 O 103 ASN 1 O 103 ASN 1 O 240 </td <td>1</td> <td>Y</td> <td>404</td> <td></td>	1	Y	404		
1 Z 64 HIS 1 Z 101 ASN 1 Z 150 ASN 1 Z 193 ASN 1 Z 220 ASN 1 Z 235 GLN 1 Z 288 HIS 1 Z 293 HIS 1 Z 293 HIS 1 Z 333 HIS 1 Z 401 ASN 1 Z 404 GLN 1 Z 404 GLN 1 Z 4414 ASN 1 Z 4466 HIS 1 O 49 HIS 1 O 101 ASN 1 O 101 ASN 1 O 103 ASN 1 O 103 ASN 1 O 240 </td <td>1</td> <td>Y</td> <td>414</td> <td>ASN</td>	1	Y	414	ASN	
1 Z 64 HIS 1 Z 101 ASN 1 Z 150 ASN 1 Z 193 ASN 1 Z 220 ASN 1 Z 235 GLN 1 Z 288 HIS 1 Z 293 HIS 1 Z 293 HIS 1 Z 293 HIS 1 Z 333 HIS 1 Z 401 ASN 1 Z 404 GLN 1 Z 404 GLN 1 Z 446 HIS 1 D 37 HIS 1 O 49 HIS 1 O 49 HIS 1 O 101 ASN 1 O 101 ASN 1 O 204	1	Y	451	GLN	
1 Z 64 HIS 1 Z 101 ASN 1 Z 150 ASN 1 Z 193 ASN 1 Z 220 ASN 1 Z 235 GLN 1 Z 288 HIS 1 Z 293 HIS 1 Z 293 HIS 1 Z 293 HIS 1 Z 333 HIS 1 Z 401 ASN 1 Z 404 GLN 1 Z 404 GLN 1 Z 446 HIS 1 D 37 HIS 1 O 49 HIS 1 O 49 HIS 1 O 101 ASN 1 O 101 ASN 1 O 204	1	Y	466	HIS	
1 Z 64 HIS 1 Z 101 ASN 1 Z 150 ASN 1 Z 193 ASN 1 Z 220 ASN 1 Z 235 GLN 1 Z 288 HIS 1 Z 293 HIS 1 Z 293 HIS 1 Z 293 HIS 1 Z 333 HIS 1 Z 401 ASN 1 Z 404 GLN 1 Z 404 GLN 1 Z 446 HIS 1 D 37 HIS 1 O 49 HIS 1 O 49 HIS 1 O 101 ASN 1 O 101 ASN 1 O 204	1	Z	37	HIS	
1 Z 101 ASN 1 Z 150 ASN 1 Z 193 ASN 1 Z 220 ASN 1 Z 235 GLN 1 Z 288 HIS 1 Z 293 HIS 1 Z 293 HIS 1 Z 333 HIS 1 Z 401 ASN 1 Z 404 GLN 1 Z 404 GLN 1 Z 404 GLN 1 Z 446 HIS 1 Z 466 HIS 1 D 49 HIS 1 D 49 HIS 1 D 101 ASN 1 D 103 ASN 1 D 103 ASN 1 D 235 <td>1</td> <td></td> <td>49</td> <td>HIS</td>	1		49	HIS	
1 Z 150 ASN 1 Z 193 ASN 1 Z 220 ASN 1 Z 235 GLN 1 Z 288 HIS 1 Z 293 HIS 1 Z 333 HIS 1 Z 401 ASN 1 Z 404 GLN 1 Z 404 GLN 1 Z 441 ASN 1 Z 451 GLN 1 Z 466 HIS 1 D 49 HIS 1 O 49 HIS 1 O 101 ASN 1 O 101 ASN 1 O 103 ASN 1 O 103 ASN 1 O 103 ASN 1 O 235 <td>1</td> <td>Z</td> <td>64</td> <td>HIS</td>	1	Z	64	HIS	
1 Z 193 ASN 1 Z 220 ASN 1 Z 235 GLN 1 Z 288 HIS 1 Z 293 HIS 1 Z 293 HIS 1 Z 333 HIS 1 Z 401 ASN 1 Z 404 GLN 1 Z 414 ASN 1 Z 451 GLN 1 Z 466 HIS 1 O 37 HIS 1 O 49 HIS 1 O 49 HIS 1 O 101 ASN 1 O 101 ASN 1 O 103 ASN 1 O 103 ASN 1 O 200 ASN 1 O 288	1	Z	101	ASN	
1 Z 220 ASN 1 Z 235 GLN 1 Z 288 HIS 1 Z 293 HIS 1 Z 333 HIS 1 Z 401 ASN 1 Z 404 GLN 1 Z 441 ASN 1 Z 451 GLN 1 Z 466 HIS 1 D 37 HIS 1 O 49 HIS 1 O 49 HIS 1 O 101 ASN 1 O 150 ASN 1 O 150 ASN 1 O 193 ASN 1 O 235 GLN 1 O 288 HIS 1 O 401 ASN 1 O 404		Z	150	ASN	
1 Z 235 GLN 1 Z 288 HIS 1 Z 293 HIS 1 Z 333 HIS 1 Z 401 ASN 1 Z 404 GLN 1 Z 414 ASN 1 Z 451 GLN 1 Z 466 HIS 1 O 37 HIS 1 O 49 HIS 1 O 64 HIS 1 O 64 HIS 1 O 101 ASN 1 O 150 ASN 1 O 150 ASN 1 O 170 ASN 1 O 235 GLN 1 O 235 GLN 1 O 288 HIS 1 O 401	1	Z	193		
1 Z 288 HIS 1 Z 293 HIS 1 Z 333 HIS 1 Z 401 ASN 1 Z 404 GLN 1 Z 414 ASN 1 Z 451 GLN 1 Z 466 HIS 1 O 37 HIS 1 O 49 HIS 1 O 49 HIS 1 O 101 ASN 1 O 150 ASN 1 O 150 ASN 1 O 170 ASN 1 O 235 GLN 1 O 288 HIS 1 O 288 HIS 1 O 401 ASN 1 O 404 GLN 1 O 466	1		220	ASN	
1 Z 293 HIS 1 Z 333 HIS 1 Z 401 ASN 1 Z 404 GLN 1 Z 414 ASN 1 Z 466 HIS 1 D 37 HIS 1 D 49 HIS 1 D 49 HIS 1 D 64 HIS 1 D 101 ASN 1 D 101 ASN 1 D 170 ASN 1 D 170 ASN 1 D 170 ASN 1 D 235 GLN 1 D 288 HIS 1 D 288 HIS 1 D 333 HIS 1 D 404 GLN 1 D 451	1	Z	235	GLN	
1 Z 293 HIS 1 Z 333 HIS 1 Z 401 ASN 1 Z 404 GLN 1 Z 414 ASN 1 Z 466 HIS 1 D 37 HIS 1 D 49 HIS 1 D 49 HIS 1 D 64 HIS 1 D 101 ASN 1 D 101 ASN 1 D 170 ASN 1 D 170 ASN 1 D 170 ASN 1 D 235 GLN 1 D 288 HIS 1 D 288 HIS 1 D 333 HIS 1 D 404 GLN 1 D 451	1	Z		HIS	
1 Z 401 ASN 1 Z 404 GLN 1 Z 414 ASN 1 Z 451 GLN 1 Z 466 HIS 1 0 37 HIS 1 0 49 HIS 1 0 49 HIS 1 0 64 HIS 1 0 101 ASN 1 0 150 ASN 1 0 150 ASN 1 0 170 ASN 1 0 193 ASN 1 0 235 GLN 1 0 288 HIS 1 0 288 HIS 1 0 401 ASN 1 0 404 GLN 1 0 446 HIS 1 0 466	1	Z	293	HIS	
1 Z 401 ASN 1 Z 404 GLN 1 Z 414 ASN 1 Z 451 GLN 1 Z 466 HIS 1 0 37 HIS 1 0 49 HIS 1 0 49 HIS 1 0 64 HIS 1 0 101 ASN 1 0 150 ASN 1 0 150 ASN 1 0 170 ASN 1 0 193 ASN 1 0 235 GLN 1 0 288 HIS 1 0 288 HIS 1 0 401 ASN 1 0 404 GLN 1 0 446 HIS 1 0 466	1	Z	333	HIS	
1 Z 404 GLN 1 Z 414 ASN 1 Z 451 GLN 1 Z 466 HIS 1 0 37 HIS 1 0 49 HIS 1 0 49 HIS 1 0 64 HIS 1 0 101 ASN 1 0 150 ASN 1 0 150 ASN 1 0 170 ASN 1 0 193 ASN 1 0 235 GLN 1 0 288 HIS 1 0 293 HIS 1 0 401 ASN 1 0 404 GLN 1 0 451 GLN 1 0 466 HIS 1 1 0	1	Z	401	ASN	
1 Z 414 ASN 1 Z 451 GLN 1 Z 466 HIS 1 0 37 HIS 1 0 49 HIS 1 0 49 HIS 1 0 64 HIS 1 0 101 ASN 1 0 150 ASN 1 0 150 ASN 1 0 170 ASN 1 0 170 ASN 1 0 220 ASN 1 0 288 HIS 1 0 293 HIS 1 0 401 ASN 1 0 404 GLN 1 0 451 GLN 1 0 466 HIS 1 1 49 HIS 1 1 49	1	Z	404	GLN	
1 Z 451 GLN 1 Z 466 HIS 1 0 37 HIS 1 0 49 HIS 1 0 64 HIS 1 0 101 ASN 1 0 150 ASN 1 0 170 ASN 1 0 193 ASN 1 0 193 ASN 1 0 220 ASN 1 0 235 GLN 1 0 288 HIS 1 0 293 HIS 1 0 333 HIS 1 0 404 GLN 1 0 451 GLN 1 0 466 HIS 1 1 37 HIS 1 1 49 HIS 1 1 49	1	Z	414	ASN	
1 Z 466 HIS 1 0 37 HIS 1 0 49 HIS 1 0 64 HIS 1 0 101 ASN 1 0 150 ASN 1 0 170 ASN 1 0 193 ASN 1 0 220 ASN 1 0 235 GLN 1 0 288 HIS 1 0 293 HIS 1 0 333 HIS 1 0 401 ASN 1 0 404 GLN 1 0 451 GLN 1 0 466 HIS 1 1 37 HIS 1 1 49 HIS 1 1 64 HIS	1	Z	451	GLN	
1 0 37 HIS 1 0 49 HIS 1 0 64 HIS 1 0 101 ASN 1 0 150 ASN 1 0 150 ASN 1 0 170 ASN 1 0 193 ASN 1 0 220 ASN 1 0 235 GLN 1 0 288 HIS 1 0 293 HIS 1 0 333 HIS 1 0 401 ASN 1 0 404 GLN 1 0 451 GLN 1 0 466 HIS 1 1 49 HIS 1 1 49 HIS 1 1 64 HIS	1	Z	466	HIS	
1 0 64 HIS 1 0 101 ASN 1 0 150 ASN 1 0 170 ASN 1 0 193 ASN 1 0 220 ASN 1 0 235 GLN 1 0 288 HIS 1 0 293 HIS 1 0 333 HIS 1 0 401 ASN 1 0 404 GLN 1 0 444 ASN 1 0 451 GLN 1 0 466 HIS 1 1 37 HIS 1 1 49 HIS 1 1 64 HIS	1		37		
1 0 64 HIS 1 0 101 ASN 1 0 150 ASN 1 0 170 ASN 1 0 193 ASN 1 0 220 ASN 1 0 235 GLN 1 0 288 HIS 1 0 293 HIS 1 0 333 HIS 1 0 401 ASN 1 0 404 GLN 1 0 444 ASN 1 0 451 GLN 1 0 466 HIS 1 1 37 HIS 1 1 49 HIS 1 1 64 HIS	1	0	49	HIS	
1 0 150 ASN 1 0 170 ASN 1 0 193 ASN 1 0 220 ASN 1 0 235 GLN 1 0 288 HIS 1 0 293 HIS 1 0 333 HIS 1 0 401 ASN 1 0 404 GLN 1 0 414 ASN 1 0 451 GLN 1 0 466 HIS 1 1 37 HIS 1 1 49 HIS 1 1 64 HIS	1	0	64	HIS	
1 0 170 ASN 1 0 193 ASN 1 0 220 ASN 1 0 235 GLN 1 0 288 HIS 1 0 293 HIS 1 0 333 HIS 1 0 401 ASN 1 0 404 GLN 1 0 451 GLN 1 0 466 HIS 1 1 37 HIS 1 1 49 HIS 1 1 64 HIS	1	0	101	ASN	
1 0 193 ASN 1 0 220 ASN 1 0 235 GLN 1 0 288 HIS 1 0 293 HIS 1 0 333 HIS 1 0 401 ASN 1 0 404 GLN 1 0 451 GLN 1 0 466 HIS 1 1 37 HIS 1 1 49 HIS 1 1 64 HIS	1	0	150	ASN	
1 0 220 ASN 1 0 235 GLN 1 0 288 HIS 1 0 293 HIS 1 0 333 HIS 1 0 401 ASN 1 0 404 GLN 1 0 451 GLN 1 0 466 HIS 1 1 37 HIS 1 1 49 HIS 1 1 64 HIS	1	0	170	ASN	
1 0 235 GLN 1 0 288 HIS 1 0 293 HIS 1 0 333 HIS 1 0 401 ASN 1 0 404 GLN 1 0 414 ASN 1 0 451 GLN 1 0 466 HIS 1 1 37 HIS 1 1 49 HIS 1 1 64 HIS	1	0	193	ASN	
1 0 288 HIS 1 0 293 HIS 1 0 333 HIS 1 0 401 ASN 1 0 404 GLN 1 0 414 ASN 1 0 451 GLN 1 0 466 HIS 1 1 37 HIS 1 1 49 HIS 1 1 64 HIS	1	0	220	ASN	
1 0 293 HIS 1 0 333 HIS 1 0 401 ASN 1 0 404 GLN 1 0 414 ASN 1 0 451 GLN 1 0 466 HIS 1 1 37 HIS 1 1 49 HIS 1 1 64 HIS	1	0	235	GLN	
1 0 333 HIS 1 0 401 ASN 1 0 404 GLN 1 0 414 ASN 1 0 451 GLN 1 0 466 HIS 1 1 37 HIS 1 1 49 HIS 1 1 64 HIS	1	0	288	HIS	
1 0 333 HIS 1 0 401 ASN 1 0 404 GLN 1 0 414 ASN 1 0 451 GLN 1 0 466 HIS 1 1 37 HIS 1 1 49 HIS 1 1 64 HIS	1	0	293	HIS	
1 0 401 ASN 1 0 404 GLN 1 0 414 ASN 1 0 451 GLN 1 0 466 HIS 1 1 37 HIS 1 1 49 HIS 1 1 64 HIS	1	0			
1 0 414 ASN 1 0 451 GLN 1 0 466 HIS 1 1 37 HIS 1 1 49 HIS 1 1 64 HIS	1	0	401	ASN	
1 0 414 ASN 1 0 451 GLN 1 0 466 HIS 1 1 37 HIS 1 1 49 HIS 1 1 64 HIS	1				
1 0 451 GLN 1 0 466 HIS 1 1 37 HIS 1 1 49 HIS 1 1 64 HIS	1	0	414	ASN	
1 0 466 HIS 1 1 37 HIS 1 1 49 HIS 1 1 64 HIS	1				
1 1 37 HIS 1 1 49 HIS 1 1 64 HIS					
1 1 49 HIS 1 1 64 HIS	1				
1 1 64 HIS	1	1			
1 1 101 ASN	1	1	101	ASN	

 $\begin{array}{|c|c|c|c|c|c|}\hline 1 & 101 & ASN \\\hline Continued on next page... \\\hline \end{array}$



Continued from previous page...

Conti	Continued from previous page			
Mol	Chain	Res	Type	
1	1	150	ASN	
1	1	193	ASN	
1	1	220	ASN	
1	1	235	GLN	
1	1	288	HIS	
1	1	293	HIS	
1	1	333	HIS	
1	1	401	ASN	
1	1	404	GLN	
1	1	414	ASN	
1	1	451	GLN	
1	1	466	HIS	
1	2	37	HIS	
1	2	49	HIS	
1	2 2	64	HIS	
1	2	101	ASN	
1	2	150	ASN	
1	2	193	ASN	
1		220	ASN	
1	2 2	235	GLN	
1	2	288	HIS	
1	2	293	HIS	
1	2	333	HIS	
1	2	401	ASN	
1	2	404	GLN	
1	2	414	ASN	
1	2	451	GLN	
1	2	466	HIS	
1	3	37	HIS	
1	3	49	HIS	
1	3	64	HIS	
1	3	101	ASN	
1	3	150	ASN	
1	3	193	ASN	
1	3	220	ASN	
1	3	235	GLN	
1	3	288	HIS	
1	3	293	HIS	
1	3	333	HIS	
1	3	401	ASN	
1	3	404	GLN	
1	3	414	ASN	



Continued from previous page...

Conti	Continued from previous page			
Mol	Chain	Res	Type	
1	3	451	GLN	
1	3	466	HIS	
1	4	37	HIS	
1	4	49	HIS	
1	4	64	HIS	
1	4	101	ASN	
1	4	150	ASN	
1	4	170	ASN	
1	4	193	ASN	
1	4	220	ASN	
1	4	235	GLN	
1	4	288	HIS	
1	4	293	HIS	
1	4	333	HIS	
1	4	401	ASN	
1	4	404	GLN	
1	4	414	ASN	
1	4	451	GLN	
1	5	37	HIS	
1	5	49	HIS	
1	5	64	HIS	
1	5	101	ASN	
1	5	150	ASN	
1	5	170	ASN	
1	5	193	ASN	
1	5	220	ASN	
1	5	235	GLN	
1	5	288	HIS	
1	5	293	HIS	
1	5	333	HIS	
1	5	401	ASN	
1	5	404	GLN	
1	5	414	ASN	
1	5	451	GLN	
1	5	466	HIS	
1	a	37	HIS	
1	a	49	HIS	
1	a	64	HIS	
1	a	101	ASN	
1	a	150	ASN	
1	a	170	ASN	
1	a	193	ASN	



Continued from previous page...

Conti	Continued from previous page			
Mol	Chain	Res	Type	
1	a	220	ASN	
1	a	235	GLN	
1	a	288	HIS	
1	a	293	HIS	
1	a	333	HIS	
1	a	401	ASN	
1	a	404	GLN	
1	a	414	ASN	
1	a	451	GLN	
1	b	37	HIS	
1	b	49	HIS	
1	b	64	HIS	
1	b	101	ASN	
1	b	150	ASN	
1	b	170	ASN	
1	b	193	ASN	
1	b	220	ASN	
1	b	235	GLN	
1	b	288	HIS	
1	b	293	HIS	
1	b	333	HIS	
1	b	401	ASN	
1	b	404	GLN	
1	b	414	ASN	
1	b	451	GLN	
1	b	466	HIS	
1	c	37	HIS	
1	С	49	HIS	
1	С	64	HIS	
1	С	101	ASN	
1	c	150	ASN	
1	c	170	ASN	
1	c	193	ASN	
1	c	220	ASN	
1	c	235	GLN	
1	c	288	HIS	
1	c	293	HIS	
1	c	333	HIS	
1	c	401	ASN	
1	c	404	GLN	
1	c	414	ASN	
1	С	451	GLN	



Continued from previous page...

			ous page
Mol	Chain	Res	Type
1	c	466	HIS
1	d	37	HIS
1	d	49	HIS
1	d	64	HIS
1	d	101	ASN
1	d	150	ASN
1	d	170	ASN
1	d	193	ASN
1	d	220	ASN
1	d	235	GLN
1	d	288	HIS
1	d	293	HIS
1	d	333	HIS
1	d	401	ASN
1	d	404	GLN
1	d	414	ASN
1	d	451	GLN
1	е	37	HIS
1	е	49	HIS
1	е	64	HIS
1	е	101	ASN
1	е	150	ASN
1	е	193	ASN
1	е	220	ASN
1	е	235	GLN
1	е	288	HIS
1	е	293	HIS
1	е	333	HIS
1	е	401	ASN
1	е	404	GLN
1	е	414	ASN
1	е	451	GLN
1	e	466	HIS
1	f	37	HIS
1	f	49	HIS
1	f	64	HIS
1	f	101	ASN
1	f	150	ASN
1	f	170	ASN
1	f	193	ASN
1	f	220	ASN
1	f	235	GLN



Continued from previous page...

Conti	Continued from previous page			
Mol	Chain	Res	Type	
1	f	288	HIS	
1	f	293	HIS	
1	f	333	HIS	
1	f	401	ASN	
1	f	404	GLN	
1	f	414	ASN	
1	f	451	GLN	
1	g	37	HIS	
1	g	49	HIS	
1	g	64	HIS	
1	g	101	ASN	
1	g	150	ASN	
1	g	170	ASN	
1	g	193	ASN	
1	g	220	ASN	
1	g	235	GLN	
1	g	288	HIS	
1	g	293	HIS	
1	g	333	HIS	
1	g	401	ASN	
1	g	404	GLN	
1	g	414	ASN	
1	g	451	GLN	
1	g	466	HIS	
1	h	37	HIS	
1	h	49	HIS	
1	h	64	HIS	
1	h	101	ASN	
1	h	150	ASN	
1	h	170	ASN	
1	h	193	ASN	
1	h	220	ASN	
1	h	235	GLN	
1	h	288	HIS	
1	h	293	HIS	
1	h	333	HIS	
1	h	401	ASN	
1	h	404	GLN	
1	h	414	ASN	
1	h	451	GLN	
1	i	37	HIS	
1	i	49	HIS	



Continued from previous page...

			ous page
Mol	Chain	Res	Type
1	i	64	HIS
1	i	101	ASN
1	i	150	ASN
1	i	193	ASN
1	i	220	ASN
1	i	235	GLN
1	i	288	HIS
1	i	293	HIS
1	i	333	HIS
1	i	401	ASN
1	i	404	GLN
1	i	414	ASN
1	i	451	GLN
1	j	37	HIS
1	j j	49	HIS
1	j	64	HIS
1	j	101	ASN
1	j	150	ASN
1	j	193	ASN
1	j j	220	ASN
1	j	235	GLN
1	j	288	HIS
1	j	293	HIS
1	j	333	HIS
1	j	401	ASN
1	j	404	GLN
1	j	414	ASN
1	j	451	GLN
1	j	466	HIS
1	k	37	HIS
1	k	49	HIS
1	k	64	HIS
1	k	101	ASN
1	k	150	ASN
1	k	193	ASN
1	k	220	ASN
1	k	235	GLN
1	k	288	HIS
1	k	293	HIS
1	k	333	HIS
1	k	401	ASN
1	k	404	GLN



Continued from previous page...

Conti	Continued from previous page			
Mol	Chain	Res	Type	
1	k	414	ASN	
1	k	451	GLN	
1	1	37	HIS	
1	1	49	HIS	
1	1	64	HIS	
1	1	101	ASN	
1	1	150	ASN	
1	1	170	ASN	
1	1	193	ASN	
1	1	220	ASN	
1	1	235	GLN	
1	1	288	HIS	
1	1	293	HIS	
1	1	333	HIS	
1	1	401	ASN	
1	1	404	GLN	
1	1	414	ASN	
1	1	451	GLN	
1	1	466	HIS	
1	m	37	HIS	
1	m	49	HIS	
1	m	64	HIS	
1	m	101	ASN	
1	m	150	ASN	
1	m	170	ASN	
1	m	193	ASN	
1	m	220	ASN	
1	m	235	GLN	
1	m	288	HIS	
1	m	293	HIS	
1	m	333	HIS	
1	m	401	ASN	
1	m	404	GLN	
1	m	414	ASN	
1	m	451	GLN	
1	m	466	HIS	
1	n	37	HIS	
1	n	49	HIS	
1	n	64	HIS	
1	n	101	ASN	
1	n	150	ASN	
1	n	170	ASN	



Continued from previous page...

Conti	Continued from previous page			
Mol	Chain	Res	Type	
1	n	193	ASN	
1	n	220	ASN	
1	n	235	GLN	
1	n	288	HIS	
1	n	293	HIS	
1	n	333	HIS	
1	n	401	ASN	
1	n	404	GLN	
1	n	414	ASN	
1	n	451	GLN	
1	n	466	HIS	
1	О	37	HIS	
1	О	49	HIS	
1	О	64	HIS	
1	О	101	ASN	
1	О	150	ASN	
1	О	170	ASN	
1	О	193	ASN	
1	О	220	ASN	
1	О	235	GLN	
1	О	288	HIS	
1	О	293	HIS	
1	О	333	HIS	
1	О	401	ASN	
1	О	404	GLN	
1	О	414	ASN	
1	О	451	GLN	
1	О	466	HIS	
1	р	37	HIS	
1	р	49	HIS	
1	p	64	HIS	
1	p	101	ASN	
1	p	150	ASN	
1	p	193	ASN	
1	p	220	ASN	
1	p	235	GLN	
1	p	288	HIS	
1	p	293	HIS	
1	p	333	HIS	
1	p	401	ASN	
1	p	404	GLN	
1	p	414	ASN	



Continued from previous page...

Conti	Continued from previous page			
Mol	Chain	Res	Type	
1	p	451	GLN	
1	q	37	HIS	
1	q	49	HIS	
1	q	64	HIS	
1	q	101	ASN	
1	q	150	ASN	
1	q	170	ASN	
1	q	193	ASN	
1	q	220	ASN	
1	q	235	GLN	
1	q	288	HIS	
1	q	293	HIS	
1	q	333	HIS	
1	q	401	ASN	
1	q	404	GLN	
1	q	414	ASN	
1	q	451	GLN	
1	r	37	HIS	
1	r	49	HIS	
1	r	64	HIS	
1	r	101	ASN	
1	r	150	ASN	
1	r	193	ASN	
1	r	220	ASN	
1	r	235	GLN	
1	r	288	HIS	
1	r	293	HIS	
1	r	333	HIS	
1	r	401	ASN	
1	r	404	GLN	
1	r	414	ASN	
1	r	451	GLN	
1	r	466	HIS	
1	s	37	HIS	
1	s	49	HIS	
1	s	64	HIS	
1	s	101	ASN	
1	s	150	ASN	
1	s	193	ASN	
1	S	220	ASN	
1	S	235	GLN	
1	S	288	HIS	

S | 288 | HIS | Continued on next page...



Continued from previous page...

Conti	Continued from previous page			
Mol	Chain	Res	Type	
1	s	293	HIS	
1	S	333	HIS	
1	s	401	ASN	
1	S	404	GLN	
1	S	414	ASN	
1	S	451	GLN	
1	S	466	HIS	
1	t	37	HIS	
1	t	49	HIS	
1	t	64	HIS	
1	t	101	ASN	
1	t	150	ASN	
1	t	170	ASN	
1	t	193	ASN	
1	t	220	ASN	
1	t	235	GLN	
1	t	288	HIS	
1	t	293	HIS	
1	t	333	HIS	
1	t	401	ASN	
1	t	404	GLN	
1	t	414	ASN	
1	t	451	GLN	
1	u	37	HIS	
1	u	49	HIS	
1	u	64	HIS	
1	u	101	ASN	
1	u	150	ASN	
1	u	193	ASN	
1	u	220	ASN	
1	u	235	GLN	
1	u	288	HIS	
1	u	293	HIS	
1	u	333	HIS	
1	u	401	ASN	
1	u	404	GLN	
1	u	414	ASN	
1	u	451	GLN	
1	u	466	HIS	
1	V	37	HIS	
1	V	49	HIS	
1	V	64	HIS	



Continued from previous page...

Continued from previous page			
Mol	Chain	Res	Type
1	V	101	ASN
1	V	150	ASN
1	V	193	ASN
1	V	220	ASN
1	V	235	GLN
1	V	288	HIS
1	V	293	HIS
1	V	333	HIS
1	V	401	ASN
1	V	404	GLN
1	V	414	ASN
1	V	451	GLN
1	V	466	HIS
1	W	37	HIS
1	W	49	HIS
1	W	64	HIS
1	W	101	ASN
1	W	150	ASN
1	W	170	ASN
1	W	193	ASN
1	W	220	ASN
1	W	235	GLN
1	W	288	HIS
1	W	293	HIS
1	W	333	HIS
1	W	401	ASN
1	W	404	GLN
1	W	414	ASN
1	W	451	GLN
1	X	37	HIS
1	X	49	HIS
1	X	64	HIS
1	X	101	ASN
1	X	150	ASN
1	X	193	ASN
1	X	220	ASN
1	X	235	GLN
1	X	288	HIS
1	X	293	HIS
1	X	333	HIS
1	X	401	ASN
1	X	404	GLN



Continued from previous page...

Continued from previous page			
Mol	Chain	Res	Type
1	X	414	ASN
1	X	451	GLN
1	X	466	HIS
1	у	37	HIS
1	У	49	HIS
1	у	64	HIS
1	у	101	ASN
1	у	150	ASN
1	у	170	ASN
1	у	193	ASN
1	У	220	ASN
1	У	235	GLN
1	У	288	HIS
1	у	293	HIS
1	у	333	HIS
1	У	401	ASN
1	у	404	GLN
1	У	414	ASN
1	у	451	GLN
1	Z	37	HIS
1	Z	49	HIS
1	Z	64	HIS
1	Z	101	ASN
1	Z	150	ASN
1	Z	170	ASN
1	Z	193	ASN
1	Z	220	ASN
1	Z	235	GLN
1	Z	288	HIS
1	Z	293	HIS
1	Z	333	HIS
1	Z	401	ASN
1	Z	404	GLN
1	Z	414	ASN
1	Z	451	GLN
1	Z	466	HIS
1	6	37	HIS
1	6	49	HIS
1	6	64	HIS
1	6	101	ASN
1	6	150	ASN
1	6	170	ASN



Continued from previous page...

Mol	Chain	Res	$oxed{\mathbf{Type}}$
1	6	193	ASN
1	6	220	ASN
1	6	235	GLN
1	6	288	HIS
1	6	293	HIS
1	6	333	HIS
1	6	401	ASN
1	6	404	GLN
1	6	414	ASN
1	6	451	GLN
1	6	466	HIS
1	7	37	HIS
1	7	49	HIS
1	7	64	HIS
1	7	101	ASN
1	7	150	ASN
1	7	170	ASN
1	7	193	ASN
1	7	220	ASN
1	7	235	GLN
1	7	288	HIS
1	7	293	HIS
1	7	333	HIS
1	7	401	ASN
1	7	404	GLN
1	7	414	ASN
1	7	451	GLN
1	7	466	HIS

5.3.3 RNA (i)

There are no RNA molecules in this entry.

5.4 Non-standard residues in protein, DNA, RNA chains (i)

There are no non-standard protein/DNA/RNA residues in this entry.

5.5 Carbohydrates (i)

There are no monosaccharides in this entry.



5.6 Ligand geometry (i)

There are no ligands in this entry.

5.7 Other polymers (i)

There are no such residues in this entry.

5.8 Polymer linkage issues (i)

There are no chain breaks in this entry.




6 Map visualisation (i)

This section contains visualisations of the EMDB entry EMD-7302. These allow visual inspection of the internal detail of the map and identification of artifacts.

No raw map or half-maps were deposited for this entry and therefore no images, graphs, etc. pertaining to the raw map can be shown.

6.1 Orthogonal projections (i)


6.1.1 Primary map



The images above show the map projected in three orthogonal directions.

6.2 Central slices (i)

6.2.1 Primary map






The images above show central slices of the map in three orthogonal directions.

6.3 Largest variance slices (i)


6.3.1 Primary map



The images above show the largest variance slices of the map in three orthogonal directions.

6.4 Orthogonal standard-deviation projections (False-color) (i)

6.4.1 Primary map

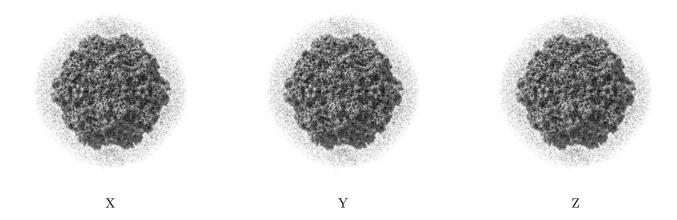


The images above show the map standard deviation projections with false color in three orthogonal directions. Minimum values are shown in green, max in blue, and dark to light orange shades represent small to large values respectively.



6.5 Orthogonal surface views (i)

6.5.1 Primary map



The images above show the 3D surface view of the map at the recommended contour level 1.0. These images, in conjunction with the slice images, may facilitate assessment of whether an appropriate contour level has been provided.

6.6 Mask visualisation (i)

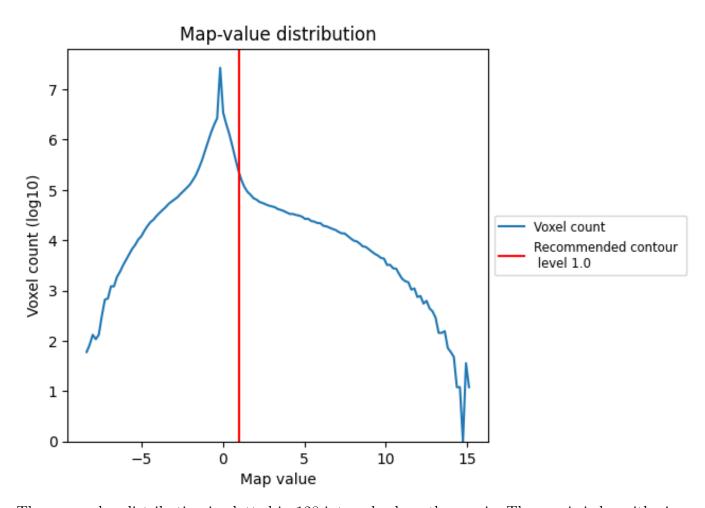
This section was not generated. No masks/segmentation were deposited.



7 Map analysis (i)

This section contains the results of statistical analysis of the map.

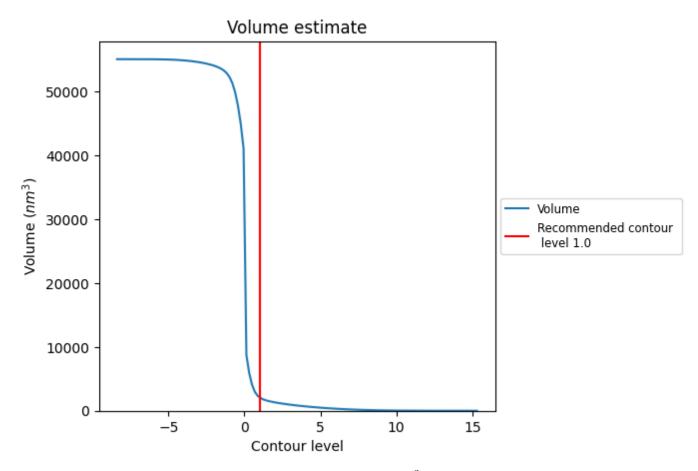
7.1 Map-value distribution (i)



The map-value distribution is plotted in 128 intervals along the x-axis. The y-axis is logarithmic. A spike in this graph at zero usually indicates that the volume has been masked.



7.2 Volume estimate (i)

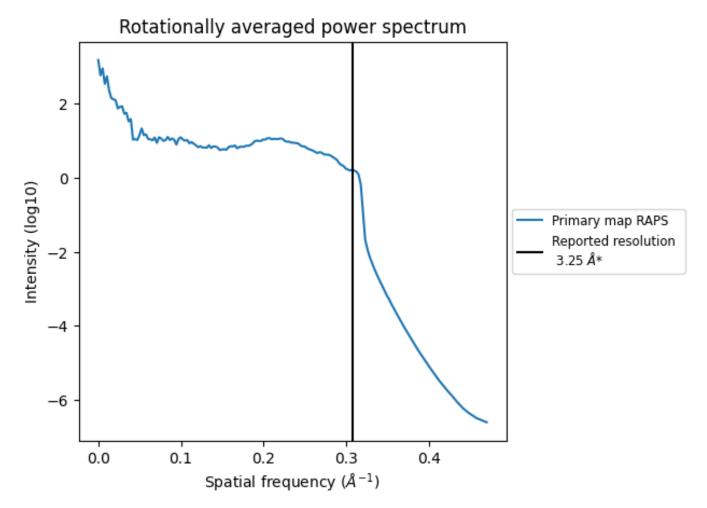


The volume at the recommended contour level is $2109~\mathrm{nm}^3$; this corresponds to an approximate mass of $1905~\mathrm{kDa}$.

The volume estimate graph shows how the enclosed volume varies with the contour level. The recommended contour level is shown as a vertical line and the intersection between the line and the curve gives the volume of the enclosed surface at the given level.



7.3 Rotationally averaged power spectrum (i)



^{*}Reported resolution corresponds to spatial frequency of 0.308 $\rm \AA^{-1}$



8 Fourier-Shell correlation (i)


This section was not generated. No FSC curve or half-maps provided.



9 Map-model fit (i)

This section contains information regarding the fit between EMDB map EMD-7302 and PDB model 6BX1. Per-residue inclusion information can be found in section 3 on page 10.


9.1 Map-model overlay (i)



The images above show the 3D surface view of the map at the recommended contour level 1.0 at 50% transparency in yellow overlaid with a ribbon representation of the model coloured in blue. These images allow for the visual assessment of the quality of fit between the atomic model and the map.




9.2 Q-score mapped to coordinate model (i)



The images above show the model with each residue coloured according its Q-score. This shows their resolvability in the map with higher Q-score values reflecting better resolvability. Please note: Q-score is calculating the resolvability of atoms, and thus high values are only expected at resolutions at which atoms can be resolved. Low Q-score values may therefore be expected for many entries.

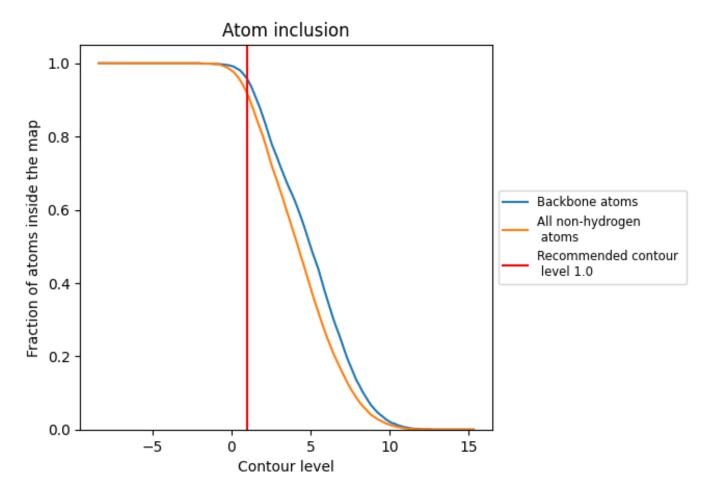
9.3 Atom inclusion mapped to coordinate model (i)



The images above show the model with each residue coloured according to its atom inclusion. This shows to what extent they are inside the map at the recommended contour level (1.0).



9.4 Atom inclusion (i)



At the recommended contour level, 96% of all backbone atoms, 92% of all non-hydrogen atoms, are inside the map.



9.5 Map-model fit summary (i)

The table lists the average atom inclusion at the recommended contour level (1.0) and Q-score for the entire model and for each chain.

Chain	Atom inclusion	Q-score
All	0.9170	0.5500
0	0.9180	0.5510
1	0.9190	0.5510
2	0.9180	0.5510
3	0.9190	0.5500
4	0.9140	0.5500
5	0.9180	0.5500
6	0.9140	0.5510
7	0.9180	0.5500
A	0.9140	0.5500
В	0.9160	0.5500
С	0.9190	0.5510
D	0.9170	0.5520
Е	0.9180	0.5510
F	0.9180	0.5510
G	0.9170	0.5500
Н	0.9190	0.5490
I	0.9160	0.5480
J	0.9140	0.5500
K	0.9180	0.5510
L	0.9170	0.5490
M	0.9190	0.5510
N	0.9160	0.5510
О	0.9160	0.5500
P	0.9140	0.5520
Q	0.9180	0.5510
R	0.9140	0.5510
S	0.9180	0.5510
Т	0.9190	0.5500
U	0.9150	0.5510
V	0.9150	0.5510
W	0.9190	0.5490
X	0.9180	0.5510
Y	0.9190	0.5500
Z	0.9170	0.5510





$Continued\ from\ previous\ page...$

Chain	Atom inclusion	Q-score
a	0.9180	0.5510
b	0.9180	0.5500
С	0.9170	0.5500
d	0.9160	0.5480
е	0.9140	0.5500
f	0.9190	0.5500
g	0.9140	0.5510
h	0.9170	0.5500
i	0.9150	0.5510
j	0.9140	0.5510
k	0.9180	0.5500
1	0.9180	0.5500
m	0.9180	0.5510
n	0.9190	0.5500
О	0.9190	0.5500
p	0.9190	0.5500
q	0.9160	0.5500
r	0.9140	0.5490
s	0.9170	0.5490
t	0.9140	0.5530
u	0.9170	0.5510
V	0.9160	0.5500
W	0.9140	0.5510
X	0.9160	0.5500
У	0.9180	0.5510
Z	0.9150	0.5520

