

# Full wwPDB X-ray Structure Validation Report (i)

Dec 8, 2023 - 07:42 am GMT

PDB ID : 8BRZ

Title : Room-temperature structure of Pedobacter heparinus N-acetylglucosamine 2-

epimerase at 52 MPa helium gas pressure in a sapphire capillary

Authors: Lieske, J.; Saouane, S.; Assmann, M.; Zaun, H.; Kuballa, J.; Meents, A.

Deposited on : 2022-11-24

Resolution : 1.70 Å(reported)

This is a Full wwPDB X-ray Structure Validation Report for a publicly released PDB entry.

We welcome your comments at *validation@mail.wwpdb.org*A user guide is available at

https://www.wwpdb.org/validation/2017/XrayValidationReportHelp with specific help available everywhere you see the (i) symbol.

The types of validation reports are described at http://www.wwpdb.org/validation/2017/FAQs#types.

The following versions of software and data (see references (1)) were used in the production of this report:

MolProbity: 4.02b-467

Mogul : 1.8.4, CSD as541be (2020)

Xtriage (Phenix) : 1.13 EDS : 2.36

Percentile statistics : 20191225.v01 (using entries in the PDB archive December 25th 2019)

 $Refmac \quad : \quad 5.8.0158$ 

CCP4 : 7.0.044 (Gargrove)

Ideal geometry (proteins) : Engh & Huber (2001) Ideal geometry (DNA, RNA) : Parkinson et al. (1996)

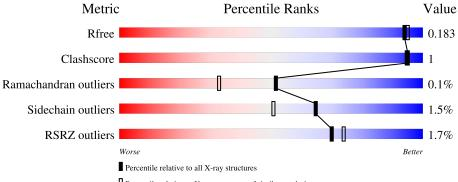
Validation Pipeline (wwPDB-VP) : 2.36

# 1 Overall quality at a glance (i)

The following experimental techniques were used to determine the structure: X- $RAY\ DIFFRACTION$ 

The reported resolution of this entry is 1.70 Å.

Percentile scores (ranging between 0-100) for global validation metrics of the entry are shown in the following graphic. The table shows the number of entries on which the scores are based.



Percentile relative to X-ray structures of similar resolution

Metric	Whole archive	Similar resolution
Metric	$(\# \mathrm{Entries})$	$(\#  ext{Entries},  ext{ resolution range}( ext{Å}))$
$R_{free}$	130704	4298 (1.70-1.70)
Clashscore	141614	4695 (1.70-1.70)
Ramachandran outliers	138981	4610 (1.70-1.70)
Sidechain outliers	138945	4610 (1.70-1.70)
RSRZ outliers	127900	4222 (1.70-1.70)

The table below summarises the geometric issues observed across the polymeric chains and their fit to the electron density. The red, orange, yellow and green segments of the lower bar indicate the fraction of residues that contain outliers for >=3, 2, 1 and 0 types of geometric quality criteria respectively. A grey segment represents the fraction of residues that are not modelled. The numeric value for each fraction is indicated below the corresponding segment, with a dot representing fractions <=5% The upper red bar (where present) indicates the fraction of residues that have poor fit to the electron density. The numeric value is given above the bar.

Mol	Chain	Length	Quality of chain		
1	A	418	88%		8%
1	В	418	88%	5%	8%



# 2 Entry composition (i)

There are 4 unique types of molecules in this entry. The entry contains 13445 atoms, of which 6325 are hydrogens and 0 are deuteriums.

In the tables below, the ZeroOcc column contains the number of atoms modelled with zero occupancy, the AltConf column contains the number of residues with at least one atom in alternate conformation and the Trace column contains the number of residues modelled with at most 2 atoms.

• Molecule 1 is a protein called N-acylglucosamine 2-epimerase.

Mol	Chain	Residues		Atoms			ZeroOcc	AltConf	Trace		
1	A	386	Total 6551	C 2147	H 3202	N 575	O 611	S 16	0	17	0
1	В	386	Total 6408	_		N 561	O 602	S 16	0	10	0

There are 32 discrepancies between the modelled and reference sequences:

A         -13         GLY         -         expression tag         UNP C6Y4           A         -12         SER         -         expression tag         UNP C6Y4           A         -11         SER         -         expression tag         UNP C6Y4           A         -10         HIS         -         expression tag         UNP C6Y4           A         -9         HIS         -         expression tag         UNP C6Y4           A         -8         HIS         -         expression tag         UNP C6Y4           A         -6         HIS         -         expression tag         UNP C6Y4           A         -6         HIS         -         expression tag         UNP C6Y4           A         -5         HIS         -         expression tag         UNP C6Y4           A         -4         SER         -         expression tag         UNP C6Y4           A         -1         PRO         -         expression tag         UNP C6Y4           A         -1         PRO         -         expression tag         UNP C6Y4           A         -1         PRO         -         expression tag         UNP C6Y4	Chain	Residue	Modelled	Actual	Comment	Reference
A -12 SER - expression tag UNP C6Y4 A -11 SER - expression tag UNP C6Y4 A -10 HIS - expression tag UNP C6Y4 A -9 HIS - expression tag UNP C6Y4 A -8 HIS - expression tag UNP C6Y4 A -6 HIS - expression tag UNP C6Y4 A -5 HIS - expression tag UNP C6Y4 A -5 HIS - expression tag UNP C6Y4 A -4 SER - expression tag UNP C6Y4 A -3 GLN - expression tag UNP C6Y4 A -1 PRO - expression tag UNP C6Y4 A -1 PRO - expression tag UNP C6Y4 A -1 SER - expression tag UNP C6Y4 A -1 SER - expression tag UNP C6Y4 A -1 PRO - expression tag UNP C6Y4 B -11 SER - expression tag UNP C6Y4 B -13 GLY - expression tag UNP C6Y4 B -11 SER - expression tag UNP C6Y4 B -10 HIS - expression tag UNP C6Y4 B -9 HIS - expression tag UNP C6Y4 B -8 HIS - expression tag UNP C6Y4 B -7 HIS - expression tag UNP C6Y4	A	-14	MET	-	initiating methionine	UNP C6Y403
A -11 SER - expression tag UNP C6Y4 A -10 HIS - expression tag UNP C6Y4 A -9 HIS - expression tag UNP C6Y4 A -8 HIS - expression tag UNP C6Y4 A -7 HIS - expression tag UNP C6Y4 A -6 HIS - expression tag UNP C6Y4 A -5 HIS - expression tag UNP C6Y4 A -5 HIS - expression tag UNP C6Y4 A -4 SER - expression tag UNP C6Y4 A -3 GLN - expression tag UNP C6Y4 A -2 ASP - expression tag UNP C6Y4 A -1 PRO - expression tag UNP C6Y4 A 0 ASN - expression tag UNP C6Y4 A 1 SER - expression tag UNP C6Y4 B -14 MET - initiating methionine UNP C6Y4 B -12 SER - expression tag UNP C6Y4 B -11 SER - expression tag UNP C6Y4 B -10 HIS - expression tag UNP C6Y4 B -9 HIS - expression tag UNP C6Y4 B -8 HIS - expression tag UNP C6Y4 B -7 HIS - expression tag UNP C6Y4	A	-13	GLY	-	expression tag	UNP C6Y403
A         -10         HIS         -         expression tag         UNP C6Y4           A         -9         HIS         -         expression tag         UNP C6Y4           A         -8         HIS         -         expression tag         UNP C6Y4           A         -7         HIS         -         expression tag         UNP C6Y4           A         -6         HIS         -         expression tag         UNP C6Y4           A         -5         HIS         -         expression tag         UNP C6Y4           A         -4         SER         -         expression tag         UNP C6Y4           A         -3         GLN         -         expression tag         UNP C6Y4           A         -1         PRO         -         expression tag         UNP C6Y4           A         -1         PRO         -         expression tag         UNP C6Y4           A         1         SER         -         expression tag         UNP C6Y4           B         -14         MET         -         initiating methionine         UNP C6Y4           B         -13         GLY         -         expression tag         UNP C6Y4 <tr< td=""><td>A</td><td>-12</td><td>SER</td><td>-</td><td>expression tag</td><td>UNP C6Y403</td></tr<>	A	-12	SER	-	expression tag	UNP C6Y403
A         -9         HIS         -         expression tag         UNP C6Y4           A         -8         HIS         -         expression tag         UNP C6Y4           A         -7         HIS         -         expression tag         UNP C6Y4           A         -6         HIS         -         expression tag         UNP C6Y4           A         -5         HIS         -         expression tag         UNP C6Y4           A         -4         SER         -         expression tag         UNP C6Y4           A         -3         GLN         -         expression tag         UNP C6Y4           A         -1         PRO         -         expression tag         UNP C6Y4           A         -1         PRO         -         expression tag         UNP C6Y4           A         1         SER         -         expression tag         UNP C6Y4           B         -14         MET         -         initiating methionine         UNP C6Y4           B         -13         GLY         -         expression tag         UNP C6Y4           B         -11         SER         -         expression tag         UNP C6Y4 <tr< td=""><td>A</td><td>-11</td><td>SER</td><td>-</td><td>expression tag</td><td>UNP C6Y403</td></tr<>	A	-11	SER	-	expression tag	UNP C6Y403
A         -8         HIS         -         expression tag         UNP C6Y4           A         -7         HIS         -         expression tag         UNP C6Y4           A         -6         HIS         -         expression tag         UNP C6Y4           A         -5         HIS         -         expression tag         UNP C6Y4           A         -4         SER         -         expression tag         UNP C6Y4           A         -3         GLN         -         expression tag         UNP C6Y4           A         -2         ASP         -         expression tag         UNP C6Y4           A         -1         PRO         -         expression tag         UNP C6Y4           A         1         SER         -         expression tag         UNP C6Y4           B         -14         MET         -         initiating methionine         UNP C6Y4           B         -13         GLY         -         expression tag         UNP C6Y4           B         -12         SER         -         expression tag         UNP C6Y4           B         -11         SER         -         expression tag         UNP C6Y4 <t< td=""><td>A</td><td>-10</td><td>HIS</td><td>-</td><td>expression tag</td><td>UNP C6Y403</td></t<>	A	-10	HIS	-	expression tag	UNP C6Y403
A         -7         HIS         -         expression tag         UNP C6Y4           A         -6         HIS         -         expression tag         UNP C6Y4           A         -5         HIS         -         expression tag         UNP C6Y4           A         -4         SER         -         expression tag         UNP C6Y4           A         -3         GLN         -         expression tag         UNP C6Y4           A         -1         PRO         -         expression tag         UNP C6Y4           A         1         SER         -         expression tag         UNP C6Y4           A         1         SER         -         expression tag         UNP C6Y4           B         -14         MET         -         initiating methionine         UNP C6Y4           B         -13         GLY         -         expression tag         UNP C6Y4           B         -12         SER         -         expression tag         UNP C6Y4           B         -11         SER         -         expression tag         UNP C6Y4           B         -10         HIS         -         expression tag         UNP C6Y4 <t< td=""><td>A</td><td>-9</td><td>HIS</td><td>-</td><td>expression tag</td><td>UNP C6Y403</td></t<>	A	-9	HIS	-	expression tag	UNP C6Y403
A         -6         HIS         -         expression tag         UNP C6Y4           A         -5         HIS         -         expression tag         UNP C6Y4           A         -4         SER         -         expression tag         UNP C6Y4           A         -3         GLN         -         expression tag         UNP C6Y4           A         -2         ASP         -         expression tag         UNP C6Y4           A         -1         PRO         -         expression tag         UNP C6Y4           A         1         SER         -         expression tag         UNP C6Y4           B         -14         MET         -         initiating methionine         UNP C6Y4           B         -13         GLY         -         expression tag         UNP C6Y4           B         -12         SER         -         expression tag         UNP C6Y4           B         -11         SER         -         expression tag         UNP C6Y4           B         -10         HIS         -         expression tag         UNP C6Y4           B         -9         HIS         -         expression tag         UNP C6Y4      <	A	-8	HIS	_	expression tag	UNP C6Y403
A         -5         HIS         -         expression tag         UNP C6Y4           A         -4         SER         -         expression tag         UNP C6Y4           A         -3         GLN         -         expression tag         UNP C6Y4           A         -2         ASP         -         expression tag         UNP C6Y4           A         -1         PRO         -         expression tag         UNP C6Y4           A         0         ASN         -         expression tag         UNP C6Y4           A         1         SER         -         expression tag         UNP C6Y4           B         -14         MET         -         initiating methionine         UNP C6Y4           B         -13         GLY         -         expression tag         UNP C6Y4           B         -12         SER         -         expression tag         UNP C6Y4           B         -11         SER         -         expression tag         UNP C6Y4           B         -10         HIS         -         expression tag         UNP C6Y4           B         -9         HIS         -         expression tag         UNP C6Y4 <t< td=""><td>A</td><td>-7</td><td>HIS</td><td>-</td><td>expression tag</td><td>UNP C6Y403</td></t<>	A	-7	HIS	-	expression tag	UNP C6Y403
A         -4         SER         -         expression tag         UNP C6Y4           A         -3         GLN         -         expression tag         UNP C6Y4           A         -2         ASP         -         expression tag         UNP C6Y4           A         -1         PRO         -         expression tag         UNP C6Y4           A         0         ASN         -         expression tag         UNP C6Y4           A         1         SER         -         expression tag         UNP C6Y4           B         -14         MET         -         initiating methionine         UNP C6Y4           B         -13         GLY         -         expression tag         UNP C6Y4           B         -12         SER         -         expression tag         UNP C6Y4           B         -11         SER         -         expression tag         UNP C6Y4           B         -10         HIS         -         expression tag         UNP C6Y4           B         -9         HIS         -         expression tag         UNP C6Y4           B         -8         HIS         -         expression tag         UNP C6Y4 <t< td=""><td>A</td><td>-6</td><td>HIS</td><td>-</td><td>expression tag</td><td>UNP C6Y403</td></t<>	A	-6	HIS	-	expression tag	UNP C6Y403
A         -3         GLN         -         expression tag         UNP C6Y4           A         -2         ASP         -         expression tag         UNP C6Y4           A         -1         PRO         -         expression tag         UNP C6Y4           A         0         ASN         -         expression tag         UNP C6Y4           A         1         SER         -         expression tag         UNP C6Y4           B         -14         MET         -         initiating methionine         UNP C6Y4           B         -13         GLY         -         expression tag         UNP C6Y4           B         -12         SER         -         expression tag         UNP C6Y4           B         -11         SER         -         expression tag         UNP C6Y4           B         -10         HIS         -         expression tag         UNP C6Y4           B         -9         HIS         -         expression tag         UNP C6Y4           B         -8         HIS         -         expression tag         UNP C6Y4           B         -7         HIS         -         expression tag         UNP C6Y4 <td>A</td> <td>-5</td> <td>HIS</td> <td>-</td> <td>expression tag</td> <td>UNP C6Y403</td>	A	-5	HIS	-	expression tag	UNP C6Y403
A         -2         ASP         -         expression tag         UNP C6Y4           A         -1         PRO         -         expression tag         UNP C6Y4           A         0         ASN         -         expression tag         UNP C6Y4           A         1         SER         -         expression tag         UNP C6Y4           B         -14         MET         -         initiating methionine         UNP C6Y4           B         -13         GLY         -         expression tag         UNP C6Y4           B         -12         SER         -         expression tag         UNP C6Y4           B         -11         SER         -         expression tag         UNP C6Y4           B         -10         HIS         -         expression tag         UNP C6Y4           B         -9         HIS         -         expression tag         UNP C6Y4           B         -8         HIS         -         expression tag         UNP C6Y4           B         -7         HIS         -         expression tag         UNP C6Y4	A	-4	SER	-	expression tag	UNP C6Y403
A -1 PRO - expression tag UNP C6Y4 A 0 ASN - expression tag UNP C6Y4 A 1 SER - expression tag UNP C6Y4 B -14 MET - initiating methionine UNP C6Y4 B -13 GLY - expression tag UNP C6Y4 B -12 SER - expression tag UNP C6Y4 B -11 SER - expression tag UNP C6Y4 B -10 HIS - expression tag UNP C6Y4 B -9 HIS - expression tag UNP C6Y4 B -8 HIS - expression tag UNP C6Y4 B -8 HIS - expression tag UNP C6Y4 B -7 HIS - expression tag UNP C6Y4	A	-3	GLN	-	expression tag	UNP C6Y403
A         0         ASN         -         expression tag         UNP C6Y4           A         1         SER         -         expression tag         UNP C6Y4           B         -14         MET         -         initiating methionine         UNP C6Y4           B         -13         GLY         -         expression tag         UNP C6Y4           B         -12         SER         -         expression tag         UNP C6Y4           B         -11         SER         -         expression tag         UNP C6Y4           B         -10         HIS         -         expression tag         UNP C6Y4           B         -9         HIS         -         expression tag         UNP C6Y4           B         -8         HIS         -         expression tag         UNP C6Y4           B         -7         HIS         -         expression tag         UNP C6Y4	A	-2	ASP	-	expression tag	UNP C6Y403
A 1 SER - expression tag UNP C6Y4 B -14 MET - initiating methionine UNP C6Y4 B -13 GLY - expression tag UNP C6Y4 B -12 SER - expression tag UNP C6Y4 B -11 SER - expression tag UNP C6Y4 B -10 HIS - expression tag UNP C6Y4 B -9 HIS - expression tag UNP C6Y4 B -8 HIS - expression tag UNP C6Y4 B -8 HIS - expression tag UNP C6Y4 B -8 HIS - expression tag UNP C6Y4	A	-1	PRO	-	expression tag	UNP C6Y403
B         -14         MET         -         initiating methionine         UNP C6Y4           B         -13         GLY         -         expression tag         UNP C6Y4           B         -12         SER         -         expression tag         UNP C6Y4           B         -11         SER         -         expression tag         UNP C6Y4           B         -10         HIS         -         expression tag         UNP C6Y4           B         -9         HIS         -         expression tag         UNP C6Y4           B         -8         HIS         -         expression tag         UNP C6Y4           B         -7         HIS         -         expression tag         UNP C6Y4	A	0	ASN	-	expression tag	UNP C6Y403
B         -13         GLY         -         expression tag         UNP C6Y4           B         -12         SER         -         expression tag         UNP C6Y4           B         -11         SER         -         expression tag         UNP C6Y4           B         -10         HIS         -         expression tag         UNP C6Y4           B         -9         HIS         -         expression tag         UNP C6Y4           B         -8         HIS         -         expression tag         UNP C6Y4           B         -7         HIS         -         expression tag         UNP C6Y4	A	1	SER	-	expression tag	UNP C6Y403
B -12 SER - expression tag UNP C6Y4 B -11 SER - expression tag UNP C6Y4 B -10 HIS - expression tag UNP C6Y4 B -9 HIS - expression tag UNP C6Y4 B -8 HIS - expression tag UNP C6Y4 B -7 HIS - expression tag UNP C6Y4	В	-14	MET	-	initiating methionine	UNP C6Y403
B -11 SER - expression tag UNP C6Y4 B -10 HIS - expression tag UNP C6Y4 B -9 HIS - expression tag UNP C6Y4 B -8 HIS - expression tag UNP C6Y4 B -7 HIS - expression tag UNP C6Y4	В	-13	GLY	-	expression tag	UNP C6Y403
B         -10         HIS         -         expression tag         UNP C6Y4           B         -9         HIS         -         expression tag         UNP C6Y4           B         -8         HIS         -         expression tag         UNP C6Y4           B         -7         HIS         -         expression tag         UNP C6Y4	В	-12	SER	-	expression tag	UNP C6Y403
B -9 HIS - expression tag UNP C6Y4 B -8 HIS - expression tag UNP C6Y4 B -7 HIS - expression tag UNP C6Y4	В	-11	SER	-	expression tag	UNP C6Y403
B -8 HIS - expression tag UNP C6Y4 B -7 HIS - expression tag UNP C6Y4	В	-10	HIS	-	expression tag	UNP C6Y403
B -7 HIS - expression tag UNP C6Y4	В	-9	HIS	-	expression tag	UNP C6Y403
T T T T T T T T T T T T T T T T T T T	В	-8	HIS	-	expression tag	UNP C6Y403
D C HIG HIND COV	В	-7	HIS	-	expression tag	UNP C6Y403
B -0 HIS - expression tag UNP C6Y4	В	-6	HIS	-	expression tag	UNP C6Y403

Continued on next page...



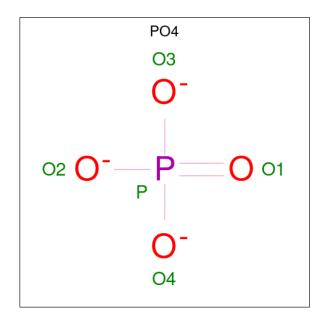
•	'ontinuod	trom	previous	maaa
•	Jordonaca	, 110116	DICULUUS	pauc

Chain	Residue	Modelled	Actual	Comment	Reference
В	-5	HIS	-	expression tag	UNP C6Y403
В	-4	SER	-	expression tag	UNP C6Y403
В	-3	GLN	-	expression tag	UNP C6Y403
В	-2	ASP	-	expression tag	UNP C6Y403
В	-1	PRO	-	expression tag	UNP C6Y403
В	0	ASN	-	expression tag	UNP C6Y403
В	1	SER	-	expression tag	UNP C6Y403

• Molecule 2 is CHLORIDE ION (three-letter code: CL) (formula: Cl).

Mol	Chain	Residues	Atoms	ZeroOcc	AltConf
2	A	1	Total Cl 1 1	0	0
2	В	1	Total Cl 1 1	0	0

• Molecule 3 is PHOSPHATE ION (three-letter code: PO4) (formula: O<sub>4</sub>P).



Mol	Chain	Residues	Atoms	ZeroOcc	AltConf
3	A	1	Total O P 5 4 1	0	0
3	В	1	Total O P 5 4 1	0	0

• Molecule 4 is water.



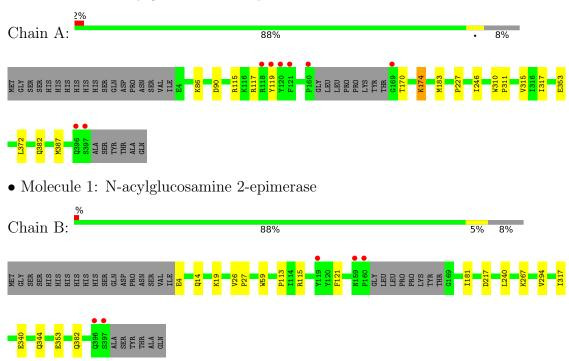
Mol	Chain	Residues	Atoms	ZeroOcc	AltConf
4	A	251	Total O 251 251	0	0
4	В	223	Total O 223 223	0	0



# 3 Residue-property plots (i)

These plots are drawn for all protein, RNA, DNA and oligosaccharide chains in the entry. The first graphic for a chain summarises the proportions of the various outlier classes displayed in the second graphic. The second graphic shows the sequence view annotated by issues in geometry and electron density. Residues are color-coded according to the number of geometric quality criteria for which they contain at least one outlier: green = 0, yellow = 1, orange = 2 and red = 3 or more. A red dot above a residue indicates a poor fit to the electron density (RSRZ > 2). Stretches of 2 or more consecutive residues without any outlier are shown as a green connector. Residues present in the sample, but not in the model, are shown in grey.

• Molecule 1: N-acylglucosamine 2-epimerase





# 4 Data and refinement statistics (i)

Property	Value	Source
Space group	P 1 21 1	Depositor
Cell constants	56.41Å 94.08Å 81.71Å	Donositor
a, b, c, $\alpha$ , $\beta$ , $\gamma$	90.00° 102.63° 90.00°	Depositor
Resolution (Å)	41.28 - 1.70	Depositor
Resolution (A)	47.51 - 1.50	EDS
% Data completeness	96.4 (41.28-1.70)	Depositor
(in resolution range)	73.7 (47.51-1.50)	EDS
$R_{merge}$	0.29	Depositor
$R_{sym}$	(Not available)	Depositor
$< I/\sigma(I) > 1$	-0.31 (at 1.50Å)	Xtriage
Refinement program	PHENIX 1.18-3855_9999	Depositor
D D.	0.158 , 0.183	Depositor
$R, R_{free}$	0.158 , 0.183	DCC
$R_{free}$ test set	1524  reflections  (1.32%)	wwPDB-VP
Wilson B-factor (Å <sup>2</sup> )	11.0	Xtriage
Anisotropy	0.199	Xtriage
Bulk solvent $k_{sol}(e/Å^3)$ , $B_{sol}(Å^2)$	0.40 , 40.1	EDS
L-test for twinning <sup>2</sup>	$ < L >=0.51, < L^2>=0.34$	Xtriage
Estimated twinning fraction	No twinning to report.	Xtriage
$F_o, F_c$ correlation	0.96	EDS
Total number of atoms	13445	wwPDB-VP
Average B, all atoms (Å <sup>2</sup> )	26.0	wwPDB-VP

Xtriage's analysis on translational NCS is as follows: The largest off-origin peak in the Patterson function is 6.22% of the height of the origin peak. No significant pseudotranslation is detected.

<sup>&</sup>lt;sup>2</sup>Theoretical values of <|L|>,  $<L^2>$  for acentric reflections are 0.5, 0.333 respectively for untwinned datasets, and 0.375, 0.2 for perfectly twinned datasets.



<sup>&</sup>lt;sup>1</sup>Intensities estimated from amplitudes.

# 5 Model quality (i)

### 5.1 Standard geometry (i)

Bond lengths and bond angles in the following residue types are not validated in this section: CL, PO4

The Z score for a bond length (or angle) is the number of standard deviations the observed value is removed from the expected value. A bond length (or angle) with |Z| > 5 is considered an outlier worth inspection. RMSZ is the root-mean-square of all Z scores of the bond lengths (or angles).

Mol	Chain	Bond	lengths	Bond angles		
IVIOI	Chain	RMSZ	# Z  > 5	RMSZ	# Z  > 5	
1	A	0.31	0/3445	0.50	0/4662	
1	В	0.29	0/3381	0.49	0/4579	
All	All	0.30	0/6826	0.49	0/9241	

There are no bond length outliers.

There are no bond angle outliers.

There are no chirality outliers.

There are no planarity outliers.

### 5.2 Too-close contacts (i)

In the following table, the Non-H and H(model) columns list the number of non-hydrogen atoms and hydrogen atoms in the chain respectively. The H(added) column lists the number of hydrogen atoms added and optimized by MolProbity. The Clashes column lists the number of clashes within the asymmetric unit, whereas Symm-Clashes lists symmetry-related clashes.

Mol	Chain	Non-H	H(model)	H(added)	Clashes	Symm-Clashes
1	A	3349	3202	3186	7	0
1	В	3285	3123	3111	10	0
2	A	1	0	0	0	0
2	В	1	0	0	0	0
3	A	5	0	0	0	0
3	В	5	0	0	0	0
4	A	251	0	0	0	0
4	В	223	0	0	0	0
All	All	7120	6325	6297	16	0

The all-atom clashscore is defined as the number of clashes found per 1000 atoms (including hydrogen atoms). The all-atom clashscore for this structure is 1.



All (16) close contacts within the same asymmetric unit are listed below, sorted by their clash magnitude.

Atom-1	Atom-2	Interatomic	Clash
		$\operatorname{distance}\left(\mathrm{\AA}\right)$	overlap (Å)
1:B:340:GLU:O	1:B:344:GLN:HG3	2.09	0.52
1:A:317:ILE:HD11	1:A:382:GLN:HA	1.92	0.50
1:A:170:THR:HG23	1:B:113:PRO:O	2.12	0.49
1:A:86:LYS:NZ	1:A:90:ASP:OD2	2.46	0.48
1:B:121:PHE:CE2	1:B:181:ILE:HG21	2.50	0.47
1:B:317:ILE:HD11	1:B:382:GLN:HA	1.97	0.46
1:A:174:LYS:HD3	1:A:227:PRO:HA	1.99	0.45
1:A:310:TRP:CG	1:A:311:PRO:HD3	2.52	0.43
1:B:240:LEU:HD11	1:B:294:VAL:HA	2.00	0.43
1:B:121:PHE:HE2	1:B:181:ILE:HG21	1.82	0.43
1:A:115:ARG:NH1	1:A:372[B]:LEU:HD11	2.35	0.42
1:B:59:TRP:CZ2	1:B:121:PHE:HB2	2.54	0.42
1:B:217:ASP:OD1	1:B:217:ASP:N	2.53	0.42
1:B:19:LYS:HE3	1:B:19:LYS:HB2	1.84	0.41
1:B:26:VAL:N	1:B:27:PRO:CD	2.84	0.41
1:A:246:ILE:HG21	1:A:315:VAL:HG22	2.03	0.40

There are no symmetry-related clashes.

## 5.3 Torsion angles (i)

#### 5.3.1 Protein backbone (i)

In the following table, the Percentiles column shows the percent Ramachandran outliers of the chain as a percentile score with respect to all X-ray entries followed by that with respect to entries of similar resolution.

The Analysed column shows the number of residues for which the backbone conformation was analysed, and the total number of residues.

Mol	Chain	Analysed	Favoured	Allowed	Outliers	Percentiles	
1	A	399/418 (96%)	388 (97%)	10 (2%)	1 (0%)	41	24
1	В	392/418 (94%)	382 (97%)	10 (3%)	0	100	100
All	All	791/836 (95%)	770 (97%)	20 (2%)	1 (0%)	51	33

All (1) Ramachandran outliers are listed below:



Mol	Chain	Res	Type
1	A	119	TYR

#### 5.3.2 Protein sidechains (i)

In the following table, the Percentiles column shows the percent sidechain outliers of the chain as a percentile score with respect to all X-ray entries followed by that with respect to entries of similar resolution.

The Analysed column shows the number of residues for which the sidechain conformation was analysed, and the total number of residues.

Mol	Chain	Analysed	Rotameric	Outliers	Percentiles	
1	A	346/357 (97%)	341 (99%)	5 (1%)	67 53	
1	В	339/357~(95%)	333 (98%)	6 (2%)	59 43	
All	All	$685/714 \ (96\%)$	674 (98%)	11 (2%)	65 48	

All (11) residues with a non-rotameric sidechain are listed below:

Mol	Chain	Res	Type
1	A	117	ARG
1	A	174	LYS
1	A	183	MET
1	A	353	GLU
1	A	387	MET
1	В	4	GLU
1	В	14	GLN
1	В	115[A]	ARG
1	В	115[B]	ARG
1	В	267	LYS
1	В	353	GLU

Sometimes sidechains can be flipped to improve hydrogen bonding and reduce clashes. All (3) such sidechains are listed below:

Mol	Chain	$\operatorname{Res}$	Type
1	A	77	GLN
1	A	145	GLN
1	A	159	ASN

### 5.3.3 RNA (i)

There are no RNA molecules in this entry.



### 5.4 Non-standard residues in protein, DNA, RNA chains (i)

There are no non-standard protein/DNA/RNA residues in this entry.

### 5.5 Carbohydrates (i)

There are no monosaccharides in this entry.

### 5.6 Ligand geometry (i)

Of 4 ligands modelled in this entry, 2 are monoatomic - leaving 2 for Mogul analysis.

In the following table, the Counts columns list the number of bonds (or angles) for which Mogul statistics could be retrieved, the number of bonds (or angles) that are observed in the model and the number of bonds (or angles) that are defined in the Chemical Component Dictionary. The Link column lists molecule types, if any, to which the group is linked. The Z score for a bond length (or angle) is the number of standard deviations the observed value is removed from the expected value. A bond length (or angle) with |Z| > 2 is considered an outlier worth inspection. RMSZ is the root-mean-square of all Z scores of the bond lengths (or angles).

Mol Type Chain		Res Link	T inle	Bond lengths			Bond angles			
Mol   Type   Chai	Chain	Res	Link	Counts	RMSZ	# Z  > 2	Counts	RMSZ	# Z  > 2	
3	PO4	В	502	-	4,4,4	0.91	0	6,6,6	0.50	0
3	PO4	A	502	-	4,4,4	0.91	0	6,6,6	0.49	0

There are no bond length outliers.

There are no bond angle outliers.

There are no chirality outliers.

There are no torsion outliers.

There are no ring outliers.

No monomer is involved in short contacts.

### 5.7 Other polymers (i)

There are no such residues in this entry.

### 5.8 Polymer linkage issues (i)

There are no chain breaks in this entry.



# 6 Fit of model and data (i)

### 6.1 Protein, DNA and RNA chains (i)

In the following table, the column labelled '#RSRZ>2' contains the number (and percentage) of RSRZ outliers, followed by percent RSRZ outliers for the chain as percentile scores relative to all X-ray entries and entries of similar resolution. The OWAB column contains the minimum, median,  $95^{th}$  percentile and maximum values of the occupancy-weighted average B-factor per residue. The column labelled 'Q< 0.9' lists the number of (and percentage) of residues with an average occupancy less than 0.9.

Mol	Chain	Analysed	<RSRZ $>$	$\# \mathrm{RSRZ}{>}2$	$OWAB(Å^2)$	Q<0.9
1	A	386/418 (92%)	-0.47	8 (2%) 63 67	11, 18, 39, 99	0
1	В	386/418 (92%)	-0.42	5 (1%) 77 81	13, 23, 46, 94	0
All	All	772/836 (92%)	-0.44	13 (1%) 70 74	11, 20, 45, 99	0

All (13) RSRZ outliers are listed below:

Mol	Chain	Res	Type	RSRZ
1	A	160	PRO	5.0
1	В	119	TYR	4.8
1	A	118	ARG	4.7
1	В	159	ASN	4.7
1	В	397	SER	4.7
1	A	119	TYR	4.2
1	A	396	GLN	3.8
1	A	120	TYR	3.7
1	В	160	PRO	3.6
1	В	396	GLN	3.5
1	A	397	SER	2.9
1	A	121	PHE	2.8
1	A	169	GLY	2.2

### 6.2 Non-standard residues in protein, DNA, RNA chains (i)

There are no non-standard protein/DNA/RNA residues in this entry.

### 6.3 Carbohydrates (i)

There are no monosaccharides in this entry.



### 6.4 Ligands (i)

In the following table, the Atoms column lists the number of modelled atoms in the group and the number defined in the chemical component dictionary. The B-factors column lists the minimum, median,  $95^{th}$  percentile and maximum values of B factors of atoms in the group. The column labelled 'Q< 0.9' lists the number of atoms with occupancy less than 0.9.

Mol	Type	Chain	Res	Atoms	RSCC	RSR	$\mathbf{B} ext{-}\mathbf{factors}(\mathbf{\mathring{A}}^2)$	Q < 0.9
3	PO4	В	502	5/5	0.94	0.14	23,29,36,38	5
3	PO4	A	502	5/5	0.96	0.10	30,35,48,49	0
2	CL	A	501	1/1	1.00	0.06	12,12,12,12	0
2	CL	В	501	1/1	1.00	0.08	17,17,17,17	0

### 6.5 Other polymers (i)

There are no such residues in this entry.

